

Shire of PLANTAGENET



CONTENTS

		PAGE
1.	CONTENTS	(i)-(ii)
	INTRODUCTION	(iii-iv)
	KEY BUDGET FEATURES	(v-vii)
		,
2.	STATUTORY BUDGET	
	Financial Statements	i
	Statement of Comprehensive Income by Nature or Type	1 2
	Basis of Preparation Statement of Comprehensive Income by Program	2 3-4
	Statement of Comprehensive income by Program Statement of Cash Flows	5-4 5
	Rate Setting Statement by Program	6
	Notes to and Forming Part of the Budget	
	Note 1 - Rates and Service Charges	7-8
	Note 2 - Net Current Assets	9-10
	Note 3 - Reconciliation of Cash	11
	Note 4 - Fixed Assets	12-13
	Note 5 - Asset Depreciation	14
	Note 6 - Borrowings	15-16
	Note 7 - Cash Backed Reserves	17
	Note 8 - Fees and Charges	18
	Note 9 - Grant Revenue	18
	Note 10 - Other Information Note 11 - Major Land Transactions	19 20
	Note 11 - Interests in Joint Arrangements	20
	Note 11 - Interests in John Arrangements Note 12 - Trading Undertakings	20
	Note 12 Trust Funds	21
	Note 14 - Significant Accounting Policies – Other	22
	Note 15 - Change in Accounting Policies	23
•	DETAILED CARITAL DROCDAMC	
3.	DETAILED CAPITAL PROGRAMS	
	Capital Revenue and Expenditure by Program Program 4 - Governance	24
	Program 5 - Law, Order & Public Safety	25
	Program 7 - Health	26
	Program 8 - Education & Welfare	26
	Program 10 - Community Amenities	27
	Program 11 - Recreation & Culture	28-30
	Program 12 – Transport	31-34
	Program 13 - Economic Services	35-36
	Program 14 - Other Property & Services	37
4.	SUPPLEMENTARY INFORMATION	
	Note 16 - Elected Members' Allowances	38
	Note 17 - Plant Replacement Program	39
	Note 18 - Road Construction & Maintenance Program	40
	Note 19 - Financial Assistance Grants Note 20 - Other Grants and Exemptions	41 42
	NOTE 20 - CITIET CITATUS AND EXEMPTIONS	47





CONTENTS

		PAGE
5.	DETAILED OPERATING PROGRAMS	
	Operating Revenue and Expenditure by Program	
	Program 3 - General Purpose Funding	43
	Program 4 - Governance	44-45
	Program 5 - Law, Order & Public Safety	46-47
	Program 7 - Health	48
	Program 8 - Education & Welfare	49-50
	Program 10 - Community Amenities	51-53
	Program 11 - Recreation & Culture	53-58
	Program 12 – Transport	59
	Program 13 - Economic Services	60-63
	Program 14 - Other Property & Services	64-65
6.	FEES AND CHARGES	
	Schedule of Fees and Charges	66-88









Introduction



This is the 2019/2020 annual budget for the Shire of Plantagenet. The budget totals \$23.2 million representing operating expenditure of \$17.9 million and capital expenditure of \$5.3 million.

Income

In line with the Shire's Budget Preparation Policy, the Council has reviewed all fees and charges levied for services with the aim of increasing the overall level of fees and charges by the Local Government Cost Index averaged over a rolling three year period.

The level of rate increase is reviewed annually with the following factors being considered:

- Funds required to establish and maintain assets and services at levels sought by the community in line with the Strategic Community Plan and Corporate Business Plan:
- Levels of relevant cost indices;
- Prevailing economic conditions;
- Comparison with other local governments in the region.

At this stage, the following is proposed:

- No increase in overall rate revenue.
- Rubbish collection charge to increase from \$205.00 to \$330.00 for domestic collections and \$440.00 for non-domestic collections.
- Waste Rate to increase from \$50.00 to \$56.00.
- Minimum rate to remain at \$900.00.

The increase in waste collection charges represents an increase of approximately 3.25% in rates. This 'effective increase' will be applied across rural and residential properties as normal. An explanation of the rationale for increasing refuse collection and disposal fees is outlined below.

Refuse Collection Fees

The current prices for the refuse and recycling collection service provided by Cleanaway are as follows:

Collection Service	Price per lift (ex GST)	Price per customer, per annum (ex GST)
General household waste collection (120L, weekly)	\$1.26	\$65.57
Household recycling collection (240L, fortnightly)	\$2.91	\$75.74
Non-domestic collection	\$1.26	\$65.57

Therefore the direct costs to the Council relating to the contracted refuse collection service are as follows:

Property Type	Price per customer, per annum (ex GST)	
Domestic	\$141.31	
Non-domestic	\$65.57	

In considering a fee to on-charge to the ratepayers for this service, not only are there these direct costs, but the ongoing costs associated with the cost of creating airspace which will eventually hold waste material.



This cost is approximately \$30-\$35 per m³. Domestic customers may create up to 6.24 m³ of waste per annum (52 weeks x 120L) at the refuse site. The same amount is taken to the Albany Material Recycling Facility. Non-domestic customers may create up to 12.48 m³ of waste per annum (52 weeks x 240L) at the refuse site.

The approximate indirect cost is therefore calculated as follows (based on \$30.00 per m³):

Property Type	Indirect cost per customer, per annum (ex GST)		
Domestic	\$187.20		
Non-domestic	\$374.40		

The total of the direct and indirect costs are therefore:

Property Type	Total cost per customer, per annum (ex GST)		
Domestic	\$328.51		
Non-domestic	\$439.97		

These amounts are significantly higher than the current fee, which is now set at \$205.00 per annum for both domestic and non-domestic services. It is proposed that fees for the domestic and non-domestic services be increased (to \$330.00 for domestic and \$440.00 for non-domestic) to take account of these factors.

It is considered that this will result in a fairer (user pays) system, but also maintain revenue at a level in line with a normal rate increase. That is, the treatment of waste is being viewed as a discrete cost centre with revenues and expenditures being allocated so as to present, as far as possible, a balanced financial outcome.

Refuse Disposal Fees

Last year, a comparison of tipping fees was carried out with other regional local governments. The Shire of Plantagenet's fees were approximately one third of the price of some others, resulting in refuse being brought into Shire waste disposal sites from outside the district to take advantage of reduced fees.

In order to make it less desirable for contractors from other local governments to dump within the Shire's waste sites, the charges for trucks and bulk bins were increased. It was noted that this may need to be done over a number of years.

It can be argued that the weight of the refuse is not as important as the volume. Refuse disposal fees, where appropriate, are therefore based on the cost of creating airspace rather than mass.

The refuse disposal fees are calculated by using a token value. One token is equivalent to a 240L MGB. Using an approximate cost of \$33 per m3, the value of one token would be $$7.92 (240L \times $33 /1,000)$. This compares to \$3.94 per token in 2018/2019, which means that the refuse fees would roughly double in most cases.

Where possible, the fee schedule has been simplified so that vehicles bigger than vans, utilities and trailers are charged on a per m³ (or part thereof) basis. This is considered to be fairer than the current system, which relies on an assessment of average weights for different types of vehicles and bin sizes.



An analysis was done which compares Plantagenet to some of its neighbours for their 2018/2019 budgets. While they are not entirely comparable, the analysis shows that Plantagenet Shire has the greatest deficit when looking at refuse collection and disposal combined.

Standpipe Fees

In regard to standpipe charges, the Water Corporation has advised that pricing for Local Government Authority (LGA) owned fixed standpipes in country regions is changing. These changes will apply to the whole state. The Shire's potable water standpipes will become 'Commercial Standpipes' at the increased rate of \$8.353 per kl. An analysis of the impact of these changes means that the Council will increase potable water from \$3.80 per kl to \$9.00 per kl. The charge for non-potable water should increase from \$3.80 per kl to \$4.00 per kl.

Expenditure

The budget deliberations this year have once again been a balance between the cost of providing new facilities, maintaining operating service levels and allocating sufficient moneys to the Council's reserve funds.

Major items include an extension to the Plantagenet Medical Centre, the continued refurbishment of Frost Park Pavilion, development of an archive repository at the museum complex (subject to external funding) playgrounds at Kendenup Hall and Bonnyup Park, expansion of the Rec.Centre gym into one of the existing squash courts and the infrastructure to transfer water from a dam on Lot 81 McDonald Avenue to Sounness Park tanks via Frost Park to secure water supply to recreational facilities.

The work proposed for the Frost Park Pavilion includes refurbishment of the kitchen, which needs updating as there are parts that do not conform with Health Regulations.

Several improvements are proposed for the Mount Barker Regional Saleyards, namely further treatment of rust damage to roof members and braces for walkways and bays, pneumatic ram replacement, an undercover area for eating lunch, irrigation around the Saleyards building and an extension of the western yards. The cost of these improvements are sourced from the Saleyards Reserve Fund and do not require ratepayer funds.

Proposed plant purchases include the replacement of the CAT 226B2AC skid steer loader, Isuzu FVR 1000 medium truck and Isuzu NPR 250/300 Crew Cab. Minor plant purchases include a hiab mounted crane and purpose built post hole digger.



KEY FEATURES

Preventive Services		
	Plantagenet Medical Centre Facilities Upgrade	\$400,000
Wa	aste Disposal Sites	
>	O'Neill Road Landfill Site - Recycled Oil Receptacle and Shed Cover	\$ 15,000
>	Kamballup Transfer Station - Infrastructure	\$ 16,250
На	Ils and Buildings	
>	Kendenup Hall - Upgrade Playground and Reticulation	\$ 25,000
>	Narrikup Hall - Repaint Exterior	\$ 14,000
C.	vimming Pool	
> Sw	Replace Swimming Pool Blanket Covers	\$ 18,000
	Replace Swiffining Fool Blanket Govers	ψ 10,000
Re	c Centre	
>	Gym Expansion into Squash Court	\$ 25,000
Pa	rks and Reserves	
>	Frost Park - Pavilion Upgrade	\$ 26,000
>	Water Transfer - Lot 81 Dam to Sounness Park (via Frost Park)	\$ 80,000
>	Bonnyup Park - New Playground	\$ 25,000
>	Mount Barker Toilets - Upgrade	\$ 14,000
Re	creation and Culture	
>	Museum Complex - Archive Repository	\$135,000
>	Community Resource Centre - Replace Box Gutters & Walkway	\$ 45,000
Sa	leyards (Funded by Saleyards Reserve)	
>	Painting of Galvanised Elements - Roof and Walkways	\$ 23,000
>	Modify Outloading Ramp Bugle	\$ 17,000
>	Aeration Ponds - Waste Water Treatment System Modifications	\$ 50,000
>	2nd hand skidsteer loader	\$ 40,000
>	Dam Extension	\$ 5,000
>	Undercover area - Generator and Lunch Space	\$ 20,000
>	Pneumatic Ram Replacement	\$ 7,000
>	Extend Yards and New Gates	\$ 14,000
>	Reticulation - Lawn area	\$ 6,000



2019/2020 Budget – Key Features

ROAD PROGRAM TOTALLING \$3.3 MILLION, INCLUDING:

Roads to	Recovery	(Fully	Federal	funded)
----------	----------	--------	----------------	---------

	Mount Barker Road - SLK 4.05 to 5.93	\$273,270
>	Mount Barker Road - SLK 0.745 - 4.05	\$106,193
>	Hannan Way - SLK 0.74 - 1.27	\$ 96,900
\triangleright	Pile Road - Total length	\$ 85,000

Regional Road Group (2/3 State & 1/3 Shire)

\triangleright	Spencer Road - SLK 0.00 to 5.24	\$252,240
------------------	---------------------------------	-----------

Commodity Routes Funded (This year is fully State funded)


	Woogenellup Road - SLK 0.00 - 5.89	\$228,700
>	Chillinup Road - SLK 0 - 7.87	\$452,870
>	Mallawillup Road - SLK 0.00 to 16.08 and SLK 16.09 to 27.54	\$403,315

Council Funded


>	Drainage Construction	\$	40,000
\triangleright	Footpath and Bike Path Construction	\$	50,000
>	Roadworks - Minor Renewal	\$2	200,000
>	Road Replenishment Sealing	\$	45,000
>	Reseal Rural and Townsite Roads	\$1	50,000
>	O'Neill Road - SLK 1.55 to 1.72	\$	65,000
>	Sounness Park - Internal roads	\$	59,290
>	Harvey Road - SLK 0.00 to 0.46	\$	25,000
>	Hassell Ave - SLK 0.0 to 0.576	\$	48,250
\triangleright	Wilson Road - SLK 0 - 2.35 (west of Craddock Road)	\$3	28,855
\triangleright	Hassell Ave Footpaths - Beverley Road to De Garis Road (325m)	\$	31,000
	Narpund Road / Hassell St drainage project	\$2	68,625
\triangleright	Langton Road - Reseal - SLK 0.217 - 1.28	\$	58,500
>	Langton Road - Islands and Planters - SLK 0.00 - 0.22	\$	16,000
	St Werburghs Road - SLK 0.29 to 4.31	\$	75,000







Statutory Budget



STATUTORY BUDGET

STATEMENT OF COMPREHENSIVE INCOME FOR THE YEAR ENDED 30TH JUNE 2020

BY NATURE OR TYPE

	NOTE	2019/20 Budget	2018/19 Actual	2018/19 Budget
•	NOTE	\$	\$	\$
Revenue		Ψ	Ψ	Ψ
Rates	1(a)	6,849,066	6,842,667	6,849,069
Operating grants, subsidies and	. (α)	, ,	, ,	, ,
contributions	9	1,344,506	2,158,185	1,256,244
Fees and charges	8	2,405,510	2,044,430	1,987,283
Interest earnings	10(a)	154,000	158,993	137,000
Other revenue	10(b)	2,533,397	2,177,746	2,398,330
	10(0)	13,286,479	13,382,021	12,627,926
Expenses		-,, -	-,,-	,- ,
Employee costs		(4,953,707)	(4,832,884)	(5,278,644)
Materials and contracts		(5,444,241)	(2,745,469)	(3,320,108)
Utility charges		(360,992)	(355,657)	(320,813)
Depreciation on non-current assets	5	(5,924,701)	(6,060,196)	(6,116,934)
Interest expenses	10(c)	(108,568)	(123,464)	(124,482)
Insurance expenses		(258,965)	(255,138)	(285,095)
Other expenditure		(406,590)	(400,582)	(400,758)
		(17,457,764)	(14,773,390)	(15,846,834)
Subtotal		(4,171,285)	(1,391,369)	(3,218,908)
Non-operating grants, subsidies and		1 000 000	4.454.500	1 711 100
contributions	9	1,933,620	1,154,529	1,711,189
Profit on asset disposals	4(b)	27,308	5,407	31,294
Loss on asset disposals	4(b)	(40,532)	(36,417)	(130,996)
		1,920,396	1,123,519	1,611,487
Net result		(2,250,889)	(267,850)	(1,607,421)
Net result		(2,230,009)	(207,030)	(1,007,421)
Other comprehensive income				
Changes on revaluation of non-current assets		0	0	0
Total other comprehensive income		0	0	0
Total comprehensive income		(2,250,889)	(267,850)	(1,607,421)

This statement is to be read in conjunction with the accompanying notes.

FOR THE YEAR ENDED 30TH JUNE 2020

BASIS OF PREPARATION

The budget has been prepared in accordance with Australian Accounting Standards (as they apply to local governments and not-for-profit entities) and interpretations of the Australian Accounting Standards Board, and the Local Government Act 1995 and accompanying regulations. The Local Government (Financial Management) Regulations 1996 take precedence over Australian Accounting Standards. Regulation 16 prohibits a local government from recognising as assets Crown land that is a public thoroughfare, such as land under roads, and land not owned by but under the control or management of the local government, unless it is a golf course, showground, racecourse or recreational facility of State or regional significance. Consequently, some assets, including land under roads acquired on or after 1 July 2008, have not been recognised in this budget. This is not in accordance with the requirements of AASB 1051 Land Under Roads paragraph 15 and AASB 116 Property, Plant and Equipment paragraph 7.

Accounting policies which have been adopted in the preparation of this budget have been consistently applied unless stated otherwise. Except for cash flow and rate setting information, the budget has been prepared on the accrual basis and is based on historical costs, modified, where applicable, by the measurement at fair value of selected non-current assets, financial assets and liabilities.

THE LOCAL GOVERNMENT REPORTING ENTITY

All funds through which the Shire of Plantagenet controls resources to carry on its functions have been included in the financial statements forming part of this budget.

In the process of reporting on the local government as a single unit, all transactions and balances between those Funds (for example, loans and transfers between Funds) have been eliminated.

All monies held in the Trust Fund are excluded from the financial statements. A separate statement of those monies appears at Note 13 to the budget.

2018/19 ACTUAL BALANCES

Balances shown in this budget as 2018/19 Actual are estimates as forecast at the time of budget preparation and are subject to final adjustments.

CHANGE IN ACCOUNTING POLICIES

On the 1 July 2019 the following new accounting policies are to be adopted and have impacted on the preparation of the budget:

AASB 15 - Revenue from Contracts with Customers;

AASB 16 - Leases; and

AASB 1058 - Income of Not-for-Profit Entities.

Explanation of the changes arising from these standards is provided at Note 15.

KEY TERMS AND DEFINITIONS - NATURE OR TYPE

REVENUES

RATES

All rates levied under the Local Government Act 1995. Includes general, differential, specified area rates, minimum rates, interim rates, back rates, ex-gratia rates, less discounts offered. Exclude administration fees, interest on instalments, interest on arrears, service charges and sewerage rates.

SERVICE CHARGES

Service charges imposed under Division 6 of Part 6 of the Local Government Act 1995. Regulation 54 of the Local Government (Financial Management) Regulations 1996 identifies these as television and radio broadcasting, underground electricity and neighbourhood surveillance services.

Excludes rubbish removal charges. Interest and other items of a similar nature received from bank and investment accounts, interest on rate instalments, interest on rate arrears and interest on debtors.

PROFIT ON ASSET DISPOSAL

Profit on the disposal of assets including gains on the disposal of long term investments. Losses are disclosed under the expenditure classifications.

REVENUES (CONTINUED)

OPERATING GRANTS, SUBSIDIES AND CONTRIBUTIONS

Refer to all amounts received as grants, subsidies and contributions that are not non-operating grants.

NON-OPERATING GRANTS, SUBSIDIES AND CONTRIBUTIONS

Amounts received specifically for the acquisition, construction of new or the upgrading of non-current assets paid to a local government, irrespective of whether these amounts are received as capital grants, subsidies, contributions or donations.

FEES AND CHARGES

Revenue (other than service charges) from the use of facilities and charges made for local government services, sewerage rates, rentals, hire charges, fee for service, photocopying charges, licences, sale of goods or information, fines, penalties and administration fees. Local governments may wish to disclose more detail such as rubbish collection fees, rental of property, fines and penalties, other fees and charges.

INTEREST EARNINGS

Interest and other items of a similar nature received from bank and investment accounts, interest on rate instalments, interest on rate arrears and interest on debtors.

OTHER REVENUE / INCOME

Other revenue, which can not be classified under the above headings, includes dividends, discounts, and rebates. Reimbursements and recoveries should be separated by note to ensure the correct calculation of ratios.

EXPENSES

EMPLOYEE COSTS

All costs associated with the employment of person such as salaries, wages, allowances, benefits such as vehicle and housing, superannuation, employment expenses, removal expenses, relocation expenses, worker's compensation insurance, training costs, conferences safety expenses, medical examinations, fringe benefit tax, etc.

MATERIALS AND CONTRACTS

All expenditures on materials, supplies and contracts not classified under other headings. These include supply of goods and materials, legal expenses, consultancy, maintenance agreements, communication expenses, advertising expenses, membership, periodicals, publications, hire expenses, rental, leases, postage and freight etc. Local governments may wish to disclose more detail such as contract services, consultancy, information technology, rental or lease expenditures.

UTILITIES (GAS, ELECTRICITY, WATER, ETC.)

Expenditures made to the respective agencies for the provision of power, gas or water. Exclude expenditures incurred for the reinstatement of roadwork on behalf of these agencies.

INSURANCE

All insurance other than worker's compensation and health benefit insurance included as a cost of employment.

LOSS ON ASSET DISPOSAL

Loss on the disposal of fixed assets includes loss on disposal of long term investments.

DEPRECIATION ON NON-CURRENT ASSETS

Depreciation expense raised on all classes of assets.

INTEREST EXPENSES

Interest and other costs of finance paid, including costs of finance for loan debentures, overdraft accommodation and refinancing expenses.

OTHER EXPENDITURE

Statutory fees, taxes, provision for bad debts, member's fees or State taxes. Donations and subsidies made to community groups.

		2010/20	0010/10	2018/19
	NOTE	2019/20 Budget	2018/19 Actual	
Revenue	1, 8, 9, 10(a),(b)	Budget		Budget
Governance	1, 0, 9, 10(a),(b)	\$ 64,300	\$ 67,834	\$ 55,300
General purpose funding		8,132,676	8,970,637	8,056,312
Law, order, public safety		249,660	230,802	213,918
Health		93,376	73,425	83,950
Education and welfare		44,779	48,032	49,376
Community amenities		1,048,776	723,299	712,470
Recreation and culture		221,476	264,789	240,005
Transport		2,253,165	1,895,950	2,121,170
Economic services		1,111,710	975,857	1,033,665
Other property and services		66,560	131,396	61,760
		13,286,478	13,382,021	12,627,926
Expenses excluding finance costs	5,10(c)(d)(d)(d)			
Governance		(797,990)	(810,600)	(767,428)
General purpose funding		(366,806)	(369,816)	(397,976)
Law, order, public safety		(950,703)	(901,395)	(963,561)
Health		(281,921)	(270,497)	(298,289)
Education and welfare		(90,685)	(133,412)	(127,198)
Community amenities		(1,456,466)	(1,361,181)	(1,537,792)
Recreation and culture		(3,059,660)	(2,840,115)	(2,966,286)
Transport		(8,031,952)	(5,862,586)	(6,737,248)
Economic services		(2,248,492)	(1,985,005)	(1,952,128)
Other property and services		(64,520)	(122,160)	25,555
		(17,349,195)	(14,656,767)	(15,722,351)
Finance costs	6, 10(d)			
Governance		(75,547)	(83,591)	(84,777)
Education and welfare		(20,746)	(24,150)	(25,343)
Recreation and culture		(7,524)	(8,882)	(8,978)
Economic services		(4,751)	0	(5,385)
		(108,568)	(116,623)	(124,483)
Subtotal		(4,171,285)	(1,391,369)	(3,218,908)
		1 000 000	1 154 500	1 711 100
Non-operating grants, subsidies and contributions	9	1,933,620	1,154,529	1,711,189
Profit on disposal of assets	4(b)	27,308	5,407	31,294
(Loss) on disposal of assets	4(b)	(40,532)	(36,417)	(130,996)
		1,920,396	1,123,519	1,611,487
Not vegula		(0.050.000)	(067.050)	(1 607 401)
Net result		(2,250,889)	(267,850)	(1,607,421)
Other comprehensive income				
Changes on revaluation of non-current assets		0	0	0
Total other comprehensive income		0	0	0
rotal other comprehensive income		0	U	J
Total comprehensive income		(2,250,889)	(267,850)	(1,607,421)
Total Comprehensive modific	:	(=,=50,000)	(=0.,000)	(1,007,121)

This statement is to be read in conjunction with the accompanying notes.

FOR THE YEAR ENDED 30TH JUNE 2020

KEY TERMS AND DEFINITIONS - REPORTING PROGRAMS

In order to discharge its responsibilities to the community, the Council has developed a set of operational and financial objectives. and financial objectives. These objectives have been established both on an overall basis, reflected by the Shire's Community Vision, and for each of its broad activities/programs.

PROGRAM	OBJECTIVE	ACTIVITIES
GOVERNANCE	To provide a decision making process for the efficient allocation of scarce	Administration and operation of facilities and services to members of the Council; Other costs that relate to the tasks of assisting elected members and ratepayers on matters which do not concern specific Council services.
GENERAL PURPOSE FUNDING	To collect revenue to allow for the provision of services.	Rates, general purpose government grants and investments.
LAW, ORDER, PUBLIC SAFETY	To provide services to help ensure a safer community.	Fire prevention, emergency services, animal control and administration of local laws.
EDUCATION AND WELFARE	To provide services to disadvantaged persons, the elderly, children and youth.	Maintenance of Child Care Centre, assistance to playgroup, Plantagenet Village Homes and other voluntary services.
COMMUNITY AMENITIES	Provide services required by the community.	Rubbish collection services, cemeteries, public toilets, operation of refuse sites and administration of the Town Planning Scheme.
RECREATION AND CULTURE	To establish and manage infrastructure and resources to assist the social well being of the community.	Operation of community halls and pavilions, ovals, public swimming pool, libraries, art, recreation centre and various reserves. Provision of Mitchell House (Arts Centre).
TRANSPORT	To provide effective and efficient transport infrastructure and services to the	Construction and maintenance of streets, roads and bridges and lighting of streets.
ECONOMIC SERVICES	To promote the Shire and improve its economic wellbeing.	The development of tourism and area promotion. Regulation of building control. Provision of standpipes.
OTHER PROPERTY AND SERVICES	To monitor and control the Council's overheads operating account	Private works, public works and plant overhead allocations.

	NOTE	2019/20 Budget	2018/19 Actual	2018/19 Budget
CACH ELOWIC EDOM OPERATING ACTIVITIES		\$	\$	\$
CASH FLOWS FROM OPERATING ACTIVITIES Page into				
Receipts Rates		6,884,714	6,826,330	6,849,068
Operating grants, subsidies and		0,004,714	0,020,000	0,049,000
contributions		1,548,689	2,049,354	1,256,244
Fees and charges		2,405,510	2,044,430	1,987,283
Interest earnings		154,000	158,993	137,000
Goods and services tax		886,948	648,869	595,284
Other revenue		2,533,397	2,177,746	2,398,330
Payments		14,413,258	13,905,722	13,223,209
Employee costs		(4,925,514)	(5,003,607)	(5,278,644)
Materials and contracts		(4,840,723)	(3,380,303)	(3,320,108)
Utility charges		(360,992)	(355,657)	(320,813)
		(109,803)	(124,857)	(285,095)
Interest expenses		(258,965)	(255,138)	(124,482)
Insurance expenses Goods and services tax		(856,731)	(598,260)	(595,284)
Other expenditure		(406,590)	(400,582)	(400,758)
Other experialture		(11,759,318)	(10,118,404)	(10,325,185)
Not each provided by (used in)		(11,759,516)	(10,116,404)	(10,323,163)
Net cash provided by (used in) operating activities	3	2,653,940	3,787,318	2,898,024
operating activities	3	2,033,940	3,767,316	2,030,024
CASH FLOWS FROM INVESTING ACTIVITIES				
Payments for purchase of				
property, plant & equipment	4(a)	(1,504,709)	(1,060,670)	(2,203,273)
Payments for construction of				
infrastructure	4(a)	(3,849,680)	(3,160,879)	(3,053,447)
Non-operating grants,				
subsidies and contributions				
used for the development of assets	9	1,933,620	1,154,529	1,711,189
Proceeds from sale of				
plant & equipment	4(b)	132,000	198,682	352,409
Net cash provided by (used in)				
investing activities		(3,288,769)	(2,868,338)	(3,193,122)
CASH FLOWS FROM FINANCING ACTIVITIES				
Repayment of borrowings	6(b)	(356,812)	(840,898)	(846,898)
Proceeds from self supporting loans	6(b)	128,374	123,778	123,777
Net cash provided by (used in)	O(D)	120,374	123,770	120,777
financing activities		(228,438)	(717,120)	(723,122)
mancing activities		(220,430)	(111,120)	(123,122)
Net increase (decrease) in cash held		(863,267)	201,860	(1,018,218)
Cash at beginning of year		3,422,564	3,243,563	3,252,137
Cash and cash equivalents		,,,,	, -,	, - ,
at the end of the year	3	2,559,297	3,445,423	2,233,920
•		•	· ,	· ·

This statement is to be read in conjunction with the accompanying notes.

	NOTE	2019/20 Budget	2018/19 Actual	2018/19 Budget
		\$	\$	\$
OPERATING ACTIVITIES				
Net current assets at start of financial year - surplus/(deficit)	2 (b)(i)	1,789,953	866,962	1,179,764
		1,789,953	866,962	1,179,764
Revenue from operating activities (excluding rates)		04.000	07.004	55.000
Governance		64,300	67,834	55,300
General purpose funding		1,283,610	2,127,970	1,207,243
Law, order, public safety		249,660	230,802	213,918
Health		93,376	73,425	83,950
Education and welfare		44,779	48,032	49,376
Community amenities		1,048,776	723,299	712,470
Recreation and culture		221,476	264,789	240,005
Transport		2,253,165	1,895,950	2,121,170
Economic services		1,111,710	976,758	1,042,960
Other property and services		93,868	135,902	83,759
		6,464,720	6,544,761	5,810,151
Expenditure from operating activities		(007.004)	(004.404)	(050,000)
Governance		(887,981)	(894,191)	(856,022)
General purpose funding		(366,806)	(369,816)	(397,976)
Law, order, public safety		(950,703)	(904,490)	(965,941)
Health		(281,921)	(270,497)	(298,289)
Education and welfare		(111,431)	(157,562)	(152,541)
Community amenities		(1,456,466)	(1,361,917)	(1,537,792)
Recreation and culture		(3,067,184)	(2,848,997)	(2,975,264)
Transport		(8,031,954)	(5,862,587)	(6,737,251)
Economic services		(2,253,243)	(1,985,005)	(1,957,513)
Other property and services		(90,608)	(146,715)	(99,244)
		(17,498,297)	(14,801,777)	(15,977,833)
Non-cash amounts excluded from operating activities	2 (b)(ii)	5,937,925	6,091,206	6,270,710
Amount attributable to operating activities	, , , ,	(3,305,699)	(1,298,848)	(2,717,208)
INVESTING ACTIVITIES				
Non-operating grants, subsidies and contributions	9	1,933,620	1,154,529	1,711,189
Purchase property, plant and equipment	4(a)	(1,504,709)	(1,060,670)	(2,026,887)
Purchase and construction of infrastructure	4(a)	(3,849,680)	(3,160,879)	(3,588,525)
Proceeds from disposal of assets	4(b)	132,000	198,682	352,409
Amount attributable to investing activities		(3,288,769)	(2,868,338)	(3,551,814)
FINANCING ACTIVITIES				
Repayment of borrowings	6(b)	(356,812)	(840,898)	(846,898)
Proceeds from self supporting loans	6(b)	128,374	123,778	123,777
Transfers from Trust Funds	13	45,000	0	0
Transfers to cash backed reserves (restricted assets)	7(a)	(1,254,580)	(1,281,999)	(1,175,380)
Transfers from cash backed reserves (restricted assets)	7(a)	1,183,419	1,130,731	1,318,455
Amount attributable to financing activities	()	(254,599)	(868,388)	(580,047)
Dudasted deficiency before your and and		(0.040.000)	/F 00F 574	(0.040.000)
Budgeted deficiency before general rates	_	(6,849,066)	(5,035,574)	(6,849,069)
Estimated amount to be raised from general rates	1 0 (h)(i)	6,849,066	6,825,527	6,849,069
Net current assets at end of financial year - surplus/(deficit)	2 (b)(i)	0	1,789,953	0

This statement is to be read in conjunction with the accompanying notes.

1. RATES AND SERVICE CHARGES

(a) Rating Information

				2019/20	2019/20	2019/20	2019/20	2018/19	2018/19
		Number		Budgeted	Budgeted	Budgeted	Budgeted	Actual	Budget
		of	Rateable	rate	interim	back	total	total	total
RATE TYPE	Rate in	properties	value	revenue	rates	rates	revenue	revenue	revenue
	\$		\$	\$	\$	\$	\$	\$	\$
Differential general rate or general i	rate								
Gross rental valuations									
Rural Townsite	0.098214	153	1,664,007	163,429	0	0	163,429	212,500	212,500
Mount Barker Townsite	0.098214	678	9,723,099	954,944	0	0	954,944	1,186,010	1,195,818
Strata Title	0.098214	1	10,192	1,001	0	0	1,001	13,171	13,171
Rural GRV	0.098214	42	1,167,480	114,663	0	0	114,663	141,027	141,027
Unimproved valuations									
Rural	0.0084935	1,162	508,298,000	4,317,229	0	0	4,317,229	4,231,519	4,245,253
Mining	0.0084935	0	0	0	0	0	0	0	0
Sub-Totals		2,036	520,862,778	5,551,266	0	0	5,551,266	5,784,227	5,807,769
	Minimum								
Minimum payment	\$								_
Gross rental valuations									
Rural Townsite	900	380	1,209,808	342,000	0	0	342,000	305,100	305,100
Mount Barker Townsite	900	370	2,434,698	333,000	0	0	333,000	202,500	202,500
Strata Title	900	90	190,686	81,000	0	0	81,000	73,800	73,800
Rural GRV	900	30	181,771	27,000	0	0	27,000	25,200	25,200
Unimproved valuations									
Rural	900	565	46,116,600	508,500	0	0	508,500	429,300	429,300
Mining	900	7	38,967	6,300	0	0	6,300	5,400	5,400
Sub-Totals		1,442	50,172,530	1,297,800	0	0	1,297,800	1,041,300	1,041,300
		3,478	571,035,308	6,849,066	0	0	6,849,066	6,825,527	6,849,069
Discounts/concessions (Refer note 1(e))						0	0	0
Total amount raised from general ra	ates						6,849,066	6,825,527	6,849,069
Specified area rates (Refer note 1(c))							0	0	0
Total rates							6,849,066	6,825,527	6,849,069

All land (other than exempt land) in the Shire of Plantagenet is rated according to its Gross Rental Value (GRV) in townsites or Unimproved Value (UV) in the remainder of the Shire of Plantagenet.

The general rates detailed for the 2019/20 financial year have been determined by the Council on the basis of raising the revenue required to meet the deficiency between the total estimated expenditure proposed in the budget and the estimated revenue to be received from all sources other than rates and also considering the extent of any increase in rating over the level adopted in the previous year.

The minimum rates have been determined by the Council on the basis that all ratepayers must make a reasonable contribution to the cost of local government services/facilities.

1. RATES AND SERVICE CHARGES (CONTINUED)

(b) Interest Charges and Instalments - Rates and Service Charges

The following instalment options are available to ratepayers for the payment of rates and service charges.

Instalment options	Date due	Instalment plan admin charge	Instalment plan interest rate	Unpaid rates interest rates
		\$	%	%
Option one				
Single full payment	19/08/2019	0.00	0.0%	9.0%
Option two				
First instalment	19/08/2019	0.00	0.0%	9.0%
Second instalment	6/01/2020	7.50	5.5%	9.0%
Option three				
First instalment	19/08/2019	0.00	0.0%	9.0%
Second instalment	21/10/2019	7.50	5.5%	9.0%
Third instalment	6/01/2020	7.50	5.5%	9.0%
Fourth instalment	9/03/2020	7.50	5.5%	9.0%

Instalment plan admin charge revenue Instalment plan interest earned Unpaid rates and service charge interest earned

2019/20 Budget revenue	2018/19 Actual revenue	2018/19 Budget revenue
\$	\$	\$
15,000	16,075	16,000
22,000	22,329	22,000
32,000	33,500	35,000
69,000	71,904	73,000

(c) Specified Area Rate

The Shire did not raise specified area rates for the year ended 30th June 2020.

(d) Service Charges

The Shire did not raise service charges for the year ended 30th June 2020.

(e) Rates discounts

The Shire will not grant any rates discounts for the year ended 30th June 2020.

(f) Waivers or concessions

The Shire does not anticipate any waivers or concessions for the year ended 30th June 2020.

(g) Waste Rate

Pursuant to Sections 66(1)-(3) of the Waste Avoidance and Resources Recovery Act 2007, and using the minimum rate provisions of the Local Government Act 1995, a Waste Rate will be imposed on rateable properties in 2019/2020.

Minimum Rate	No. of Properties	2019/20 Budget revenue	2018/19 Actual revenue	2018/19 Budget revenue
\$		\$	\$	\$
56.00	3471	194,376	173,450	173,450

2 (a). NET CURRENT ASSETS

). NET CURRENT ASSETS			2018/19		
	Note	2019/20 Budget 30 June 2020	2019/20 Budget 01 July 2019	Estimated Actual 30 June 2019	2018/19 Budget 30 June 2019
Composition of estimated net current assets		\$	\$	\$	\$
Current assets					
Cash - unrestricted	3	0	934,428	934,428	45,730
Cash - restricted reserves	3	2,559,297	2,510,995	2,510,995	2,188,190
Receivables		616,368	856,199	856,199	425,000
Inventories		59,125	84,590	84,590	32,500
		3,234,790	4,386,212	4,386,212	2,691,420
Less: current liabilities					
Trade and other payables		(829,713)	(228,472)	(170,115)	(503,230)
Contract liabilities		(44,804)	(127,584)	(117,173)	0
Long term borrowings		(373,516)	(356,812)	(356,812)	(340,898)
Provisions		(877,676)	(836,920)	(836,920)	(1,051,279)
		(2,125,709)	(1,549,788)	(1,481,020)	(1,895,407)
Net current assets		1,109,081	2,836,424	2,905,192	796,013

2 (b). NET CURRENT ASSETS (CONTINUED)

EXPLANATION OF DIFFERENCE IN NET CURRENT ASSETS AND SURPLUS/(DEFICIT)

Operating activities excluded from budgeted deficiency

When calculating the budget deficiency for the purpose of Section 6.2 (2)(c) of the Local Government Act 1995 the following amounts have been excluded as provided by Local Government (Financial Management) Regulation 32 which will not fund the budgeted expenditure.

		2018/19			
		2019/20	2019/20	Estimated	2018/19
		Budget	Budget	Actual	Budget
	Note	30 June 2020	01 July 2019	30 June 2019	30 June 2019
		\$	\$	\$	\$
(i) Current assets and liabilities excluded from budgeted defici	ency				
Net current assets	2	1,109,081	2,836,424	2,905,192	796,013
The following current assets and liabilities have been excluded					
from the net current assets used in the Rate Setting Statement.					
Adjustments to net current assets					
Less: Cash - restricted reserves	3	(2,559,297)	(2,510,995)	(2,510,995)	(2,188,190)
Less: Current assets not expected to be received at end of year					
- current portion of self supporting loans receivable		3,255	4,655	4,655	0
Add: Current liabilities associated with restricted assets		44.004	107.504	107.504	
- Unspent grants, contributions and reimbursements		44,804	127,584	127,584	0
Add: Current liabilities not expected to be cleared at end of year		373,516	356,812	356,812	340,898
- Current portion of borrowings		150,965	138,553	,	340,696
 Employee benefit provisions non-current provisions 		877,676	836,920	138,553 836,920	1,051,279
•			· · ·		
Adjusted net current assets - surplus/(deficit)		0	1,789,953	1,858,721	0
(ii) Operating activities excluded from budgeted deficiency					
The following non-cash revenue or expenditure has been exclude	ed				
from operating activities within the Rate Setting Statement.					
Adjustments to operating activities					
Less: Profit on asset disposals	4(b)	(27,308)	(5,407)	(5,407)	(31,294)
Add: Loss on disposal of assets	4(b)	40,532	36,417	36,417	130,996
Add: Change in accounting policies	15		0		54,074
Add: Depreciation on assets	5	5,924,701	6,060,196	6,060,196	6,116,934
Non cash amounts excluded from operating activities		5,937,925	6,091,206	6,091,206	6,270,710

(iii) Reason for adjustment to Adjusted net current assets - surplus/(deficit) on 1 July 2019

The Shire has elected to retrospectively apply the cumulative effect of applying AASB 1058 Income of Not-for-Profit Entities at the date of initial application of the standard, being 1 July 2019. The impact of applying the standard was to recognise unspent grants and contributions for construction of recognisable non-financial assets controlled by the Shire as a liability. The opening budgeted surplus/deficit on 1 July 2019 has been amended accordingly from the estimated actual closing surplus/deficit. Refer to note 15 for further explanation of the impact of the changes in accounting policies

2 (c). NET CURRENT ASSETS (CONTINUED)

SIGNIFICANT ACCOUNTING POLICIES

CURRENT AND NON-CURRENT CLASSIFICATION

In the determination of whether an asset or liability is current or non-current, consideration is given to the time when each asset or liability is expected to be settled. The asset or liability is classified as current if it is expected to be settled within the next 12 months, being the Shire's operational cycle. In the case of liabilities where the Shire does not have the unconditional right to defer settlement beyond 12 months, such as vested long service leave, the liability is classified as current even if not expected to be settled within the next 12 months. Inventories held for trading are classified as current even if not expected to be realised in the next 12 months except for land held for sale where it is held as non-current based on the Shire's intentions to release for sale.

TRADE AND OTHER PAYABLES

Trade and other payables represent liabilities for goods and services provided to the Shire prior to the end of the financial year that are unpaid and arise when the Shire of Plantagenet becomes obliged to make future payments in respect of the purchase of these goods and services. The amounts are unsecured, are recognised as a current liability and are normally paid within 30 days of recognition.

CONTRACT ASSETS

A contract asset is the right to consideration in exchange for goods or services the entity has transferred to a customer when that right is conditioned on something other than the passage of time.

PROVISIONS

Provisions are recognised when the Shire has a legal or constructive obligation, as a result of past events, for which it is probable that an outflow of economic benefits will result and that outflow can be reliably measured.

Provisions are measured using the best estimate of the amounts required to settle the obligation at the end of the reporting period.

INVENTORIES

General

Inventories are measured at the lower of cost and net realisable value.

Net realisable value is the estimated selling price in the ordinary course of business less the estimated costs of completion and the estimated costs necessary to make the sale.

Superannuation

The Shire of Plantagenet contributes to a number of superannuation funds on behalf of employees.

All funds to which the Shire of Plantagenet contributes are defined contribution plans.

TRADE AND OTHER RECEIVABLES

Trade and other receivables include amounts due from ratepayers for unpaid rates and service charges and other amounts due from third parties for goods sold and services performed in the ordinary course of business.

Receivables expected to be collected within 12 months of the end of the reporting period are classified as current assets. All other receivables are classified as non-current assets.

Collectability of trade and other receivables is reviewed on an ongoing basis. Debts that are known to be uncollectible are written off when identified. An allowance for doubtful debts is raised when there is objective evidence that they will not be collectible.

CONTRACT LIABILITIES

An entity's obligation to transfer goods or services to a customer for which the entity has received consideration (or the amount is due) from the customer. Grants to acquire or construct recognisable non-financial assets to be controlled by the Shire are recognised as a liability until such time as the Shire satisfies its obligations under the agreement.

EMPLOYEE BENEFITS

Short-term employee benefits

Provision is made for the Shire of Plantagenet's obligations for short-term employee benefits. Short term employee benefits are benefits (other than termination benefits) that are expected to be settled wholly before 12 months after the end of the annual reporting period in which the employees render the related service, including wages, salaries and sick leave. Short-term employee benefits are measured at the (undiscounted) amounts expected to be paid when the obligation is settled.

The Shire of Plantagenet's obligations for short-term employee benefits such as wages, salaries and sick leave are recognised as a part of current trade and other payables in the statement of financial position. The Shire of Plantagenet's obligations for employees' annual leave and long service leave entitlements are recognised as provisions in the statement of financial position.

LAND HELD FOR RESALE

Land held for development and sale is valued at the lower of cost and net realisable value. Cost includes the cost of acquisition, development, borrowing costs and holding costs until completion of development. Finance costs and holding charges incurred after development is completed are expensed.

Gains and losses are recognised in profit or loss at the time of signing an unconditional contract of sale if significant risks and rewards, and effective control over the land, are passed on to the buyer at this point.

Land held for sale is classified as current except where it is held as non-current based on the Council's intentions to release for sale.

3. RECONCILIATION OF CASH

For the purposes of the Statement of Cash Flows, cash includes cash and cash equivalents, net of outstanding bank overdrafts. Estimated cash at the end of the reporting period is as follows:

	2019/20 Budget	2018/19 Actual	2018/19 Budget
	\$	\$	\$
Cash - unrestricted	φ	934,428	45,730
Cash - restricted	2,559,297	2,488,136	2,188,190
Oddi Todinolog	2,559,297	3,422,564	2,233,920
The following restrictions have been imposed	_,000,_0	3,,00 .	_,,
by regulation or other externally imposed			
requirements:			
Employee entitlements reserve	150,965	138,553	137,879
Plant replacement reserve	581,660	422,127	182,684
Drainage and water management reserve	85,131	83,774	83,217
Waste management reserve	455,482	302,922	302,454
Computer software/hardware upgrade reserve	207,309	153,972	153,890
Mount Barker Regional Saleyards capital improvements reserve	52,503	150,506	150,893
Mount Barker Regional Saleyards operating loss reserve	292,246	277,195	275,715
Outstanding land resumptions reserve	9,357	9,208	7,259
Natural disaster reserve	120,032	43,070	43,957
Plantagenet medical centre reserve	18,973	355,322	362,913
Spring Road roadworks reserve	55,599	54,713	54,348
Mount Barker swimming pool revitalisation reserve	57,932	6,976	8,156
Hockey ground carpet replacement	75,559	56,343	56,174
Community resource centre building reserve	30,255	22,558	22,490
Museum complex shingle roof reserve	63,798	67,701	70,167
Standpipe reserve	21,485	11,136	11,347
Paths and trails reserve	31,024	31,024	30,437
Major Projects and Renewals Reserve	249,987	301,036	234,210
	2,559,297	2,488,136	2,188,190
Reconciliation of net cash provided by			
operating activities to net result			
Net result	(2,250,891)	(259,820)	(1,607,424)
TOUTOUR.	(=,===,===,)	(===,===)	(1,001,1-1)
Depreciation	5,924,701	6,060,196	6,116,934
(Profit)/loss on sale of asset	13,224	31,010	99,702
(Increase)/decrease in receivables	239,831	(129,140)	(114,154)
(Increase)/decrease in inventories	25,465	(35,436)	750
Increase/(decrease) in payables	677,254	(652,516)	189,716
Increase/(decrease) in contract liabilities	(82,780)	Ó	0
Increase/(decrease) in employee provisions	40,756	(72,447)	(76,311)
Grants/contributions for the development		, , ,	,
of assets	(1,933,620)	(1,154,529)	(1,711,189)
Net cash from operating activities	2,653,940	3,787,318	2,898,024
		•	-

SIGNIFICANT ACCOUNTING POLICES

CASH AND CASH EQUIVALENTS

Cash and cash equivalents include cash on hand, cash at bank, deposits available on demand with banks, other short term highly liquid investments that are readily convertible to known amounts of cash and which are subject to an insignificant risk of changes in value and bank overdrafts.

Bank overdrafts are shown as short term borrowings in current liabilities in Note 2 - Net Current Assets.

4. FIXED ASSETS

(a) Acquisition of Assets

The following assets are budgeted to be acquired during the year.

Reporting program

	Governance	Health	Community amenities	Recreation and culture	Transport	Economic services	Other property and services	2019/20 Budget total	2018/19 Actual total	2018/19 Budget total
Asset class	\$	\$	\$	\$	\$	\$	\$	\$	\$	\$
Property, Plant and Equipment										
Land - freehold land	0	0	0	0	0	0	0	0	0	0
Land - vested in and under the co	0	0	0	0	0	0	0	0	0	0
Buildings - non-specialised	10,030	420,918	14,000	315,718	0	20,000	10,000	790,666	0	86,178
Buildings - specialised	0	0	0	0	0	0	0	0	133,153	626,999
Furniture and equipment	0	0	18,543	43,000	0	7,000	0	68,543	34,725	18,226
Plant and equipment	55,000	0	0	0	0	46,500	544,000	645,500	892,792	1,295,484
	65,030	420,918	32,543	358,718	0	73,500	554,000	1,504,709	1,060,670	2,026,887
<u>Infrastructure</u>										
Infrastructure - Roads	0	0	0	0	3,546,771	0	0	3,546,771	2,837,595	3,287,139
Infrastructure - Footpaths	0	0	0	0	0	0	0	0	58,187	70,000
Infrastructure - Drainage	0	0	0	0	0	0	0	0	16,812	0
Infrastructure - Parks & Ovals	0	0	0	105,000	0	0	0	105,000	51,341	55,000
Infrastructure - Other Infrastructure	0	0	43,908	25,000	0	122,001	7,000	197,909	196,944	176,386
·	0	0	43,908	130,000	3,546,771	122,001	7,000	3,849,680	3,160,879	3,588,525
Total acquisitions	65,030	420,918	76,451	488,718	3,546,771	195,501	561,000	5,354,389	4,221,549	5,615,412

A detailed breakdown of acquisitions on an individual asset basis can be found in the supplementary information attached to this budget document, as follows:

- Capital Works Program
- Road Construction Program
- Plant replacement program

4. FIXED ASSETS (CONTINUED)

(b) Disposals of Assets

The following assets are budgeted to be disposed of during the year.

	2019/20 Budget Net Book Value	2019/20 Budget Sale Proceeds	2019/20 Budget Profit	2019/20 Budget Loss	2018/19 Actual Net Book Value	2018/19 Actual Sale Proceeds	2018/19 Actual Profit	2018/19 Actual Loss	2018/19 Budget Net Book Value	2018/19 Budget Sale Proceeds	2018/19 Budget Profit	2018/19 Budget Loss
	\$	\$	\$	\$	\$	\$	\$	\$	\$	\$	\$	\$
By Program												
Governance	34,444	20,000	0	(14,444)		0	0	0	23,817	20,000	0	(3,817)
Law, order, public safety		0	0	0	17,641	14,546	0	(3,095)	17,380	15,000	0	(2,380)
Community amenities		0	0	0	8,918	8,182	0	(736)	8,706	8,706	0	0
Economic services		0	0	0	10,190	11,091	901	0		9,295	9,295	0
Other property and services	110,781	112,000	27,308	(26,088)	193,541	164,863	4,506	(33, 184)	402,209	299,409	21,999	(124,799)
	145,224	132,000	27,308	(40,532)	230,290	198,682	5,407	(37,015)	452,111	352,409	31,294	(130,996)
By Class												
Property, Plant and Equipment												
Plant and equipment	145,224	132,000	27,308	(40,532)	230,290	198,682	5,407	(37,015)	452,111	352,409	31,294	(130,996)
	145,224	132,000	27,308	(40,532)	230,290	198,682	5,407	(37,015)	452,111	352,409	31,294	(130,996)

A detailed breakdown of disposals on an individual asset basis can be found in the supplementary information attached to this budget document as follows:

⁻ Plant replacement program

5. ASSET DEPRECIATION

By Program

Governance

Law, order, public safety

Health

Education and welfare

Community amenities

Recreation and culture

Transport

Economic services

Other property and services

By Class

Buildings - non-specialised

Furniture and equipment

Plant and equipment

Infrastructure - Roads

Infrastructure - Footpaths

Infrastructure - Drainage

Infrastructure - Parks & Ovals

Infrastructure - Other Infrastructure

2019/20 Budget	2018/19 Actual	2018/19 Budget
\$	\$	\$
(147,231) (246,850) (51,749) (26,137) (65,528) (925,602) (3,627,120) (474,848)	(165,739) (288,244) (60,493) (30,660) (69,797) (1,015,149) (3,463,563) (608,833)	(167,930) (311,015) (62,716) (33,296) (70,129) (984,598) (3,627,120) (458,891)
(359,636)	(357,718)	(401,239)
(5,924,701)	(6,060,196)	(6,116,934)
(687,023)	(808,182)	(846,640)
(256,771)	(290,694)	(309,164)
(556,406)	(578,723)	(638,982)
(3,364,980)	(3,204,826)	(3,364,980)
(94,860)	(92,046)	(94,860)
(167,280)	(166,691)	(167,280)
(202,697)	(198,723)	0
(594,684)	(720,311)	(695,028)
(5,924,701)	(6,060,196)	(6,116,934)

SIGNIFICANT ACCOUNTING POLICIES

DEPRECIATION

The depreciable amount of all fixed assets including buildings but excluding freehold land, are depreciated on a straight-line basis over the individual asset's useful life from the time the asset is held ready for use. Leasehold improvements are depreciated over the shorter of either the unexpired period of the lease or the estimated useful life of the improvements.

The assets residual values and useful lives are reviewed, and adjusted if appropriate, at the end of each reporting period.

Major depreciation periods used for each class of depreciable asset are:

DEPRECIATION (CONTINUED)

An asset's carrying amount is written down immediately to its recoverable amount if the asset's carrying amount is greater than its estimated recoverable amount.

Gains and losses on disposals are determined by comparing proceeds with the carrying amount. These gains and losses are included in profit or loss in the period which they arise.

RECOGNITION OF ASSETS

Assets for which the fair value as at the date of acquisition is under \$5,000 are not recognised as an asset in accordance with Financial Management Regulation 17A (5). These assets are expensed immediately.

6. INFORMATION ON BORROWINGS

(a) Short Term Borrowings

At its meeting held on 5 December 2017, the Council authorised a short term liquidity lending facility between the Shire of Plantagenet and the Western Australian Treasury Corporation to maintain positive cash flow while undertaking storm damage works. The short term facility does not terminate until 28 February 2020. It is estimated that up to \$1.5 million may need to be borrowed to cover the anticipated delay in recoup of storm damage payments for event 'AGRN858 Flooding in the Shire of Plantagenet' on 19 March 2019. An extension of the facility will likely be sought to June 2021 depending on the extent and duration of works and to cover existing and subsequent storm damage events.

	2019/20 Budget	2018/19 Actual	2018/19 Budget
Unsecured			
WATC - Short term facility	500,000	500,000	500,000
Principal Outstanding at 30 June	0	0	0

(b) Borrowing repayments

Movement in borrowings and interest between the beginning and the end of the current financial year.

	Budget	2019/20 Budget	2019/20 Budget	2019/20 Budget	Budget Principal	Actual	2018/19 Actual	2018/19 Actual	2018/19 Actual	Actual Principal	Budget	2018/19 Budget	2018/19 Budget	2018/19 Budget	Budget Principal
	Principal	New	Principal .	Interest	outstanding	Principal	New	Principal .	Interest	outstanding	Principal	New	Principal .	Interest	outstanding
Purpose	1 July 2019	loans	repayments	repayments	30 June 2020	1 July 2018	loans	repayments	repayments	30 June 2019	1 July 2018	loans	repayments	repayments	30 June 2019
		\$	\$	\$	\$			\$	\$	\$			\$	\$	\$
Governance															
New Administration Centre (90)	1,152,037		0 165,556	75,547	986,481	1,308,362	0	156,325	84,777	1,152,037	1,308,362	. 0	156,325	84,777	1,152,037
Recreation and culture															
Sounness Park Recreation Development (94)	165,053		0 38,940	7,524	126,113	202,539	0	37,486	8,978	165,053	202,539	0	37,486	8,978	165,053
Economic services															
Saleyards Roof (95)	181,906		0 23,943	4,751	157,962	205,215	0	23,310	5,385	181,906	205,215	0	23,310	5,385	181,905
	1,498,995		0 228,439	87,822	1,270,556	1,716,116	0	217,121	99,139	1,498,995	1,716,116	0	217,122	99,140	1,498,995
Self Supporting Loans															
Education and welfare															
Plantagenet Village Homes (93)	470,555		0 128,373	20,746	342,181	594,331	0	123,777	25,343	470,555	594,331	0	123,777	25,343	470,555
	470,555		0 128,373	20,746	342,181	594,331	0	123,777	25,343	470,555	594,331	0	123,777	25,343	470,555
	1,969,549		0 356,812	108,568	1,612,737	2,310,447	0	340,898	124,482	1,969,549	2,310,447	0	340,898	124,483	1,969,549

All borrowing repayments, other than self supporting loans, will be financed by general purpose revenue. The self supporting loan(s) repayment will be fully reimbursed.

6. INFORMATION ON BORROWINGS (CONTINUED)

(c) New borrowings - 2019/20

The Shire does not intend to undertake any new borrowings for the year ended 30th June 2020

(d) Unspent borrowings

The Shire had no unspent borrowing funds as at 30th June 2019 nor is it expected to have unspent borrowing funds as at 30th June 2020.

(e) Credit Facilities

Undrawn borrowing facilities
credit standby arrangements
Bank overdraft limit
Bank overdraft at balance date
Credit card limit
Total amount of credit unused
Loan facilities
Loan facilities in use at balance date

2019/20 Budget	2018/19 Actual	2018/19 Budget
\$	\$	\$
500,000	500,000	500,000
0	0	-
20,000	20,000	20,000
520,000	520,000	520,000
1,612,737	1,969,549	1,969,549

SIGNIFICANT ACCOUNTING POLICIES

BORROWING COSTS

Borrowing costs are recognised as an expense when incurred except where they are directly attributable to the acquisition, construction or production of a qualifying asset. Where this is the case, they are capitalised as part of the cost of the particular asset until such time as the asset is substantially ready for its intended use or sale.

7. CASH BACKED RESERVES

(a) Cash Backed Reserves - Movement

	2019/20		2019/20	2019/20	2018/19		2018/19	2018/19	2018/19		2018/19	2018/19
	Budget	2019/20	Budget	Budget	Actual	2018/19	Actual	Actual	Budget	2018/19	Budget	Budget
	Opening	Budget	Transfer	Closing	Opening	Actual	Transfer	Closing	Opening	Budget	Transfer	Closing
	Balance	Transfer to	(from)	Balance	Balance	Transfer to	(from)	Balance	Balance	Transfer to	(from)	Balance
	\$	\$	\$	\$	\$	\$	\$	\$	\$	\$	\$	\$
Employee entitlements reserve	138,553	12,412	0	150,965	116,192	22,361	0	138,553	115,517	22,362	0	137,879
Plant replacement reserve	422,127	591,533	(432,000)	581,660	841,962	267,638	(687,473)	422,127	841,577	274,182	(933,075)	182,684
Drainage and water management reserve	83,774	1,357	0	85,131	82,347	1,427	0	83,774	81,801	1,416	0	83,217
Waste management reserve	302,922	202,560	(50,000)	455,482	124,311	178,611	0	302,922	123,724	178,730	0	302,454
Computer software/hardware upgrade reserve	153,972	53,337	0	207,309	31,349	122,623	0	153,972	31,179	122,711	0	153,890
Mount Barker Regional Saleyards capital improvements reserve	150,506	97,498	(195,501)	52,503	215,872	137,113	(202,479)	150,506	215,651	138,628	(203,386)	150,893
Mount Barker Regional Saleyards operating loss reserve	277,195	15,051	0	292,246	257,702	19,493	0	277,195	256,290	19,425	0	275,715
Shire development and building improvements reserve	0	0	0	0	115,692	0	(115,692)	0	114,924	1,989	(116,913)	0
Outstanding land resumptions reserve	9,208	149	0	9,357	36,870	379	(28,041)	9,208	36,625	634	(30,000)	7,259
Natural disaster reserve	43,070	76,962	0	120,032	2,336	40,734	0	43,070	3,178	40,779	0	43,957
Plantagenet medical centre reserve	355,322	84,569	(420,918)	18,973	283,778	80,626	(9,082)	355,322	282,181	80,733	0	362,913
Spring Road roadworks reserve	54,713	886	0	55,599	53,781	932	0	54,713	53,423	925	0	54,348
Mount Barker swimming pool revitalisation reserve	6,976	50,956	0	57,932	6,857	119	0	6,976	8,017	139	0	8,156
Hockey ground carpet replacement	56,343	19,216	0	75,559	37,383	18,960	0	56,343	37,204	18,970	0	56,174
Community resource centre building reserve	22,558	7,697	0	30,255	14,964	7,594	0	22,558	14,892	7,598	0	22,490
Museum complex shingle roof reserve	67,701	1,097	(5,000)	63,798	69,434	1,176	(2,909)	67,701	68,973	1,194	0	70,167
Standpipe reserve	11,136	10,349	0	21,485	946	10,190	0	11,136	1,146	10,201	0	11,347
Paths and trails reserve	31,024	0	0	31,024	20,495	10,529	0	31,024	20,437	10,000	0	30,437
Major Projects and Renewals Reserve	301,036	28,951	(80,000)	249,987	24,595	361,495	(85,054)	301,036	24,524	244,766	(35,081)	234,210
	2,488,136	1,254,580	(1,183,419)	2,559,297	2,336,868	1,281,999	(1,130,731)	2,488,136	2,331,263	1,175,380	(1,318,455)	2,188,190

(b) Cash Backed Reserves - Purposes

In accordance with Council resolutions in relation to each reserve account, the purpose for which the reserves are set aside are as follows:

Plant replacement reserve Ongoing To fund the purchase Drainage and water management reserve Ongoing To fund the purchase Waste management reserve Ongoing To fund waste management reserve Ongoing To fund waste management reserve Ongoing To fund the upgrade Mount Barker Regional Saleyards capital improvements reserve Ongoing To fund capital works Mount Barker Regional Saleyards operating loss reserve Ongoing To retain a proportion	erve and long service leave entitlements for former staff and unplanned payments of annual leave and long service leave
Plant replacement reserve Ongoing To fund the purchase Drainage and water management reserve Ongoing To fund the purchase Waste management reserve Ongoing To fund waste management reserve Ongoing To fund waste management reserve Ongoing To fund the upgrade Mount Barker Regional Saleyards capital improvements reserve Ongoing To fund capital works Mount Barker Regional Saleyards operating loss reserve Ongoing To retain a proportion	and long service leave entitlements for former staff and unplanned payments of annual leave and long service leave
Drainage and water management reserve Waste management reserve Ongoing To fund the purchase Ongoing To fund waste management reserve Ongoing To fund waste management reserve Ongoing To fund the upgrade Mount Barker Regional Saleyards capital improvements reserve Ongoing To fund capital works Mount Barker Regional Saleyards operating loss reserve Ongoing To retain a proportion	
Waste management reserve Ongoing To fund waste management reserve Ongoing To fund waste management reserve Ongoing To fund the upgrade Mount Barker Regional Saleyards capital improvements reserve Ongoing To fund capital works Mount Barker Regional Saleyards operating loss reserve Ongoing To retain a proportion	e of vehicles, plant and machinery
Computer software/hardware upgrade reserve Ongoing To fund the upgrade Mount Barker Regional Saleyards capital improvements reserve Ongoing To fund capital works Mount Barker Regional Saleyards operating loss reserve Ongoing To retain a proportion	e of land for drainage purposes
Mount Barker Regional Saleyards capital improvements reserve Ongoing To fund capital works Mount Barker Regional Saleyards operating loss reserve Ongoing To retain a proportion	gement infrastructure and major items of associated plant and equipment
Mount Barker Regional Saleyards operating loss reserve Ongoing To retain a proportion	of business system software and hardware with latest versions and additional functionality
	s and purchases at the Mount Barker Regional Saleyards
Objects to the state of the sta	n of Saleyards operating surpluses to fund operating deficits
Shire development and building improvements reserve Ongoing Cancelled	
Outstanding land resumptions reserve Ongoing To fund old / outstand	ding obligations for land resumptions associated with road realignments and the like
Natural disaster reserve Ongoing To fund the Council's	proportion of natural disaster events in the Shire of Plantagenet
Plantagenet medical centre reserve Ongoing To fund the renewal,	refurbishment and improvements to the Plantagenet Medical Centre
Spring Road roadworks reserve Ongoing To fund the construct	tion of roadworks in Spring Road, Porongurup as required by the relevant subdivision condition
Mount Barker swimming pool revitalisation reserve Ongoing To fund planning and	capital works associated with the revitalisation of the Mount Barker Memorial Swimming Pool
Hockey ground carpet replacement Ongoing To contribute towards	s the planned replacement of carpet at the Sounness Park Hockey Ground
Community resource centre building reserve Ongoing To contribute to the r	naintenance, renewal, refurbishment and improvements to the Mount Barker Community Resource Centre
Museum complex shingle roof reserve Ongoing To fund the renewal of	of shingle roofs on buildings at the Mount Barker Historical Museum complex
Standpipe reserve Ongoing To fund the repair, re	enewal and upgrade of water standpipes
Paths and trails reserve Ongoing To fund the developm	nent of new pathways, cycleway infrastructure and trails
Major Projects and Renewals Reserve Ongoing To fund new, improve	

8. FEES & CHARGES REVENUE

	2019/20	2018/19	2018/19
	Budget	Actual	2016/19 Budget
	\$	\$	\$
Governance	300	530	300
General purpose funding	72,300	58,193	71,150
Law, order, public safety	18,500	15,866	20,000
Health	93,326	72,917	83,900
Education and welfare	24,033	22,689	24,033
Community amenities	1,047,776	722,110	711,470
Recreation and culture	191,505	219,201	185,005
Economic services	934,710	842,543	869,665
Other property and services	23,060	90,381	21,760
	2,405,510	2,044,430	1,987,283
9. GRANT REVENUE			
Grants, subsidies and contributions are included as operating revenues in the Statement of Comprehensive Income:			
By Program:			
Operating grants, subsidies and contributions			
General purpose funding	1,056,110	1,928,418	997,893
Law, order, public safety	181,425	150,732	131,351
Recreation and culture	19,971	12,720	40,000
Economic services	47,000	25,300	47,000
Other property and services	40,000	41,015	40,000
	1,344,506	2,158,185	1,256,244
Non-operating grants, subsidies and contributions			
Law, order, public safety	0	0	383,900
Recreation and culture	85,000	47,244	51,000
Transport	1,848,620	1,107,285	1,276,289
	1,933,620	1,154,529	1,711,189

10. OTHER INFORMATION

The net result includes as revenues

(a) Interest earnings

Investments

Other interest revenue (refer note 1b)

(b) Other revenue

Reimbursements and recoveries

The net result includes as expenses

(c) Interest expenses (finance costs)

Borrowings (refer Note 6(b)) Interest expense on lease liabilities

2019/20	2018/19	2018/19
Budget	Actual	Budget
\$	\$	\$
54,000	55,829	57,000
54,000	55,829	57,000
2,533,397	2,177,746	2,398,330
2,533,397	2,177,746	2,398,330
108,568	124,482	124,483
108,568	124,482	124,483

11. MAJOR LAND TRANSACTIONS AND INTERESTS IN JOINT ARRANGEMENTS

It is not anticipated the Shire will be party to any Major Land Transactions or any joint venture arrangements in 2019/20.

12. TRADING UNDERTAKINGS

Mount Barker Regional Saleyards

As required under Financial Management Regulation 27 (I) (i) & (j), the Shire of Plantagenet is to disclose any major trading undertakings. The Mount Barker Regional Saleyards is owned and operated by the Shire of Plantagenet. The following budget is based on a throughput of 62,000 cattle.

The Saleyards is being undertaken on a self sustaining basis, with no impact on rates. It is now the Council's practice to transfer any surplus funds from this trading undertaking into reserve accounts to fund capital projects and unexpected deficits.

trading undertaking into reserve accounts to fund capital projects and unexpected deficits.		0010/00		004040		004040
	2019/20			2018/19		2018/19
		Budget		Actual		Budget
On a water or From any distance		\$		\$		\$
Operating Expenditure	Φ.	(6,000)	Φ	(1.004)	ф	(4.000)
Employee Costs - Conferences & Training	\$	(6,000)		(1,964)		(4,000)
Employee Costs - Salaries & Wages	\$	(282,800)		(305,760)		(310,168)
Employee Costs - Superannuation	\$	(27,700)		(27,591)		(25,808)
Employee Costs - Travel & Accommodation	\$	(1,500)		(1,055)		(1,500)
Employee Costs - Uniforms, Clothing & Accessories	\$	(3,000)		(2,244)		(2,000)
Employee Costs - Medicals & Vaccinations	\$	(500)		(465)		(500)
Employee Costs - Workers Compensation Insurance	\$	(5,000)		(4,710)		(4,000)
Office Expenses - Computer Equipment Maintenance	\$	(10,000)		(8,696)		(12,000)
Office Expenses - Other Operating Costs	\$	(4,000)		(3,451)		(4,000)
Office Expenses - Telephone	\$	(7,000)		(5,719)		(7,000)
Other Expenses - Environmental Services	\$	(10,000)		- (5.004)	\$	(10,000)
Other Expenses - Feed Purchases	\$	(5,000)		(5,924)		(5,000)
Other Expenses - Insurances	\$	(30,000)		(29,950)		(32,000)
Other Expenses - Licence Fees	\$	(4,000)		(4,203)		(3,300)
Other Expenses - Other Operating Costs	\$	(20,000)		(12,342)		(20,000)
Other Expenses - Promotional Material & Public Relations	\$	(25,000)		(21,035)		(25,000)
Other Expenses - Tools & Sundry	\$	(3,000)		(1,775)		(3,000)
Other Expenses - Water Monitoring	\$	(10,000)		(15,275)	\$	(10,000)
Other Expenses - Sludge Removal	\$	(30,000)		- (0.007)	\$	- (0.000)
Vehicle Running Costs - Motor Vehicle Allocations	\$	(6,000)		(2,397)	\$	(6,000)
Building & Grounds - Facility Maintenance	\$	(35,000)		(24,614)		(25,000)
Building & Grounds - Facility Operating	\$	(81,800)		(101,235)		(75,000)
Non Cash Expenses - Depreciation - Furniture & Fittings	\$	(14,858)		(14,711)		(17,877)
Non Cash Expenses - Depreciation - Land & Buildings	\$	(10,753)		(12,650)		(12,750)
Non Cash Expenses - Depreciation - Plant, Machinery & Equip	\$	(17,814)		(17,638)		(13,528)
Non Cash Expenses - Depreciation - Infrastructure	\$	(377,445)		(503,260)		(356,150)
Non Cash Expenses - Loss on Sale of Assets	\$	- (0.4.070)	\$	(7.4.400)	\$	-
Admin Services Allocation	\$	(81,079)		(74,189)		(77,001)
Total Operating Expenditure	\$	(1,109,249)	\$	(1,202,853)	\$	(1,062,582)
Operating Income						
Contributions - Agent Contributions	\$	65,000	\$	64,392	\$	62,000
Other Income - Avdata Income	\$	30,000	\$	32,044	\$	25,000
Other Income - Entry Fees	\$	14,000	\$	12,000	\$	12,000
Other Income - Hay Feeding	\$	10,000	\$	7,400	\$	10,765
Other Income - NLIS Tagging	\$	12,000	\$	11,766	\$	12,000
Other Income - Other Operating Income	\$	10,700	\$	9,358	\$	10,500
Other Income - Sale of Manure	\$	5,000	\$	3,749	\$	5,000
Other Income - Saleyard Weigh & Pen Fees	\$	598,210	\$	592,287	\$	571,200
Other Income - Shippers/Private Weigh	\$	18,100	\$	18,357	\$	13,500
Other Income - Stock Removal	\$	7,000	\$	7,112	\$	7,000
Non Cash Revenue - Profit on Sale of Assets	\$, -	\$	-	\$	-
Total Operating Income	\$	770,010		758,465		728,965
Borrowing Costs						
Operating Expenditure	_		•	(0.04::	Φ.	(= 00=
Financial Expenses - Loan No. 95 - Saleyards Roof	\$	(4,751)	\$	(6,841)	\$	(5,385)
Net Operating Profit / (loss)	\$	(343,990)	\$	(451,229)	\$	(339,001)
Net Operating Profit / (loss) - Excluding Non Cash Items	\$	76,880	\$	97,030	\$	61,304

13. TRUST FUNDS

Funds held at balance date over which the local government has no control and which are not included in the financial statements are as follows:

Detail	Balance 1 July 2019	Estimated amounts received	Estimated amounts paid	Estimated balance 30 June 2020
	\$	\$	\$	\$
Feral Pig Eradication Committee	122,099	0	(50,000)	72,099
Contribution - Public Open Space	98,111	0	(45,000)	53,111
Bonds - Planning Advertising	1,500	0	0	1,500
Bonds - Relocatable Dwelling	30,036	0	0	30,036
Bonds - Extractive Industries	2,503	0	0	2,503
Bonds - Infrastructure	5,006	0	0	5,006
Bonds - Short Term Deposits	2,743	0	0	2,743
Bonds - Other	365,865	0	(330,000)	35,865
	627,863	0	(425,000)	202,863

14. SIGNIFICANT ACCOUNTING POLICIES - OTHER **INFORMATION**

GOODS AND SERVICES TAX (GST)

Revenues, expenses and assets are recognised net of the amount of GST, except where the amount of GST incurred is not recoverable from the Australian Taxation Office (ATO).

Receivables and payables are stated inclusive of GST receivable or payable. The net amount of GST recoverable from, or payable to, the ATO is included with receivables or payables in the statement of financial position.

Cash flows are presented on a gross basis. The GST components of cash flows arising from investing or financing activities which are recoverable from, or payable to, the ATO are presented as operating cash flows.

CRITICAL ACCOUNTING ESTIMATES

The preparation of a budget in conformity with Australian Accounting Standards requires management to make judgements, estimates and assumptions that effect the application of policies and reported amounts of assets and liabilities, income and expenses.

The estimates and associated assumptions are based on historical experience and various other factors that are believed to be reasonable under the circumstances; the results of which form the basis of making the judgements about carrying values of assets and liabilities that are not readily apparent from other sources. Actual results may differ from these estimates.

ROUNDING OFF FIGURES

All figures shown in this statement are rounded to the nearest dollar.

COMPARATIVE FIGURES

Where required, comparative figures have been adjusted to conform with changes in presentation for the current financial year.

BUDGET COMPARATIVE FIGURES

Unless otherwise stated, the budget comparative figures shown in the budget relate to the original budget estimate for the relevant item of disclosure.

REVENUE RECOGNITION

Accounting Policies for the recognition of income and revenue from contracts with customers is described in Note 15.

15. SIGNIFICANT ACCOUNTING POLICIES - CHANGE **IN ACCOUNTING POLICIES**

This note explains the impact of the adoption of AASB 15 Revenue from Contracts with Customers, AASB 16 Leases and AASB 1058 Income for Not-for-Profit Entities.

REVENUE FROM CONTRACTS WITH CUSTOMERS

The Shire of Plantagenet adopted AASB 15 on 1 July 2019 resulting in changes in accounting policies. In accordance with the transition provisions AASB 15, the Shire of Plantagenet has adopted the new rules retrospectively with the cumulative effect of initially applying these rules recognised on 1 July 2019. In summary the following adjustments were made to the amounts recognised in the balance sheet at the date of initial application (1 July 2019):

	AASB 118		AASB 15
	carrying amount		carrying amount
	30 June 19	Reclassification	01 July 19
	\$	\$	\$
Contract assets	0	13,780	13,780
Contract liabilities - current Unspent grants, contributions and reimbursements	0	127.584	127,584
Adjustment to retained surplus from adoption of AASB 15		(113,804)	127,001

LEASES

On adoption of AASB 16, for leases which had previously been classified as an 'operating lease' when applying AASB 117, the Shire of Plantagenet is not required to make any adjustments on transition for leases for which the underlying asset is of low value. Assets for which the fair value as at the date of acquisition is under \$5,000 are not recognised as an asset in accordance with Financial Management Regulation 17A (5).

INCOME FOR NOT-FOR-PROFIT ENTITIES

The Shire of Plantagenet has adopted AASB 1058 from 1 July 2019 which resulted in changes in accounting policies. In accordance with the transition provisions AASB 1058, the Shire of Plantagenet has adopted the new rules retrospectively with the cumulative effect of initially applying AASB 1058 recognised at 1 July 2019. Comparative information for prior reporting periods shall not be restated in accordance with AASB 1058 transition requirements.

In applying AASB 1058 retrospectively with the cumulative effect of initially applying the Standard on 1 July 2019 changes occurred to the following financial statement line items by application of AASB as compared to AASB 1004 Contributions before the change:

	AASB 1004		AASB 1058
	carrying amount		carrying amount
	30 June 19	Reclassification	01 July 19
	\$	\$	\$
Trade and other payables	117,173	0	117,173
Adjustment to retained surplus from adoption of AASB 1058		0	

Prepaid rates are, until the taxable event for the rates has occurred, refundable at the request of the ratepayer. Therefore the rates received in advance give rise to a financial liability that is within the scope of AASB 9. On 1 July 2019 the prepaid rates were recognised as a financial asset and a related amount was recognised as a financial liability and no income was recognised by the Shire of Plantagenet. When the taxable event occurs the financial liability is extinguished and the Shire of Plantagenet recognises income for the prepaid rates that have not been refunded.

Assets that were acquired for consideration that was significantly less than fair value principally to enable the Shire of Plantagenet to further its objectives may have been measured on initial recognition under other Australian Accounting Standards at a cost that was signification less than fair value. Such assets are not required to be remeasured at fair value.


Volunteer Services in relation to Volunteer Fire Services have been recognised in budgeted revenue and budgeted expenditure as the fair value of the services can be reliably estimated and the services would have been purchased if they had not been donated.

The impact on the Shire of Plantagenet of the changes as at 1 July 2019 is as follows:


		2019
		\$
Retained surplus - 30/06/2019		63,558,451
Adjustment to retained surplus from adoption of AASB 15	113,804)	
Adjustment to retained surplus from adoption of AASB 1058	0	(113,804)
Retained surplus - 01/07/2019		63,444,647







CAPITAL ITEMS



CAPITAL ITEMS

CAPITAL WORKS PROGRAM

	Responsible Officer	Account Number	Source of Funds			2018/19 Budget
PROGRAM 3 - GENERAL PURPOSE FUNDING						
OTHER GENERAL PURPOSE FUNDING Transfers to Reserve Funds Transfers to Reserve Funds Transfer Interest to Reserve Funds Total Transfers to Reserve Funds	EMCS EMCS	50301.0398 50301.0399	Municipal Municipal	\$ (1,194,638) \$ (50,000) \$ (1,244,638)	\$ (50,432) \$	(60,000)
PROGRAM 4 - GOVERNANCE MEMBERS OF COUNCIL Capital Expenditure Purchase Vehicle - Governance Total Capital Expenditure	EMWS	50401.0006		\$ - \$ -	\$ - \$ \$ - \$	
Capital Income Trade In Vehicle - Governance Total Capital Income	EMWS	40401.0105		\$ - \$ -	\$ - \$ \$ - \$	
OVERHEADS - ADMINISTRATION Capital Expenditure Administration Building (PC) - Building Renewal Purchase Vehicle - CEO Purchase Vehicle - EMSD New Computer Software Refurbishment - Lot 337 Martin Street - Council Homes Admin Building - Repaint South Façade Walls / Timberwork Total Capital Expenditure	BLDG SRVR EMWS EMWS EMCS BLDG SRVR BLDG SRVR	50402.0252 50416.0006 50417.0006 50412.0006 51431.0252 50409.0252	Municipal Plant Replacement Reserve Municipal	\$ (5,000) \$ - \$ (55,000) \$ - \$ - \$ (5,030) \$ (65,030)	\$ (50,423) \$ \$ \$ \$ \$ \$ \$ \$ \$ \$ \$ \$ \$ \$ \$ \$ \$ \$ \$	(65,000) - - (26,178) (3,030)
Capital Income Transfers from Reserve Funds Trade In Vehicle - CEO Trade In Vehicle - EMSD Total Capital Income TOTAL GOVERNANCE AND ADMIN. CAPITAL EXPENSES TOTAL GOVERNANCE AND ADMIN. CAPITAL INCOME	EMCS EMWS EMWS	40415.0486 40416.0105 40417.0105		\$ - \$ 20,000 \$ 20,000 \$ (65,030) \$ 20,000	\$ 11,091 \$ \$ (60,532) \$	20,000 20,000 20,000

CAPITAL WORKS PROGRAM

	Responsible Officer	Account Number	Source of Funds	2019/20 Budget		2018/19 Actual		2018/19 Budget
PROGRAM 5 - LAW, ORDER & PUBLIC SAFETY								
FIRE PREVENTION - COUNCIL Capital Expenditure Purchase Vehicle - CESM Total Capital Expenditure	EMWS	50520.0006		\$ \$		- -	\$ \$	-
Capital Income Trade In Vehicle - CESM Total Capital Income	EMWS	40520.0105		\$ \$		- 5 -	\$ \$	- -
ANIMAL CONTROL Capital Expenditure Purchase Vehicle - Ranger Total Capital Expenditure	EMWS	50511.0006		\$ \$		\$ (40,673) \$ (40,673)		(38,000) (38,000)
Capital Income Trade In Vehicle - Ranger Total Capital Income	EMWS	40511.0105		Φ		\$ 14,545 \$ 14,545		15,000 15,000
TOTAL LAW, ORDER AND PUBLIC SAFETY CAPITAL EXPENSE TOTAL LAW, ORDER AND PUBLIC SAFETY CAPITAL INCOME				\$ \$		\$ (40,673) \$ 14,545		(38,000) 15,000

Responsible Officer	Account Number	Source of Funds	2019/20 Budget	2018/19 Actual	2018/19 Budget
BLDG SRVR BLDG SRVR	50550.0252 51771.0252	Plantagenet Medical Centre Reserve	, , ,		\$ (30,000)
EMCS	40724.0486				
ACCOUNTANT	40822.0328		\$ 128,373 \$ -	\$ 123,777 \$ \$ - 5	\$ 123,777 \$ -
	Officer BLDG SRVR BLDG SRVR	Officer Number BLDG SRVR 50550.0252 BLDG SRVR 51771.0252 EMCS 40724.0486	Officer Number Funds BLDG SRVR 50550.0252 BLDG SRVR 51771.0252 Plantagenet Medical Centre Reserve EMCS 40724.0486	Officer Number Funds Budget BLDG SRVR BLDG SRVR 50550.0252 51771.0252 Plantagenet Medical Centre Reserve \$ - \$ (420,918) \$ (420,918) EMCS 40724.0486 \$ 420,918 \$ 420,918 ACCOUNTANT 40822.0328 \$ 128,373 \$ 128,373 \$ -	Officer Number Funds Budget Actual BLDG SRVR BLDG SRVR 50550.0252 51771.0252 Plantagenet Medical Centre Reserve \$ (420,918) \$ (420,918) \$ (9,082) \$ (9,082) EMCS 40724.0486 \$ 420,918 \$ 420,918 \$ 9,082 \$ 9,082 \$ (420,918) \$ 420,918 \$ (9,082) \$ 9,082 \$ (420,918) \$ 128,373 \$ (9,082) \$ 9,082 \$ 128,373 \$ 128,373 \$ 123,777 \$ 123,777 \$ - \$ - \$

	Responsible Officer	Account Number	Source of Funds	2019/20 Budget	2018/19 Actual	2018/19 Budget
PROGRAM 10 - COMMUNITY AMENITIES						
WASTE DISPOSAL SITES Capital Expenditure Porongurup Trf Station – Capping, Ripping and Mounding O'Neill Road Landfill Site - Recycled Oil Receptacle and Shed Cover Kamballup Transfer Station - Infrastructure Total Capital Expenditure	EMWS EMWS EMWS	51683.0252 51687.0252 51772.0252	Municipal Municipal Municipal	\$ (12,658) \$ (15,000) \$ (16,250) \$ (43,908)	\$ - \$ -	\$ (12,658) \$ - \$ - \$ (12,658)
Capital Income Transfers from Reserve Funds Total Capital Income	EMCS	41001.0486		\$ - \$ -	\$ - \$ -	\$ - \$ -
TOWN PLANNING Capital Expenditure Purchase Vehicle - Planning Officer Total Capital Expenditure	EMWS	51013.0006		\$ - \$ -	\$ - \$ -	\$ - \$ -
Capital Income Trade In Vehicle - Planning Officer Total Capital Income	EMWS	41012.0105		\$ - \$ -	\$ - \$ -	\$ - \$ -
OTHER COMMUNITY AMENITIES Capital Expenditure CCTV - Upgrade Wilson Park Toilets - Upgrade Total Capital Expenditure	EMSD BLDG SRVR	51485.0006 51773.0252	Municipal Municipal	\$ (18,543) \$ (14,000) \$ (32,543)	\$ -	\$ (18,543) \$ - \$ (18,543)
TOTAL COMMUNITY AMENITIES CAPITAL EXPENSES TOTAL COMMUNITY AMENITIES CAPITAL INCOME				\$ (76,451) \$ -	\$ - \$ -	\$ (31,201) \$ -

	Responsible Officer	Account Number	Source of Funds	2019/20 Budget	2018/19 Actual	2018/19 Budget
PROGRAM 11 - RECREATION & CULTURE						
PUBLIC HALLS & CIVIC CENTRES Capital Expenditure Halls (PC) - Building Renewal Lesser Hall - Repair Termite Damage Kendenup Hall - Upgrade Playground & Reticulation Narrikup Hall - Repaint Exterior Total Capital Expenditure	BLDG SRVR BLDG SRVR EMWS BLDG SRVR	51406.0252 51728.0252 51774.0252 51775.0252	Municipal Municipal Municipal Municipal	\$ (5,000) \$ (3,661) \$ (25,000) \$ (14,000) \$ (47,661)	\$ (3,979) \$ \$ - \$ \$ -	\$ (7,640) \$ - \$ -
Capital Income Transfers from Reserve Funds Total Capital Income	EMCS	41017.0486		\$ - \$ -	\$ - 5	\$ - \$ -
MOUNT BARKER SWIMMING POOL Capital Expenditure Swimming Pool (PC) - Building Renewal Swimming Pool Refurbishment Replace Swimming Pool Blanket Covers Total Capital Expenditure	EMSD POOL MGR POOL MGR	51407.0252 51694.0252 51776.0006	Municipal Municipal	\$ (2,500) \$ - \$ (18,000) \$ (20,500)	\$ (1,236) \$ \$ -	\$ (5,000) \$ -
Capital Income Transfers from Reserve Funds Total Capital Income	EMCS	41020.0486		\$ - \$ -		\$ 5,000 \$ 5,000
REC.CENTRE Capital Expenditure Gym Equipment Total Capital Expenditure	REC CTR MGR	51111.0006	Municipal	\$ (5,000) \$ (5,000)		\$ (5,000) \$ (5,000)

	Responsible Officer	Account Number	Source of Funds	2019/20 Budget	2018/19 Actual	2018/19 Budget
PARKS & RECREATION GROUNDS						
Capital Expenditure						
Stage 2 War Memorial and We Remember Them Walk	EMSD	51511.0251		\$ -	\$ (670)	\$ (2,000)
Frost Park - Pavilion Upgrade	BLDG SRVR	51691.0251	Municipal	\$ (55,436)	\$ (72,415)	\$ (101,851)
Sounness Park Changerooms - Wall Tiles	BLDG SRVR	51689.0251		\$ -	\$ (4,730)	\$ (4,417)
Sounness Park - Equipment Shed	BLDG SRVR	51690.0251		\$ -	\$ -	\$ (20,000)
Mount Barker Skate Park - Youth Precinct	EMSD	51700.0251		\$ -	\$ (419)	\$ -
Mount Barker Skate Park Repairs	EMSD	51141.0251		\$ -	\$ (50,252)	\$ (53,000)
Mount Barker Tennis Club - Verandah Posts	BLDG SRVR	51729.0251		\$ -	\$ (3,760)	\$ (6,000)
Sounness Park - Hockey Score Board	BLDG SRVR	51770.0251	Municipal	\$ (20,000)	\$ -	\$ (20,000)
Water Transfer - Lot 81 Dam to Sounness Park (via Frost Park)	EMWS	51777.0251	Major Projects and Renewals Reserve	\$ (80,000)	\$ -	\$ -
Bonnyup Park - New Playground	EMWS	51778.0251	Municipal	\$ (25,000)	\$ -	\$ -
Total Capital Expenditure				\$ (180,436)	\$ (132,246)	\$ (207,268)
Capital Income						
Transfers from Reserve Funds	EMCS	41127.0486		\$ 80,000	\$ 85,054	\$ 106,000
Grants - War Memorial and We Remember Them Walk	EMSD	41120.0489		\$ -	\$ 670	\$ 2,000
Transfers from Trust Funds - POS	EMCS	41122.0243		\$ 45,000	\$ -	\$ 45,000
Mount Barker Skate Park Insurance Claim	EMSD	41123.0202		\$ -	\$ 46,574	\$ 49,000
Contributions - Parks and Recreation Grounds	EMSD	41125.0200		\$ -	\$ -	\$ 7,000
Total Capital Income				\$ 125,000	\$ 132,298	\$ 209,000
LIBRARY SERVICES						
Capital Expenditure						
Library - Shift Counter and Replace Carpet Tiles	EMSD	51779.0252	Municipal	\$ (14,000)	\$ -	\$ -
Total Capital Expenditure	205	0.770.0202	Mulliopal	\$ (14,000)		\$ -
. The Table Table Control of				(14,000)	*	₩

	Responsible Officer	Account Number	Source of Funds	2019/20 Budget	2018/19 Actual	2018/19 Budget
OTHER RECREATION & CULTURE (Community Resource Centre, M Capital Expenditure	litchell House, Police	Station Museur	n)			
Recreation & Cultural Buildings (PC) - Building Renewal	BLDG SRVR	50407.0252	Municipal	\$ (5,000)	\$ (2,315)	\$ (10,000)
Museum Complex - Replace Shingle Roofs	BLDG SRVR	51535.0252	Museum Complex Shingle Roof Reserve	\$ (5,000)	\$ (2,909)	\$ -
Community Resource Centre - New Eaves to Rear of Building	BLDG SRVR	50433.0252		\$ -	\$ (8,470)	\$ (4,500)
Mitchell House - Replace Timber Windows	BLDG SRVR	51730.0252		\$ (31,121)	\$ (8,879)	\$ (40,000)
Museum Complex - Archive Repository	BLDG SRVR	51780.0252	Municipal & Contributions (Historical Soc)	\$ (135,000)	-	\$ -
Community Resource Centre - Replace Box Gutters & Walkway	BLDG SRVR	51781.0252	Municipal	\$ (45,000)	\$ -	\$ -
Total Capital Expenditure				\$ (221,121)	\$ (22,573)	\$ (54,500)
Capital Income						
Grants & Contributions - Other Recreation & Culture	EMCS	41130.0450		\$ 85,000	\$ -	\$ -
Transfers from Reserve Funds	EMCS	41131.0486		\$ 5,000	\$ 2,909	\$ -
Total Capital Income				\$ 90,000	\$ 2,909	\$ -
TOTAL RECREATION AND CULTURE CAPITAL EXPENSES TOTAL RECREATION AND CULTURE CAPITAL INCOME				\$ (488,718) \$ 215,000	, , ,	\$ (286,908) \$ 214,000

	Responsible Officer	Account Number	Source of Funds		2019/20 Budget		2018/19 Actual		2018/19 Budget
PROGRAM 12 - TRANSPORT									
ROAD CONSTRUCTION Capital Expenditure									
Regional Road Group									
Porongurup Road - SLK 3.99 to 8.94	EMWS	51731.0250		\$	-	\$	(172,934)	\$	(172,934)
Porongurup Road - SLK 0.00 - 3.98	EMWS	51768.0250		\$	-	\$	(49,239)	\$	(40,897)
Settlement Road - SLK 4.71 to 10.40	EMWS	51732.0250		\$	-	\$	(235,318)	\$	(232,696)
Settlement Road - SLK 10.41 - 14.8	EMWS	51767.0250		\$	-	\$	(189,578)	\$	(205,634)
Poorarecup Road - SLK 1.16 to 8.45	EMWS	51733.0250		\$	-	\$	(180,968)	\$	(184,384)
Spencer Road - SLK 0.00 to 5.24	EMWS	51782.0250	RRG, Municipal	\$	(252,240)	\$	-	\$	-
				\$	(252,240)	\$	(828,037)	\$	(836,545)
Blackspot (Federal)									
Lake Matilda Rd - Red Gum Pass Road - Intersection	EMWS	51654.0250	Federal Blackspot, Municipal	\$	(84,560)		(6,460)		(91,020)
				\$	(84,560)	\$	(6,460)	\$	(91,020)
Blackspot (State)									
Woogenellup Road Floodway	EMWS	51705.0250		\$	-	\$	(9,062)		(114,762)
Pile Road - Intersection with Muir Hwy	EMWS	51734.0250	State Blackspot, Municipal	\$	(23,203)		(16,616)		(39,819)
A " B . F "				\$	(23,203)	\$	(25,678)	\$	(154,581)
Commodity Route Funding		E470E 00E0		•			(000.050)	•	(004.44.4)
Eulup Manurup Road	EMWS	51735.0250		\$	-	\$	(209,656)		(204,414)
Watermans Road	EMWS	51736.0250	ODE Musicipal	\$	(000 700)	\$	(172,511)	\$	(173,938)
Woogenellup Road - SLK 0.00 - 5.89	EMWS	51783.0250	CRF, Municipal	\$	(228,700)		-	Ф	-
Chillinup Road - SLK 0 - 7.87	EMWS	51784.0250	CRF, Municipal	\$	(452,870)		-	Ф	-
Mallawillup Road - SLK 0.00 to 16.08 and SLK 16.09 to 27.54	EMWS	51785.0250	CRF, Municipal	\$	(403,315)		- (000 40 7)	Ф	- (070 050)
				\$	(1,084,885)	Ф	(382,167)	Ф	(378,352)

	Responsible Officer	Account Number	Source of Funds	2019/20 Budget	2018/19 Actual	2018/19 Budget
	Officer	Number	Fullus	Duuget	Actual	Duaget
Roads to Recovery						
Coopers Road	EMWS	51737.0250		\$ -	\$ (34,097)	\$ (31,377)
Millinup Road	EMWS	51738.0250		\$ -	\$ (137,407)	\$ (137,401)
Montem Street	EMWS	51739.0250		\$ -	\$ (39,067)	\$ (50,598)
Road Replenishment - Boyup Road - SLK 0.00 to 13.71	EMWS	51740.0250		\$ -	\$ (51,160)	\$ (30,919)
Road Replenishment - Sturdee Road - SLK 0.00 to 10.72	EMWS	51762.0250		\$ -	\$ (38,879)	\$ (24,699)
Road Replenishment - Jackson Road - SLK 0.00 to 6.06	EMWS	51763.0250		\$ -	\$ (29,518)	\$ (13,117)
Road Replenishment - Nornalup Road - SLK 0.00 to 8.18	EMWS	51764.0250		\$ -	\$ (23,274)	\$ (22,015)
Lake Matilda Road - SLK 0.00 to 2.23	EMWS	51760.0250		\$ -	\$ (234,833)	\$ (253,564)
Surrey Downs Road SLK 0.00 to 1.22	EMWS	51761.0250		\$ -	\$ (108,549)	\$ (129,541)
Muir Street - SLK 0.00 - 0.758	EMWS	51769.0250		\$ -	\$ (29,014)	\$ (36,028)
Mount Barker Road - SLK 4.05 to 5.93	EMWS	51786.0250	RTR	\$ (273,270)	\$ -	\$ -
Mount Barker Road - SLK 0.745 - 4.05	EMWS	51787.0250	RTR	\$ (106,193)	\$ -	\$ -
Hannan Way - SLK 0.74 - 1.27	EMWS	51788.0250	RTR	\$ (96,900)	\$ -	\$ -
Pile Road - Total length	EMWS	51789.0250	RTR	\$ (85,000)	\$ -	\$ -
				\$ (561,363)	\$ (725,798)	\$ (729,259)

CAPITAL WORKS PROGRAM

	Responsible Officer	Account Number	Source of Funds		2019/20 Budget	018/19 Actual	2018/19 Budget
Own Resources							
Pre Construction Future Works	EMWS	51201.0250	Municipal	\$	(30,000)	\$ (25,868) \$	(30,000)
Drainage Construction	EMWS	51202.0250	Municipal	\$	(40,000)	(16,812) \$	(40,000)
Footpath and Bike Path Construction	EMWS	51203.0250	Municipal	\$	(50,000)	(58,187) \$	(70,000)
Roadworks - Minor Renewal	EMWS	51276.0250	Municipal	\$	(250,000)	(218,174) \$	(250,000)
Road Replenishment Sealing	EMWS	51790.0250	Municipal	\$	(45,000)	- \$	-
Reseal Rural and Townsite Roads	EMWS	51741.0250	Municipal	\$	(150,000)	\$ (182,214) \$	(231,062)
Langton Road - Lowood Road to Marmion Street	EMWS	51606.0250	·	\$		\$ (57,057) \$	(35,639)
Stothard Road - SLK 0.00 to 2.19	EMWS	51742.0250		\$	-	\$ (37,684) \$	(45,000)
Thomas Street - SLK 0.00 to 0.30	EMWS	51743.0250		\$	-	\$ (873) \$	(10,000)
Wragg Road - SLK 1.75 to 6.44	EMWS	51744.0250		\$	-	\$ (22,809) \$	(25,700)
Albany Highway - SLK 356.20 to 356.59	EMWS	51745.0250		\$	-	\$ (37,200) \$	(56,710)
Lord Street - SLK 0.00 to 0.139	EMWS	51746.0250		\$	-	\$ (6,178) \$	(10,800)
Marion Street - SLK 0.00 to 0.56	EMWS	51747.0250		\$	-	\$ (19,929) \$	(35,000)
Mount Barker Road - SLK 0.075 to 0.735	EMWS	51748.0250		\$	-	\$ (28,081) \$	(35,000)
Kwornicup Road - SLK 8.65 to 9.91	EMWS	51749.0250		\$	-	\$ (41,082) \$	(55,000)
Mallawillup Road - SLK 0.00 to 16.08	EMWS	51750.0250		\$	-	\$ (132,030) \$	(132,850)
Hassell Avenue - SLK 0.45 to 0.62	EMWS	51751.0250		\$	-	\$ - \$	(5,000)
Pooreracup Road - SLK 0.83 to 1.23	EMWS	51752.0250		\$	-	\$ (59,816) \$	(72,100)
Albany Highway/Woogenellup Road - Roundabout	EMWS	51753.0250		\$	-	\$ (460) \$	(20,000)
O'Neill Road - SLK 1.55 to 1.72	EMWS	51791.0250	Municipal	\$	(65,000)	\$ - \$	-
Sounness Park - Internal roads	EMWS	51792.0250	Municipal	\$	(59,290)	\$ - \$	-
Harvey Road - SLK 0.00 to 0.46	EMWS	51793.0250	Municipal	\$	(25,000)	- \$	-
Hassell Ave - SLK 0.0 to 0.576	EMWS	51794.0250	Municipal	\$	(48,250)	- \$	-
Wilson Road - SLK 0 - 2.35 (west of Craddock Road)	EMWS	51795.0250	Municipal	\$	(328,855)	\$ - \$	-
Hassell Ave Footpaths - Beverley Road to De Garis Road (325m)	EMWS	51796.0250	Municipal	\$	(31,000)	- \$	-
Narpund Road / Hassell St drainage project	EMWS	51797.0250	Municipal	\$	(268,625)	- \$	-
Langton Road - Reseal - SLK 0.217 - 1.28	EMWS	51798.0250	Municipal	\$	(58,500)	- \$	-
Langton Road - Islands & Planters - SLK 0.00 - 0.22	EMWS	51799.0250	Municipal	\$	(16,000)	- \$	-
St Werburghs Road - SLK 0.29 to 4.31	EMWS	51800.0250	Municipal	\$	(75,000)	- \$	-
Total Capital Expenditure				\$ \$	(1,540,520) (3,546,771)	(944,454) \$ (2,912,594) \$	(1,159,861) (3,349,618)

	Responsible Officer	Account Number	Source of Funds	2019/20 Budget	2018/19 Actual	2018/19 Budget
Capital Income						
Contributions to Roadworks	EMWS	41205.0197		\$ -	\$ -	\$ -
Direct Road Grants - Black Spot Funding	EMWS	41201.0008		\$ 34,212	\$ (17,098)	\$ 44,830
Direct Road Grants - Roads to Recovery Grants	EMWS	41201.0204		\$ 561,363	\$ 443,787	\$ 443,789
Direct Road Grants - Commodity Route Grants	EMWS	41201.0205		\$ 1,084,885	\$ 154,600	\$ 252,235
Direct Road Grants - Regional Road Group Grants	EMWS	41201.0207		\$ 168,160	\$ 525,996	\$ 557,697
Total Capital Income				\$ 1,848,620	\$ 1,107,285	\$ 1,298,551
TOTAL TRANSPORT CAPITAL EXPENSES				\$ (3,546,771)	\$ (2,912,594)	\$ (3,349,618)
TOTAL TRANSPORT CAPITAL INCOME				\$ 1,848,620	\$ 1,107,285	\$ 1,298,551


	Responsible Officer	Account Number	Source of Funds	2019/20 Budget	2018/19 Actual	2018/19 Budget
PROGRAM 13 - ECONOMIC SERVICES						
BUILDING CONTROL Capital Expenditure Purchase Vehicle - Principal Bldg Surveyor Purchase Vehicle - Building Maintenance Officer Purchase Vehicle - Cleaner Total Capital Expenditure	EMWS EMWS EMWS	51311.0006 51314.0006 51315.0006		\$ - \$ - \$ -	\$ - \$ \$ (40,673) \$ \$ - \$ \$ (40,673) \$	(38,000) (38,000)
Capital Income Trade In Vehicle - Principal Bldg Surveyor Trade In Vehicle - Building Maintenance Officer Trade In Vehicle - Cleaner Transfers from Trust Funds Total Capital Income	EMWS EMWS EMWS EMCS	41311.0105 41314.0105 41315.0105 41316.0243		\$ 5 5 5 5 5 5 5 5 5 5 5 5 5 5 5 5 5 5 5	\$ - \$ \$ 8,182 \$ \$ - \$ \$ 8,182 \$	5 - 5 18,000 6 - 7 - 8 18,000

	Responsible Officer	Account Number	Source of Funds	2019/20 Budget	2018/19 Actual	2018/19 Budget
CATTLE SALEYARDS						
Capital Expenditure						
Purchase Vehicle - Saleyards Manager	EMWS	51323.0006		\$ -	\$ -	\$ -
Outloading Ramp Bugle Modification	SALEYARDS MGR	51538.0253	Saleyards Reserve	\$ (17,000)		,
Bitumen Repairs	EMWS	51585.0253		\$ -	\$ (18,211)	
Additional Water Source	SALEYARDS MGR	51587.0253		\$ -	\$ (1,414)	
New Irrigator	SALEYARDS MGR	51643.0006		\$ -	-	\$ (10,000)
Transfer Aerators to Pond 2	SALEYARDS MGR	51696.0253		\$ -	\$ -	\$ -
Light Tower Light Replacement (Receivals)	SALEYARDS MGR	51721.0253		\$ -	\$ (8,418)	
Long Wand and Data Logger	SALEYARDS MGR	51722.0006	Saleyards Reserve	\$ (7,000)		\$ (7,000)
Aeration Ponds - Waste Water Treatment System Modifications	SALEYARDS MGR	51754.0253	Saleyards Reserve	\$ (50,000)		\$ (5,000)
Painting of Galvanised Elements - Roof and Walkways	SALEYARDS MGR	51755.0253	Saleyards Reserve	\$ (28,001)		\$ (23,000)
Diesel Motor - Irrigation Pump	SALEYARDS MGR	51756.0253	Saleyards Reserve	\$ (6,500)		\$ (5,000)
Alies Scanner - Service	SALEYARDS MGR	51757.0253		\$ -	\$ (5,536)	
New Receival Ramp	SALEYARDS MGR	51758.0253		\$ -	\$ (126,456)	
Repair Washdown Pumps	SALEYARDS MGR	51766.0253		\$ -	\$ (7,800)	
2nd hand skidsteer loader	SALEYARDS MGR	51801.0006	Saleyards Reserve	\$ (40,000)		\$ -
Undercover area - Generator and Lunch Space	SALEYARDS MGR	51802.0253	Saleyards Reserve	\$ (20,000)		\$ -
Pneumatic Ram Replacement	SALEYARDS MGR	51803.0253	Saleyards Reserve	\$ (7,000)		\$ -
Steelwork Modifications (incl Extend Yards and New Gates)	SALEYARDS MGR	51804.0253	Saleyards Reserve	\$ (14,000)		\$ -
Reticulation - Lawn area	SALEYARDS MGR	51805.0253	Saleyards Reserve	\$ (6,000)		\$ -
Total Capital Expenditure				\$ (195,501)	\$ (202,480)	\$ (291,186)
Capital Income						
Trade In Vehicle - Saleyards Manager	EMWS	41322.0105		\$ -	\$ -	\$ -
Transfers from Reserve Funds	EMCS	41326.0486		\$ 195,501	\$ 202,480	\$ 291,186
Total Capital Income				\$ 195,501	\$ 202,480	\$ 291,186
OTHER ECONOMIC SERVICES Capital Expenditure						
Standpipe Controller Upgrades	EMCS	51340.0358		\$ -	\$ -	\$ -
Total Capital Expenditure	LWOO	31040.0000		\$ -	\$ -	\$ -
				Ψ -	- ·	Ψ -
Capital Income						
Transfers from Reserve Funds	EMCS	41351.0486		\$ -	-	\$ -
Total Capital Income				\$ -	\$ -	\$ -
TOTAL ECONOMIC SERVICES CAPITAL EXPENSES				\$ (195,501)		
TOTAL ECONOMIC SERVICES CAPITAL INCOME				\$ 195,501	\$ 210,662	\$ 309,186


	Responsible Officer	Account Number	Source of Funds	2019/20 Budget	2018/19 Actual	2018/19 Budget
PROGRAM 14 - OTHER PROPERTY & SERVICES						
PUBLIC WORKS OVERHEADS						
Capital Expenditure						
Depot - Building Renewal	EMWS	51561.0254	Municipal	\$ (10,000)		
Robotic Total Surveying Station	EMWS	51759.0006		\$ -	\$ (34,725) \$, ,
Locator - Utilities & Services	EMWS	51806.0006	Municipal	\$ (7,000)		
Total Capital Expenditure				\$ (17,000)	\$ (36,785) \$	(40,000)
PLANT OPERATION COSTS						
Capital Expenditure Heavy Plant Replacement Program	EMWS	51411.0006	Plant Replacement Reserve	\$ (400,000)	\$ (583,507) \$	(936,234)
Works Vehicles / Minor Plant Replacement Program	EMWS	51412.0006	Plant Replacement Reserve	\$ (400,000)		, , ,
Total Capital Expenditure	EIVIVVO	31412.0000	Flant Replacement Reserve	\$ (544,000)		
Total Capital Experiulture				\$ (544,000)	ъ (155,461) ъ	(1,144,404)
Capital Income						
Trade In Heavy Plant	EMWS	41411.0105		\$ 75,000	\$ 108,909 \$	226,909
Trade In Works Vehicles / Minor Plant	EMWS	41412.0105		\$ 37,000	\$ 57,055 \$	72,500
Transfers from Reserve Funds	EMCS	41413.0486		\$ 432,000	\$ 687,474 \$	933,075
Total Capital Income				\$ 544,000	\$ 853,438 \$	1,232,484
TOTAL OTHER PROPERTY AND SERVICE CAPITAL EXPENSES				\$ (561,000)	\$ (792,272) \$	(1,184,484)
TOTAL OTHER PROPERTY AND SERVICE CAPITAL INCOME				\$ 544,000		• • • • • • • •
TOTAL CAPITAL EXPENSES				\$ (5,354,389)	\$ (4,221,549) \$	(5,360,605)
TOTAL CAPITAL INCOME				\$ 3,372,412		3,242,997







Information Notes



Information Notes

16 ELECTED MEMBERS' ALLOWANCES

Each Elected Member is entitled to claim the following fees, expenses and allowances in accordance with Section 5.98, 5.99 and 5.99A of the Local Government Act (LGA) 1995 and the WA Salaries and Allowances Tribunal determination.

SITTING FEES

Paid for attendance at Council and Committee meetings

Annual Attendance Fee - Section 5.99 LGA Shire President 15,450 Annual Attendance Fee - Section 5.99 LGA Councillor 8,250

MILEAGE REIMBURSEMENT

Reimbursement paid based on distance travelled to perform Council duties in accordance with Council Policy CE/CS/1 - Section 5.98 LGA

SHIRE PRESIDENT'S ALLOWANCE

Paid to the Shire President in recognition of the additional costs associated with this position.

Per Annum - Section 5.98(5) LGA 1995 6,790

DEPUTY SHIRE PRESIDENT'S ALLOWANCE

Paid to the Deputy Shire President in recognition of the additional costs associated with this position.

Per Annum - Section 5.98A LGA 1995 1,698

INFORMATION AND COMMUNICATION TECHNOLOGY ALLOWANCE

Provision of allowance for I.T. and communications equipment associated with access to electronic documentation. Also, reimbursement of service & equipment charges for the provision of a telephone and facsimile at each Councillor's residence - Section 5.99A LGA 1995 2,000

CHILD CARE

Reimbursement up to a maximum of \$10 per hour whilst attending meetings - Section 5.98 LGA 1995

ANNUAL EXPENSE SUMMARY

Sitting Fees - Council Meetings President's Allowance Deputy President's Allowance Information and Communication Technology Allowance Travelling Expenses **TOTAL**

2019/20 Budget			2018/19 Actual	2018/19 Budget
	\$		\$	\$
\$	(81,450)	\$	(80,370)	\$ (80,370)
\$	(6,790)	\$	(6,700)	\$ (6,700)
\$	(1,698)	\$	(1,675)	\$ (1,675)
\$	(20,000)	\$	(19,267)	\$ (20,000)
\$	(2,000)	\$	(961)	\$ (1,995)
\$	(111,938)	\$	(108,973)	\$ (110,740)

17. PLANT REPLACEMENT PROGRAM

	Plant No.	Rego	Budget Price	Budget Trade in	Budget Net Cost	Plant Description (Disposal)	Net Book Value	Profit on Sale	Loss on Sale
Passenger Vehicles			\$	\$	\$		\$	\$	\$
Governance									
Executive Manager Strategic Development	1126	PL12641	(55,000)	20,000	(35,000)	Holden RG Colorado 4x4 Crew Cab	34,444		(14,444)
Public Works Overheads									
Traffic Controllers (LV48)	1123	PL12480	(45,000)	8,500	(36,500)	Mazda Bravo Ute 4x4	4,526	3,975	
Mechanic (LV45)	1111	PL11996	(45,000)	8,500	(36,500)	Mitsubishi Triton Single Cab Utility	5,468	3,032	
Works Vehicle - Hyundai I30 or similar (LV31)	1119	PL12380	(25,000)	20,000	(5,000)	Isuzu LST MUX 4x4 Wagon	21,325		(1,325)
Heavy Plant									
Skid Steer Loader (L13)	2015	PL041	(95,000)	15,000	(80,000)	CAT 226B2AC Skid Steer Loader	5,055	9,946	
Medium (4x2) Truck (T2)	2537	PL08	(150,000)	25,000	(125,000)	Isuzu FVR 1000 Medium (4x2) Truck	49,763		(24,763)
Crew Cab (T5)	2539	PL012	(155,000)	35,000	(120,000)	Isuzu NPR 250/300 Crew Cab	24,644	10,356	
Minor Plant									
Hiab Mounted Crane (1.2T electric / hydraulic)	New		(23,000)	0	(23,000)		N/A		
Purpose Built Post Hole Digger	New		(6,000)	0	(6,000)		N/A		
			(599,000)	132,000	(467,000)		145,224	27,308	(40,532)

18. ROAD CONSTRUCTION AND MAINTENANCE PROGRAM

TOTAL BLACK SPOT (FEDERAL)		JOB NO.	ROAD NAME	LOCALITY	SECTION	DESCRIPTION OF WORK	R2R	BLACKSPOT	RRG	COMMODITY	CARRIED FORWARD	COUNCIL	TOTAL BUDGET	COMMENTS
Total BLACK \$POT (Fisters) \$1,000		51782.0250	Spencer Road	Narrikup		Second coat seal			168,160			84,080	252,240	
TOTAL BLACK SPOT FEDERAL		1			(or rically ricad)	TOTAL REGIONAL ROAD GROUP	0	0	168,160	0	0	84,080	252,240	
TOTAL BLACK SPOT FEDERAL		51654 0250	Lake Matilda Rd / Red Gum Pass Rd	Kendeniin	Intersection	Realign and improve intersection					84 560		84 560	Carry Forwar
\$179,000 Commonth Florest Fl	lack Spot (Federal)										5 1,511		2.,222	201
Page Page						TOTAL BLACK SPOT (FEDERAL)	0	0	0	0	84,560	0	84,560	
1783.050	Black Spot (State)	51734.0250	Pile Road - intersection with Muir Hwy	Forest Hill	Intersection	Improve intersection					28,945		23,203	Carry Forwa 201
## ST78 0000 Omlines Road ## ST78 0000 Omlines Road ## Perlip						TOTAL BLACK SPOT (STATE)	0	0	0	0	28,945	0	23,203	
\$778.000 \$778		51783.0250	Woogenellup Road	Woogenellup	SLK 0.00 - 5.89	Stabilise sections				228,700			228,700	
ST/86/0250 Mallawhile, Road Parlies SK x 0.00 in 6.08 The supplication of Record Includes Improve distinct property of the ST/86/0250 Mount Barker Record Mount Ba	Commodity Douts			Takalarup	SLK 0 - 7.87	Re-seal, shoulder repairs, mulching				452,870			452,870	
STYPE (1995) Nour Barker Road Nourt Bark	Johnnoully Roule	51785.0250		Perillup						403,315			403,315	
STREET COST Mourt Barker Road Mourt Barker Road Mourt Barker Nat Oct Act						TOTAL COMMODITY ROUTE FUNDING	0	0	0	1,084,885	0	0	1,084,885	
STREET CORNER Mount Edward Read Mount Barbare Mount Ba		51786.0250	Mount Barker Road	Mount Barker		New seal, cement stabilise sections and improve drainage	273,270						273,270	
\$1788.000 Horsen Way Number STR0.000 File Road Forest Hill / Derhadser Total length Improve distange, concept general feature port to planned reseal \$5,000 \$65,000		51787.0250	Mount Barker Road	Mount Barker		Re-seal single coat, cement stabilise fraving edges.	106.193						106.193	
## STREAM Forest Hall Derbarker Total largin Improve drainage, corned psewment failures prior to planned reseal \$5,000 \$6,000 \$61,365 \$ **TOTAL ROADS TO RECOVERY*** 551,365 0 0 0 0 0 0 0 0 0 561,365 **TOTAL ROADS TO RECOVERY**** 551,365 0 0 0 0 0 0 0 0 0 561,365 **TOTAL ROADS TO RECOVERY*** 551,365 0 0 0 0 0 0 0 0 0 561,365 **TOTAL ROADS TO RECOVERY*** 551,365 0 0 0 0 0 0 0 0 0 0 561,365 **TOTAL ROADS TO RECOVERY*** 551,365 0 0 0 0 0 0 0 0 0 0 0 0 0 0 0 0 0 0	loads to Recovery													
ST0110200 Per Construction Future Works Mount Barker Various Locations Improvements & Extensions		51789.0250	Pile Road	Forest Hill / Denbarker	Total length		85,000						85,000	
				•			561,363	0	0	0	0	0	561,363	
S100.055 Toolpath and Bike Path Constitution Mourt Barker Various Locations Improvements & Extensions S1790.055 Noad-Review More Reveal Various Locations Various Locati		51201.0250	Pre Construction Future Works	Mount Barker	Various Locations	Improvements & Extensions						30,000	30,000	
		51202.0250	Drainage Construction	Various	Various Locations	Improvements & Extensions						40,000	40,000	
S1790,0250 Road Repellembment Sealing Various Various Locations As required following inspections, use for sealing if required S1740,0250 Road Repellembment Sealing Various Various Locations Various Locatio		51203.0250	Footpath and Bike Path Construction	Mount Barker	Various Locations	Improvements & Extensions						50,000	50,000	
Stript 1000 Passel Rural and Townste Roads Various Various Locations Various		51276.0250	Roadworks - Minor Renewal	Various	Various Locations	Various Renewal Works						250,000	250,000	
Stript (250) Overline Read Mourt Barker Stript (250) Sourcess Park Mourt Barker Internationals Seal to 70 mouth Stript (250) Sourcess Park Stript (250) Stript (250) Sourcess Park Stript (25				Various	Various Locations	As required following inspections, use for sealing if required						45.000	45,000	
Seed to 7 Jan String 20250 Sourness Park Mount Barker Internal roads Seed to 7 Jan width STR 2007 String 2025 Harvey Road Forest Hill SLK 0.00 to 0.46 Skp re-sheet first 400m along swamp, replace culverts with boxes, Skp re-sheet first 400m along swamp, replace culverts with boxes, Skp re-sheet first 400m along swamp, replace culverts with boxes, Skp re-sheet first 400m along swamp, replace culverts with boxes, Skp re-sheet first 400m along swamp, replace culverts with boxes, Skp re-sheet first 400m along swamp, replace culverts with boxes, Skp re-sheet first 400m along swamp, replace culverts with boxes, Skp re-sheet first 400m along swamp, replace culverts with boxes, Skp re-sheet first 400m along swamp, replace culverts with boxes, Skp re-sheet first 400m along swamp, replace culverts with boxes, Skp re-sheet first 400m along swamp, replace culverts with boxes, Skp re-sheet first 400m along swamp, replace culverts with boxes, Skp re-sheet first 400m along swamp, replace culverts with boxes, Skp re-sheet first 400m along swamp, replace culverts with boxes, Skp re-sheet first 400m along swamp, replace culverts with boxes, Skp re-sheet first 400m along swamp, replace culverts with boxes, Skp re-sheet first 400m along swamp, replace culverts with boxes, Skp re-sheet first 400m along swamp, replace culverts with boxes, Skp re-sheet first 400m along swamp, replace culverts with boxes, Skp re-sheet first 400m along swamp, replace culverts with boxes, Skp re-sheet first 400m along swamp, replace culverts with boxes, Skp re-sheet first 400m along swamp, replace culverts with boxes, Skp replaced from other programs depending upon haseonurs discovered print on other programs depending upon haseonurs discovered from other programs de		E4744 00E0												
51793.0250 Harvey Road		51/41.0250	Reseal Rural and Townsite Roads	Various	Various Locations									
Down Resources						Cement stabilisation, subsoil drainage and primer coat seal						150,000 65,000	150,000 65,000	
Street S		51791.0250	O'Neill Road	Mount Barker	SLK 1.55 - 1.72 Internal roads							150,000 65,000 59,290	150,000 65,000 59,290	
Funds may be required from other programs depending upon hasencrurse discovery cluirfor works? Sit796.0250 Hasself Ave Footpaths Kendenup Beverley Road to De Garis Road (325m) Remove concrete paving in part and lay apphalt 31,000 31,000 31,000 31,000 31,000 31,000 31,000 31,700 31,700 31,700 31,700 31,700 31,700 31,700 31,700 31,700 31,700 31,000 31,000 31,700		51791.0250 51792.0250 51793.0250	O'Neill Road Sounness Park	Mount Barker Mount Barker	SLK 1.55 - 1.72 Internal roads SLK 0.00 to 0.46	Seal to 7.0m width Skip re-sheet first 400m along swamp, replace culverts with boxes, clean out drains						150,000 65,000 59,290 25,000	150,000 65,000 59,290 25,000	
51796 (2050 Hassell Ave Footpaths Kendenup Beverley Road to De Garis Road (325m) Remove concrete paving in part and lay asphalt 31,000	Own Resources	51791.0250 51792.0250 51793.0250 51794.0250	O'Neill Road Sounness Park Harvey Road	Mount Barker Mount Barker Forest Hill	SLK 1.55 - 1.72 Internal roads SLK 0.00 to 0.46 SLK 0.0 to 0.576 (Beverley Road to Simons Street)	Seal to 7.0m width Skip re-sheet first 400m along swamp, replace culverts with boxes, clean out drains						150,000 65,000 59,290 25,000 48,250	150,000 65,000 59,290 25,000 48,250	
51797.0250 Narpund Road / Hassell St drainage project Mount Barker SLK 0.217 - 1.28 Reseal (-13,000 sqm) S8,500 58,500 58,500 51799.0250 Langton Road Mount Barker SLK 0.217 - 1.28 Reseal (-13,000 sqm) S1,000 S1799.0250 Langton Road Mount Barker SLK 0.22 S1,000	Own Resources	51791.0250 51792.0250 51793.0250 51794.0250	O'Neill Road Sounness Park Harvey Road Hassell Ave	Mount Barker Mount Barker Forest Hill Kendenup	SLK 1.55 - 1.72 Internal roads SLK 0.00 to 0.46 SLK 0.0 to 0.576 (Beverley Road to Simons Street)	Seal to 7.0m width Skip re-sheet first 400m along swamp, replace culverts with boxes, clean out drains Seal, line mark, minor drainage Resheet, upgrade drainage, water bind and new seal (some extra funds may be required from other programs depending upon						150,000 65,000 59,290 25,000 48,250	150,000 65,000 59,290 25,000 48,250	
S1798.0250 Langton Road Mount Barker SLK 0.217 - 1.28 Reseal (-13,000 sgm) S8,500 S8,500 S8,500 S1799.0250 Langton Road Mount Barker SLK 0.227 - 1.28 Islands and planters 0 - 0.22 Islands and pl	Own Resources	51791.0250 51792.0250 51793.0250 51794.0250 51795.0250	O'Neill Road Sounness Park Harvey Road Hassell Ave Wilson Road	Mount Barker Mount Barker Forest Hill Kendenup Mount Barker	SLK 1.55 - 1.72 Internal roads SLK 0.00 to 0.46 SLK 0.0 to 0.576 (Beverley Road to Simons Street) SLK 0 - 2.35 (west of McCook Road)	Seal to 7.0m width Skip re-sheet first 400m along swamp, replace culverts with boxes, clean out drains Seal, line mark, minor drainage Resheet, upgrade drainage, water bind and new seal (some extra funds may be required from other programs depending upon basecourse discovers during works)						150,000 65,000 59,290 25,000 48,250 328,855	150,000 65,000 59,290 25,000 48,250 328,855	
St Werburghs Road Mount Barker SLK 0.293 - 4.308 25,095 sqm, includes Inked to RTR funding	Own Resources	51791.0250 51792.0250 51793.0250 51794.0250 51795.0250 51796.0250	O'Neill Road Sounness Park Harvey Road Hassell Ave Wilson Road Hassell Ave	Mount Barker Mount Barker Forest Hill Kendenup Mount Barker Kendenup	SLK 1.55 - 1.72 Internal roads SLK 0.00 to 0.46 SLK 0.0 to 0.576 (Beverley Road to Simons Street) SLK 0 - 2.35 (west of McCook Road)	Seal to 7.0m width Skip re-sheet first 400m along swamp, replace culverts with boxes, clean out drains Seal, line mark, minor drainage Resheet, upgrade drainage, water bind and new seal (some extra funds may be required from other programs depending upon basencurse discovery during works). Remove concrete paving in part and lay asphalt Improve drainage at Narpund / Hassell intersection through to						150,000 65,000 59,290 25,000 48,250 328,855	150,000 65,000 59,290 25,000 48,250 328,855	
St Werburghs Road Mount Barker SLK 0.293 - 4.308 25,095 sqm, includes Inked to RTR funding Inked to RTR funding Inked to RTR funding Interval to RTR funding I	Own Resources	51791.0250 51792.0250 51793.0250 51794.0250 51795.0250 51796.0250 51797.0250	O'Neill Road Sounness Park Harvey Road Hassell Ave Wilson Road Hassell Ave Footpaths Narpund Road / Hassell St drainage project	Mount Barker Mount Barker Forest Hill Kendenup Mount Barker Kendenup Mount Barker	SLK 1.55 - 1.72 Internal roads SLK 0.00 to 0.46 SLK 0.00 to 0.576 (Beverley Road to Simons Street) SLK 0 - 2.35 (west of McCook Road) Beverley Road to De Garis Road (325m)	Seal to 7.0m width Skip re-sheet first 400m along swamp, replace culverts with boxes, olean out drains Seal, line mark, minor drainage Resheet, upgrade drainage, water bind and new seal (some extra funds may be required from other programs depending upon basecourse, discovers, during works) Remove concrete paving in part and lay asphalt Improve drainage at Narpund / Hassell intersection through to Inposloby St						150,000 65,000 59,290 25,000 48,250 328,855 31,000 268,625	150,000 65,000 59,290 25,000 48,250 328,855 31,000 268,625	
Total Capital Roadworks Total Capital Ro	Own Resources	51791.0250 51792.0250 51793.0250 51793.0250 51794.0250 51796.0250 51797.0250 51798.0250	O'Neill Road Sounness Park Harvey Road Hassell Ave Wilson Road Hassell Ave Footpaths Narpund Road / Hassell St drainage project Langton Road	Mount Barker Mount Barker Forest Hill Kendenup Mount Barker Kendenup Mount Barker Mount Barker Mount Barker	SLK 1.55 - 1.72 Internal roads SLK 0.00 to 0.46 SLK 0.00 to 0.576 (Beverley Road to Simons Street) SLK 0 - 2.35 (west of McCook Road) Beverley Road to De Garis Road (325m) SLK 0.217 - 1.28	Seal to 7.0m width Skip re-sheet first 400m along swamp, replace culverts with boxes, clean out drains Seal, line mark, minor drainage Resheet, upgrade drainage, water bind and new seal (some extra funds may be required from other programs depending upon basecourse discovery durino works). Remove concrete paving in part and lay asphalt Improve drainage at Narpund / Hassell intersection through to Ingoldby St. Reseal (-13,000 sqm)						150,000 65,000 59,290 25,000 48,250 328,855 31,000 268,625 58,500	150,000 65,000 59,290 25,000 48,250 328,855 31,000 268,625 58,500	
20225.0126 All Shire Constructed Roads General Maintenance All Sealed & Unsealed Formed Roads Routine Road Maintenance - Urban and Rural 1,550,000 1,550,000 2,407,865 150,700 2,407,865 150,000 1,5	Own Resources	51791.0250 51792.0250 51793.0250 51794.0250 51795.0250 51796.0250 51797.0250 51798.0250 51799.0250	O'Neill Road Sounness Park Harvey Road Hassell Ave Wilson Road Hassell Ave Footpaths Narpund Road / Hassell St drainage project Langton Road Langton Road	Mount Barker Mount Barker Forest Hill Kendenup Mount Barker Kendenup Mount Barker Mount Barker Mount Barker Mount Barker	SLK 1.55 - 1.72 Internal roads SLK 0.00 to 0.46 SLK 0.00 to 0.576 (Beverley Road to Simons Street) SLK 0 - 2.35 (west of McCook Road) Beverley Road to De Garis Road (325m) SLK 0.217 - 1.28 SLK 0.217 - 1.28 SLK 0.212 - 3.08	Seal to 7.0m width Skip re-sheet first 400m along swamp, replace culverts with boxes, clean out drains Seal, line mark, minor drainage Resheet, upgrade drainage, water bind and new seal (some extra funds may be required from other programs depending upon hasecourse discovers durino works). Remove concrete paving in part and lay asphalt Improve drainage at Narpund / Hassell intersection through to Ingoldby St. Reseal (-13,000 sgm) Islands and planters 0 - 0.22						150,000 65,000 59,290 25,000 48,250 328,855 31,000 268,625 58,500 16,000	150,000 65,000 59,290 25,000 48,250 328,855 31,000 268,625 58,500 16,000	
20225.0039 Road Maintenance - Storm Damage 2,257,166 150,700 2,407,865 20225.0390 All Shire Roads Excavator Work All Sealed & Unsealed Formed Roads Clearing & Trimming Tree Canopy 155,000 155,000 20225.0391 All Shire Roads Edge Patching 4ll Sealed & Unsealed Formed Roads 5dep Patching 20225.0392 All Shire Roads Slashing/Spraying All Sealed & Unsealed Formed Roads Slashing & Spraying	Own Resources	51791.0250 51792.0250 51793.0250 51794.0250 51795.0250 51796.0250 51797.0250 51798.0250 51799.0250	O'Neill Road Sounness Park Harvey Road Hassell Ave Wilson Road Hassell Ave Footpaths Narpund Road / Hassell St drainage project Langton Road Langton Road	Mount Barker Mount Barker Forest Hill Kendenup Mount Barker Kendenup Mount Barker Mount Barker Mount Barker Mount Barker	SLK 1.55 - 1.72 Internal roads SLK 0.00 to 0.46 SLK 0.00 to 0.576 (Beverley Road to Simons Street) SLK 0 - 2.35 (west of McCook Road) Beverley Road to De Garis Road (325m) SLK 0.217 - 1.28 SLK 0.217 - 1.28 SLK 0.212 - 3.08	Seal to 7.0m width Skip re-sheet first 400m along swamp, replace culverts with boxes, clean out drains Seal, line mark, minor drainage Resheet, upgrade drainage, water bind and new seal (some extra funds may be required from other programs depending upon basecourse discovery during works). Remove concrete paving in part and lay asphalt improve drainage at Narpund / Hassell intersection through to Incoldby St. Reseal (~13,000 sqm) Islands and planters 0 - 0.22 Linked to RTR funding	0	0	0	0	0	150,000 65,000 59,290 25,000 48,250 328,855 31,000 268,625 58,500 16,000 75,000	150,000 65,000 59,290 25,000 48,250 328,855 31,000 268,625 58,500 16,000 75,000	
oad Maintenance 20225.0390 All Shire Roads Excavator Work All Sealed & Unsealed Formed Roads Clearing & Trimming Tree Canopy 155.000 155.000 20225.0391 All Shire Roads Edge Patching All Sealed & Unsealed Formed Roads Edge Patching All Sealed & Unsealed Formed Roads 20225.0392 All Shire Roads Slashing/Spraying All Sealed & Unsealed Formed Roads Bigs Patching 40.000 Company All Sealed Shires Company All Sealed Shires Company All Sealed Roads Slashing/Spraying Bigs Patching 50.000 Company C	Own Resources	51791.0250 51792.0250 51793.0250 51794.0250 51795.0250 51796.0250 51797.0250 51798.0250 51799.0250	O'Neill Road Sounness Park Harvey Road Hassell Ave Wilson Road Hassell Ave Footpaths Narpund Road / Hassell St drainage project Langton Road Langton Road	Mount Barker Mount Barker Forest Hill Kendenup Mount Barker Kendenup Mount Barker Mount Barker Mount Barker Mount Barker	SLK 1.55 - 1.72 Internal roads SLK 0.00 to 0.46 SLK 0.00 to 0.576 (Beverley Road to Simons Street) SLK 0 - 2.35 (west of McCook Road) Beverley Road to De Garis Road (325m) SLK 0.217 - 1.28 SLK 0.217 - 1.28 SLK 0.212 - 3.08	Seal to 7.0m width Skip re-sheet first 400m along swamp, replace culverts with boxes, clean out drains Seal, line mark, minor drainage Resheet, upgrade drainage, water bind and new seal (some extra funds may be required from other programs depending upon basecourse discovery during works). Remove concrete paving in part and lay asphalt improve drainage at Narpund / Hassell intersection through to Incoldby St. Reseal (~13,000 sqm) Islands and planters 0 - 0.22 Linked to RTR funding					0 113,505	150,000 65,000 59,290 25,000 48,250 328,855 31,000 268,625 58,500 16,000 75,000	150,000 65,000 59,290 25,000 48,250 328,855 31,000 268,625 58,500 16,000 75,000	
20225.0391 All Shire Roads Edge Patching All Sealed & Unsealed Formed Roads Edge Patching 30,000 30,000 20225.0392 All Shire Roads Slashing/Spraying All Sealed & Unsealed Formed Roads Slashing & Spraying 60,000 60,000	Own Resources	51791.0250 51792.0250 51793.0250 51793.0250 51794.0250 51795.0250 51796.0250 51797.0250 51799.0250 51799.0250 51799.0250	O'Neill Road Sounness Park Harvey Road Hassell Ave Wilson Road Hassell Ave Footpaths Narpund Road / Hassell St drainage project Langton Road Langton Road St Werburghs Road	Mount Barker Mount Barker Forest Hill Kendenup Mount Barker Kendenup Mount Barker Mount Barker Mount Barker Mount Barker Mount Barker	SLK 1.55 - 1.72 Internal roads SLK 0.00 to 0.46 SLK 0.00 to 0.576 (Beverley Road to Simons Streat) SLK 0 - 2.35 (west of McCook Road) Beverley Road to De Garis Road (325m) SLK 0.217 - 1.28 SLK 0.217 - 1.28 SLK 0.225 (SLK 0.235 - 4.308 25.095 sqm, includes formation renewal -250m	Seal to 7.0m width Skip re-sheet first 400m along swamp, replace culverts with boxes, clean out drains Seal, line mark, minor drainage Resheet, upgrade drainage, water bind and new seal (some extra funds may be required from other programs depending upon basecourse discovery during works). Remove concrete paving in part and lay asphalt Improve drainage at Narpund / Hassell intersection through to Incoldby St. Reseal (~13,000 sqm) Islands and planters 0 - 0.22 Linked to RTR funding TOTAL COUNCIL FUNDED Total Capital Roadworks					0 113,505	150,000 65,000 59,290 25,000 48,250 328,855 31,000 268,625 58,500 16,000 75,000 1,540,520	150,000 65,000 59,290 25,000 48,250 328,855 31,000 268,625 58,500 16,000 75,000 1,540,520 3,546,771	
20225.0392 All Shire Roads Slashing/Spraying All Sealed & Unsealed Formed Roads Slashing & Spraying 60,000 60,000		51791.0250 51792.0250 51792.0250 51793.0250 51794.0250 51796.0250 51796.0250 51796.0250 51798.0250 51798.0250 51798.0250	O'Neill Road Sounness Park Hanvey Road Hassell Ave Wilson Road Hassell Ave Footpaths Narpund Road / Hassell St drainage project Langton Road Langton Road St Werburghs Road All Shire Constructed Roads	Mount Barker Mount Barker Forest Hill Kendenup Mount Barker Kendenup Mount Barker Mount Barker Mount Barker Mount Barker Mount Barker	SLK 1.55 - 1.72 Internal roads SLK 0.00 to 0.46 SLK 0.00 to 0.576 (Beverley Road to Simons Streat) SLK 0 - 2.35 (west of McCook Road) Beverley Road to De Garis Road (325m) SLK 0.217 - 1.28 SLK 0.217 - 1.28 SLK 0.225 (SLK 0.235 - 4.308 25.095 sqm, includes formation renewal -250m	Seal to 7.0m width Skip re-sheet first 400m along swamp, replace culverts with boxes, clean out drains Seal, line mark, minor drainage Resheet, upgrade drainage, water bind and new seal (some extra funds may be required from other programs depending upon basecourse discovery during works). Remove concrete paving in part and lay asphalt Improve drainage at Narpund / Hassell intersection through to Incoldby St. Reseal (~13,000 sqm) Islands and planters 0 - 0.22 Linked to RTR funding TOTAL COUNCIL FUNDED Total Capital Roadworks						150,000 65,000 59,290 25,000 48,250 328,865 31,000 268,625 58,500 16,000 75,000 1,540,520	150,000 65,000 59,290 25,000 48,250 328,855 31,000 268,625 58,500 16,000 75,000 1,540,520 3,546,771	
	Own Resources	51791 0250 51792 0250 51793 0250 51794 0250 51794 0250 51795 0250 51795 0250 51796 0250 51799 0250 51799 0250 51799 0250 51799 0250 51799 0250 51799 0250 51799 0250 51799 0250	O'Neill Road Sounness Park Hanvey Road Hassell Ave Wilson Road Hassell Ave Footpaths Narpund Road / Hassell St drainage project Langton Road Langton Road St Werburghs Road All Shire Constructed Roads Road Maintenance - Storm Damage All Shire Roads	Mount Barker Mount Barker Forest Hill Kendenup Mount Barker Kendenup Mount Barker	SLK 1.55 - 1.72 Internal roads SLK 0.0 to 0.46 SLK 0.0 to 0.576 (Beverley Road to Simons Street) SLK 0 - 2.35 (west of McCook Road) Beverley Road to De Garis Road (325m) SLK 0.217 - 1.28 SLK 0.217 - 1.28 SLK 0.23 - 4.308 25.095 sqm, includes formation renewal - 250m All Sealed & Unsealed Formed Roads All Sealed & Unsealed Formed Roads	Seal to 7.0m width Skip re-sheet first 400m along swamp, replace culverts with boxes, clean out drains Seal, line mark, minor drainage Resheet, upgrade drainage, water bind and new seal (some extra funds may be required from other programs depending upon basecourse discovery durino works). Remove concrete paving in part and lay asphalt improve drainage at Narpund / Hassell intersection through to Incoldby St. Reseal (~13,000 sqm) Islands and planters 0 - 0.22 Linked to RTR funding TOTAL COUNCIL FUNDED Total Capital Roadworks Routine Road Maintenance - Urban and Rural Clearing & Trimming Tree Canopy						150,000 65,000 59,290 25,000 48,250 328,855 31,000 268,625 58,000 75,000 1,540,520 1,624,600 1,550,000 15,700	150,000 65,000 59,290 25,000 48,250 328,855 31,000 268,625 58,500 16,000 75,000 1,540,520 3,546,771 1,550,000 2,407,865 155,000	
		51791 0250 51792 0250 51792 0250 51793 0250 51794 0250 51795 0250 51796 0250 51796 0250 51796 0250 51798 0250 51798 0250 51800 0250	O'Neill Road Sounness Park Hanrey Road Hassell Ave Wilson Road Hassell Ave Footpaths Narpund Road / Hassell St drainage project Langton Road Langton Road St Werburghs Road All Shire Constructed Roads Road Maintenance - Storm Damage All Shire Roads All Shire Roads	Mount Barker Mount Barker Forest Hill Kendenup Mount Barker Kendenup Mount Barker	SLK 1.55 - 1.72 Internal roads SLK 0.00 to 0.46 SLK 0.00 to 0.576 (Beverley Road to Simons Street) SLK 0.2 to 0.576 (Beverley Road to Simons Street) SLK 0.2 to 0.556 (Beverley Road to Simons Street) SLK 0.2 to 0.556 (Beverley Road to De Garis Road (325m)) Beverley Road to De Garis Road (325m) SLK 0.217 - 1.28 SLK 0.217 - 1.28 SLK 0.227 - 3.08 25.095 sqm, includes formation renewal -250m All Sealed & Unsealed Formed Roads All Sealed & Unsealed Formed Roads All Sealed & Unsealed Formed Roads	Seal to 7.0m width Skip re-sheet first 400m along swamp, replace culverts with boxes, clean out drains Seal, line mark, minor drainage Resheet, upgrade drainage, water bind and new seal (some extra funds may be required from other programs depending upon hasecourse discovers during works) Remove concrete paving in part and lay asphalt Improve drainage at Narpund / Hassell intersection through to Ingoldby St. Reseal (~13,000 sqm) Islands and planters 0 - 0.22 Linked to RTR funding TOTAL COUNCIL FUNDED Total Capital Roadworks Routine Road Maintenance - Urban and Rural Clearing & Trimming Tree Canopy Edge Patching						150,000 65,000 59,290 25,000 48,250 328,855 31,000 268,625 58,500 15,40,520 1,624,600 150,700	150,000 65,000 59,290 25,000 48,250 328,855 31,000 268,625 58,500 16,000 75,000 1,540,520 3,546,771 1,550,000 2,407,865 155,000 30,000	

19. FINANCIAL ASSISTANCE GRANTS

Ledger Account	Assistance to	Details	2019/20 Budget		2018/19 Budget
Education &			\$		\$
Other Educat					
20134.0255	Smart Start Regional Committee	Contribution towards Smart Start	\$ -	\$	3,900
20134.0255	Mt Barker Toy Library	Toy purchases	\$ 337	\$	- 0.000
Aged & Disab	olod Othor		\$ 337	\$	3,900
20150.0255	Plantagenet Village Homes	Collet Barker Court - Clubhouse Balustrade & Blinds	\$ -	\$	14,969
20150.0255	Plantagenet Village Homes	Strategic Plan to Extend Services	\$ -	\$	10,320
20150.0255	Horse Power Plantagenet (RDA)	Riding equipment	\$ 750	\$	500
20100.0200	riorse i swer i lamagenet (HBN)	riding equipment	\$ 750	\$	25,789
Other Welfare	e		Ψ .00	*	20,.00
20813.0255	Youthcare Mount Barker	Contribution towards Chaplain Service	\$ 5,000	\$	5,000
20813.0255	Plantagenet Men's Shed	Two banners	\$ -	\$	5,000
20813.0255	Australian Red Cross Mt Barker	Waste Disposal	\$ 880	\$	-
20813.0255	Anglican Op Shop	Waste Disposal	\$ 440	\$	-
		·	\$ 6,320	\$	10,000
Recreation 8	<u>Culture</u>				
Sporting Club	<u>os</u>				
20208.0255	Plantagenet Sporting Club	Facility operating costs	\$ 10,000	\$	10,000
20208.0255	Mt Barker Campdraft Club	Earthworks for turn around area (In kind)	\$ 5,000	\$	-
			\$ 15,000	\$	10,000
Other Culture	2				
20221.0255	Plantagenet Historical Society	Contribution to operations	\$ 14,000	\$	14,000
20221.0255	Plantagenet Arts Council	Frost Pavilion hire fees (\$2,275) and Art Prize (\$2,000)	\$ 4,275	\$	-
20221.0255	Rotary Club of Mount Barker	Australia Day Breakfast / Senior's Lunch - Frost Pavilion Hire	\$ 1,000	\$	700
20221.0255	Mt Barker Wildflower Photo Cttee	Building hire costs (in kind)	\$ 2,275	\$	1,000
20221.0255	Forest Hill-Denbarker Community Hall	Public liability and building insurance	\$ 958	\$	-
20221.0255	ArtSouth WA Inc	Contribution towards Art & Craft Trail	\$ 2,000	\$	1,000
20221.0255	RSL Mount Barker	Dinner to celebrate 100 years of RSL sub-branch	\$ 1,000	\$	-
20221.0255	Girl Guides WA Mount Barker	Venue hire fees	\$ 200	\$	-
20221.0255	Kendenup Community Grounds C'ttee	Kitchen fitout	\$ 2,000	\$	-
20221.0573	Mount Barker Community College	Contribution towards cricket wicket slab	\$ 7,218	\$	-
			\$ 34,926	\$	16,700
Economic Se					
Rural Service					
21305.0255	Feral Pig Committee	Contribution to operations	\$ 4,800	\$	4,800
21305.0255	Great Southern Care Wildlife	Promotional Material	\$ -	\$	275
T	B		\$ 4,800	\$	5,075
Tourism & Ar		Transline (\$4,000) and Decreation Control bins (\$4,000)	Φ 5.000	Φ.	F 000
21311.0370	Wine Show of WA	Trophies (\$1,000) and Recreation Centre hire (\$4,000)	\$ 5,000	\$	5,000
21311.0370	Mount Barker Turf Club	Grapes & Gallops - Cash \$2,500 & \$5,000 in-kind	\$ 7,500		5,000
21311.0370	ASC t/as Mt Barker Visitor Centre	T . O . I O . II	•	\$	-
21311.0370	Denmark Tourism Inc	Taste Great Southern	\$ -	\$	4,000
21311.0370	Porongurup Promotions Ass'n	In-kind support - Traffic Management Plan etc	\$ 750	\$	2,000
21311.0370	Friends of the Porongurup Range	Upgrade water tank	\$ -	\$	3,000
21311.0370	Mt Barker Golf Club	LGS Women's Golf Ass'n Championships	\$ - \$ 12.250	\$	10.000
GRAND TOT	AI		\$ 13,250	\$	19,000
GRAND IOI	AL		\$ 75,383	\$	90,464

20. OTHER GRANTS AND EXEMPTIONS

In accordance with Council Policy A/PA/14 - Sporting and Community Organisations Using Council and Vested Land - Rateability and other decisions of the Council, the following donations are made to various organisations and community groups.

In respect to rates donations, any organisation leasing or renting land and/or facilities from the Council shall be rateable, unless provisions of the Local Government Act 1995 provide for them to be non-rateable. The Shire will be responsible for paying the applicable Shire rates on properties leased to the following from 1 July 2014 until the expiry of the respective leases, in order to phase in the rateability status. Following the expiry and renewal of the respective leases, the leased properties will be categorised to receive a percentage donation depending on charitable or public purpose status or to reflect that there is some level community benefit provided.


Ledger Account	Organisation	Details	2019/20 Budget
			\$
General Purp	ose Funding		
20208.0255	Mount Barker Speedway Club	Rates Donation - Mount Barker Speedway	\$ 1,011
20208.0255	West Plantagenet Pony Club	Rates Donation - West Plantagenet Pony Club Grounds	\$ 900
20131.0011	Plantagenet Men's Shed	Rates Donation - Mount Barker Men's Shed	\$ 900
20208.0255	Narpanup Golf Club	Rates Donation - Narpanup Golf Course	\$ 1,274
20273.0323	Bevan Lang	Rates Donation - Mount Barker Communications Tower	\$ 900
20208.0255	Kendenup Country Club	Rates Donation - Kendenup Golf Course and Country Club	\$ 1,228
20221.0255	Plantagenet Historical Society	Rates Donation - Mount Barker Historic Museum	\$ 1,274
20244.0011	Mount Barker Tourist Bureau	Rates Donation - Mount Barker Railway Station	\$ 1,839
20208.0255	Mount Barker Tennis Club	Rates Donation - Mount Barker Tennis Courts	\$ 1,277
21111.0011	Plantagenet Arts Council	Rates Donation - Arts Centre (Mitchell House)	\$ 982
20208.0255	Kendenup Tennis Club	Rates Donation - Kendenup Tennis Courts	\$ 900
21325.0011	Albany Cattle Association	Rates Donation - Cattle Saleyards - Shed	\$ 900
21325.0011	M & J Mitchell Pty Ltd	Rates Donation - Cattle Saleyards - Cattle Yards	\$ 900
21111.0011	Mount Barker Community Centre/Baptist Union of WA	Rates Donation - Mount Barker Community Centre	\$ 28,115
20211.0011	Kendenup Community Grounds Committee Inc	Rates Donation - Lot 150 Beverley Road Kendenup	\$ 900
20208.0255	Plantagenet Sporting Club	Rates Donation - Sounness Park Clubrooms	\$ 2,400
20208.0255	Mount Barker Turf Club	50% Rates Donation - Lot 81 McDonald Avenue	\$ 450
TOTAL			\$ 46,149


In accordance with Section 6.26 of the Local Government Act 1995, the following properties listed on the Landgate valuation schedule are either exempt or declared as non-rateable for 2019/2020:

Valuation No.	Valuation No. Reason Owner				
GRV			V	aluation	
1833948	Non Rateable	Shire of Plantagenet	\$	15,500	
783862	Exempt	Country Womens Association	\$	7,280	
1658935	Non Rateable	Mr P & Mrs R Form (UV chargeable; GRV phased out)	\$	11,440	
1638125	Non Rateable	Jehovah's Witness Congregation	\$	14,040	
1663788	Non Rateable	Mount Barker Hospital (Vacant Land)	\$	9,000	
UV					
16277	Non Rateable	Friends of Porongurup Range	\$	299,000	
1096457	Non Rateable	DeGaris & Shire of Plantagenet	\$	29,500	









Operating Programs

	Responsible Officer	Account Number	2019/20 Budget	2018/19 Actual	2018/19 Budget
PROGRAM 3 - GENERAL PURPOSE FUNDING					
RATES Operating Expenditure					
Employee Costs - Salaries Employee Costs - Superannuation Employee Costs - Uniforms, Clothing & Accessories Employee Costs - Workers Compensation Insurance Office Expenses - Printing & Stationery Other Expenses - Bank Fees & Charges Other Expenses - Donations Other Expenses - FESA Levy Other Expenses - Rate Recovery/Legal Costs Other Expenses - Other Operating Costs Other Expenses - Title Searches Other Expenses - Valuation Expenses Other Expenses - Valuation Expenses Other Expenses - Refund of Overpayment Admin Services Allocation Sub-total - Cash Non Cash Expenses - Annual Leave Accrual Non Cash Expenses - Long Service Leave Accrual	EMCS EMCS EMCS EMCS EMCS EMCS EMCS EMCS	20000.0130 20000.0141 20000.0266 20000.0043 20005.0103 20009.0025 20009.0255 20009.0256 20009.0312 20009.0148 20009.0156 20009.0378 20017.0308 20020.0309 20020.0309	\$ (64,061 \$ (6,007 \$ (2,082 \$ (5,000 \$ (8,000 \$ (5,000 \$ (1,000 \$ (32,000 \$ (32,000 \$ (147,930 \$ (311,580 \$ -	(5,944) (5,944) (1,331) (1,331) (1,331) (1,3695) (1,350) (1,350) (1,350) (1,3535) (1,3	\$ (5,918) \$ (2,051) \$ (4,000) \$ (8,000) \$ (5,000) \$ (1,000) \$ (75,000) \$ (140,489) \$ (345,078) \$ (50)
Sub-total - Non Cash Total Operating Expenditure			\$ - \$ (311,580	\$ -) \$ (319,282)	\$ (50) \$ (345,128)
Operating Income General Rate GRV - Rates General Rate GRV - Interim Rates General Rate GRV - Write Offs General Rate UV - Rates General Rate UV - Interim Rates General Rate UV - Interim Rates General Rate UV - Write Offs Other Revenue - Reprint Rates Notice Other Revenue - Supply RSA Number Other Revenue - FESA Administrative Fee Other Revenue - Rate Search Rates Penalties & Fees - Instalment Admin Fee Rates Penalties & Fees - Legal Costs Reimbursed Rates Penalties & Fees - Penalty Interest Deferred Rates - Pensioner Deferred Rates Interest Deferred ESL - Pensioner Deferred ESL Interest Total Operating Income	EMCS EMCS EMCS EMCS EMCS EMCS EMCS EMCS	10000.0414 10000.0490 10000.0102 10001.0414 10001.0490 10001.0102 10006.0023 10006.0222 10006.0111 10004.0062 10004.0063 10004.0069 10004.0095 10005.0098	\$ 2,017,037 \$ - \$ 4,832,029 \$ - \$ 100 \$ 4,100 \$ 15,000 \$ 16,000 \$ 35,000 \$ 32,000 \$ 32,000 \$ 6,975,366	\$ 6,872 \$ (16,680) \$ 4,679,057 \$ (12,378) \$ (1,356) \$ 100 \$ 491 \$ 4,000 \$ 14,724 \$ 16,075 \$ 22,329 \$ 20,620 \$ 33,500 \$ 2,084 \$ 99	\$ 4,679,953 \$ -
OTHER GENERAL PURPOSE FUNDING Operating Expenditure Interest Paid on Trust Funds Admin Services Allocation Total Operating Expenditure	EMCS EMCS	20022.0243 20278.0308	\$ - \$ (55,226 \$ (55,226	\$ (50,534)	
Operating Income General Purpose Grant - Grants - Direct (Untied) Local Road Grant - Grants - Direct (Untied) Local Road Grant - Grants - Roadworks (FAGS) Interest on Municipal Investments Interest on Reserve Funds Share Dividends Total Operating Income	EMCS EMCS EMCS EMCS EMCS EMCS	10007.0212 10008.0212 10008.0211 10009.0067 10009.0066 10009.0221	\$ 402,804 \$ 201,570 \$ 451,736 \$ 50,000 \$ 50,000 \$ 1,200 \$ 1,157,310	\$ 201,570 \$ 906,042 \$ 52,732 \$ 50,432 \$ 402	\$ 820,806 \$ 201,570 \$ 906,042 \$ 20,000 \$ 60,000 \$ 1,200 \$ 2,009,618
TOTAL RATES AND GENERAL PURPOSE EXPENSES TOTAL RATES AND GENERAL PURPOSE INCOME			\$ (366,806 \$ 8,132,676		\$ (397,576) \$ 8,986,837

	Responsible Officer	Account Number		2019/20 Budget		2018/19 Actual		2018/19 Budget
PROGRAM 4 - GOVERNANCE								
MEMBERS OF COUNCIL Operating Expenditure								
Other Operating Expenses - Advertising Other Operating Expenses - Citizenship Ceremonies Other Operating Expenses - Local Government Convention Other Operating Expenses - Conferences, Training & Accommodation	EXEC SEC EXEC SEC EMCS EMCS	20026.0003 20026.0352 20026.0032 20026.0029	\$ \$ \$	(500) (500) (10,000) (20,000)	\$	(194) (325) (6,955) (8,389)	\$ \$	- (10,714) (20,000)
Other Operating Expenses - Telecom & IT Allowance Other Operating Expenses - Deputy President's Allowance Other Operating Expenses - Elected Members - Sitting Fees Other Operating Expenses - President's Allowance Other Operating Expenses - Public Liability Insurance Other Operating Expenses - Subscriptions Other Operating Expenses - Travelling Allowance Other Expenses - Elections - Professional Services Admin Services Allocation Sub-total - Cash Non Cash Expenses - Depreciation - Furniture & Fittings Non Cash Expenses - Depreciation - Plant & Equipment Non Cash Expenses - Loss on Sale of Assets Sub-total - Non Cash Total Operating Expenditure	EMCS EMCS EMCS EMCS EMCS EMCS EMCS EMCS	20026.0031 20026.0037 20026.0042 20026.0108 20026.0108 20026.0258 20026.0084 20025.0030 20402.0308 20284.0034 20284.0036 20284.0078	\$\$\$\$\$\$\$\$\$\$\$\$\$\$\$\$\$\$	(20,000) (1,698) (81,450) (6,790) (6,000) (27,000) (22,000) (133,862) (331,800)	\$ \$ \$ \$ \$ \$ \$ \$	(122,487) (278,677) - - - -	\$ \$ \$ \$	(20,000) (1,675) (80,370) (6,700) (6,000) (22,000) - (127,129) (296,583) - (7,372) - (7,372) (303,955)
Operating Income Non Cash Revenue - Profit on Sale of Assets Total Operating Income	ACCOUNTANT	10171.0106	\$ \$	-	\$ \$	- -	\$ \$	-
OTHER GOVERNANCE Operating Expenditure Meals and Refreshments Presentations & Receptions Office Expenses - Minute Binding Other Expenses - Additional Audit / Acquittal Costs Other Expenses - Audit Fees Other Expenses - CEO Donations Other Expenses - Other Operating Costs Other Expenses - Promotional Material & Public Relations Admin Services Allocation Sub-total - Cash Non Cash Expenses - Depreciation - Furniture & Fittings Non Cash Expenses - Depreciation - Land & Buildings Non Cash Expenses - Depreciation - Plant & Equipment Non Cash Expenses - Loss on Sale of Assets Sub-total - Non Cash Total Operating Expenditure	EXEC SEC EXEC SEC EMCS EMCS EMCS CEO CEO EXEC SEC ACCOUNTANT ACCOUNTANT ACCOUNTANT ACCOUNTANT ACCOUNTANT	20030.0083 20030.0263 20032.0262 20033.0260 20033.0255 20033.0312 20033.0261 20034.0308 20035.0034 20035.0035 20035.0036 20035.0078	\$\$\$\$\$\$\$\$\$\$\$\$\$\$\$\$\$\$	(10,000) (4,000) (4,000) (12,000) (26,000) (3,000) (7,000) (1,000) (411,920) (478,920) (1,714) - - (1,714) (480,634)	\$ \$ \$ \$ \$ \$ \$ \$ \$ \$ \$ \$ \$ \$ \$ \$	(1,697) - - - - (1,697)	\$ \$ \$ \$ \$ \$ \$ \$	(15,000) (4,000) (4,000) (12,000) (26,000) (3,000) (7,000) (1,000) (391,201) (463,201)
Operating Income Other Revenue - Other Operating Income Other Revenue - Contribution to FBT Other Revenue - Rental - Staff Housing Other Revenue - Sale of Maps & Publications Reimbursements - Other Reimbursements - LSL Reimbursements - Staff Uniforms Contributions - Other Contributions Sub-total - Cash Non Cash Revenue - Profit on Sale of Assets Total Operating Income	EXEC SEC EMCS EMCS EMCS EMCS EMCS EMCS EMCS E	10018.0232 10018.0193 10018.0231 10018.0235 10016.0229 10016.0224 10016.0223 10017.0200	\$\$\$\$\$\$\$\$\$\$\$	14,000 - 300 50,000 - - - 64,300	\$\$\$\$\$\$\$\$\$ \$	11,258 - 375 54,393 1,653 - - 67,834 901	\$\$\$\$\$\$\$\$\$ \$	15,000 - 300 40,000 - - - 55,300 - 55,300
Borrowing Costs Capital Expenditure Loan Repayment - Loan No. 90 - New Admin Centre Total Capital Expenditure	ACCOUNTANT	50405.0331	\$ \$	(165,556) (165,556)		(156,325) (156,325)		(156,325) (156,325)
Operating Expenditure Financial Expenses - Loan No. 90 - New Admin Centre Total Operating Expenditure	ACCOUNTANT	20405.0331	\$ \$	(75,547) (75,547)		(83,591) (83,591)		(84,777) (84,777)

	Responsible Officer	Account Number		2019/20 Budget	2018/19 Actual	2018/19 Budget
OVERHEADS - ADMINISTRATION						
Operating Expenditure						
Employee Costs - Conferences & Training	EMCS	20047.0029	\$	(25,000)	\$ (19,353)	\$ (25,000)
Employee Costs - Medicals & Vaccinations	EMCS	20047.0275	\$	(2,000)	\$ (662)	\$ (2,000)
Employee Costs - Salaries	EMCS	20047.0130	\$	(1,154,058)	\$ (1,073,051)	\$ (1,086,223)
Employee Costs - Superannuation	EMCS	20047.0141	\$	(142,030)	\$ (133,079)	\$ (135,828)
Employee Costs - Travel & Accommodation	EXEC SEC	20047.0267	\$	(10,000)	\$ (12,131)	\$ (10,000)
Employee Costs - Uniforms, Clothing & Accessories	EMCS	20047.0266	\$	(1,000)	\$ (583)	\$ (1,000)
Employee Costs - Long Service Leave Disbursements	EMCS	20047.0311	\$	-	\$ -	\$ -
Employee Costs - Workers Compensation Insurance	EMCS	20047.0043	\$	(28,000)		\$ (28,000)
Financial Expenses - Bank Fees & Charges	ACCOUNTANT	20276.0007	\$	(12,000)	\$ (11,009)	\$ (10,000)
Financial Expenses - GST	ACCOUNTANT	20276.0057	\$	-	\$ -	\$ -
Financial Expenses - Overdraft Interest	ACCOUNTANT	20276.0092	\$	-	\$ -	\$ -
Financial Expenses - Receipt Rounding	ACCOUNTANT	20276.0112	\$	(10)	\$ (5)	\$ (10)
Financial Expenses - Fringe Benefits Tax	ACCOUNTANT	20276.0265	\$	(40,000)	(20,595)	(40,000)
Office Expenses - Advertising	EXEC SEC	20048.0003	\$	(12,000)	(11,249)	(10,000)
Office Expenses - Advertising - Staff Vacancies	EXEC SEC	20048.0274	\$	(5,000)	(6,266)	(3,000)
Office Expenses - Computer Equipment and Maintenance	EMCS	20048.0269	\$	(30,000)	(19,552)	(30,000)
Office Expenses - Minor Furniture & Equipment Purchases	EMCS	20048.0085	\$	(5,000)	(6,475)	(5,000)
Office Expenses - Office Equipment Maintenance	EMCS	20048.0268	\$	(15,000)	(8,837)	(15,000)
Office Expenses - Other Operating Costs	EMCS	20048.0312	\$	(10,000)	(8,853)	(9,000)
Office Expenses - Postage & Freight	EMCS	20048.0271	\$	(16,000)	(12,640)	(15,000)
Office Expenses - Printing & Stationery	EMCS	20048.0103	\$	(35,000)	(38,167)	(32,000)
Office Expenses - Software Support Contracts	EMCS	20048.0270	\$	(150,000)	(144,277)	(150,000)
Office Expenses - Telephone	EMCS	20048.0144	\$	(30,000)	(26,120)	(25,000)
Other Expenses - Insurances	EMCS	20049.0064	\$	(51,500)	(45,323)	(43,000)
Other Expenses - Legal Expenses	CEO	20049.0071	\$	(12,000)	(10,985)	(5,000)
Other Expenses - Professional Services	EMCS	20049.0273	\$	(70,000)	(59,535)	(50,000)
Other Expenses - Subscriptions	EMCS	20049.0258	\$	(7,000)	(1,085)	(2,000)
Other Expenses - GIS Data Upgrade	EMCS	20049.0292	\$	(5,000)	(2,886)	(5,000)
Building & Grounds (PC) - Building Maintenance	BLDG SRVR	20036.0010	\$	(30,000)	(24,245)	(35,000)
Building & Grounds (PC) - Building Operating	BLDG SRVR	20036.0011	\$	(45,000)	(47,247)	(47,000)
Building & Grounds (PC) - Staff Housing - Building Mice	BLDG SRVR	20411.0010	\$ \$	(5,000)	(4,015)	(4,000)
Building & Grounds (PC) - Staff Housing - Building Operating Building & Grounds (PC) - Staff Housing - Grounds Mtce	EMWS	20411.0011 20411.0052	\$	(6,000) (8,000)	(4,564) (5,347)	(6,000) (8,000)
Vehicle Running Costs - Motor Vehicle Allocations	EMWS	20411.0032	\$	(9,000)	(8,085)	(8,000)
Sub-total - Cash	EIVIVO	20413.0162	Ф \$	(1,970,598)	(1,792,302)	,
Non Cash Expenses - Depreciation - Furniture & Fittings	ACCOUNTANT	20051.0034	\$	(13,829)	(13,692)	(13,467)
Non Cash Expenses - Depreciation - Land & Buildings	ACCOUNTANT	20051.0034	\$	(107,131)	(126,036)	(130,849)
Non Cash Expenses - Depreciation - Plant, Machinery &	ACCOUNTANT	20051.0036	\$	(19,167)	(18,977)	(130,043)
Non Cash Expenses - Depreciation - Infrastructure	ACCOUNTANT	20051.0030	\$	(5,390)	(5,337)	\$ (2,609)
Non Cash Expenses - Annual Leave Accrual	ACCOUNTANT	20051.0100	\$	(5,550)	\$ (3,337)	\$ (2,003)
Non Cash Expenses - Annual Leave Accrual	ACCOUNTANT	20051.0309	\$	_	\$ _	\$ (15,759)
Non Cash Expenses - Loss on Sale of Assets	ACCOUNTANT	20051.0078	\$	(14,444)	_	\$ (3,817)
Sub-total - Non Cash	71000011171111	20001.0070	\$	(159,960)	(164,042)	
Sub-total Operating Expenditure			\$	(2,130,559)	(1,956,344)	. , ,
and the state of a state of the			_	(=, ,)	\$ -	\$ -,,,
Less Administration Costs Allocated	ACCOUNTANT	20420.0350	\$	2,130,559	\$ 1,856,996	\$ 2,023,391
Total Operating Expenditure			\$	•	\$ (99,348)	0
· · · · · ·					\$	\$ -
TOTAL GOVERNANCE AND ADMIN. OPERATING EXPENSES	;		\$	(887,981)	\$ (894,191)	\$ (853,736)
TOTAL GOVERNANCE AND ADMIN. OPERATING INCOME			\$	64,300	\$ 68,735	\$ 55,300

	Responsible Officer	Account Number		2019/20 2018/19 Budget Actual			2018/19 Budget	
PROGRAM 5 - LAW, ORDER & PUBLIC SAFETY								
FIRE PREVENTION - COUNCIL Operating Expenditure								
Employee Costs - Conferences & Training Employee Costs - Salaries Employee Costs - Superannuation Employee Costs - Workers Compensation Insurance Employee Costs - Uniforms, Clothing & Accessories Employee Costs - Uniforms, Clothing & Accessories Employee Costs - CESM - Reimbursable Salaries Employee Costs - CESM - Reimbursable On Costs Office Expenses - Advertising Other Expenses - Other Operating Costs Vehicle Running Costs - Motor Vehicle Allocations Fire Control & Hazard Reduction (PC) - Firebreak Fire Control & Hazard Reduction (PC) - Hazard Reduction Fire Control & Hazard Reduction (PC) - Emergency Firebreak Enforcement - Reimburseable Admin Services Allocation Sub-total - Cash Non Cash Expenses - Depreciation - Furniture & Fittings Non Cash Expenses - Depreciation - Land & Buildings Non Cash Expenses - Depreciation - Plant, Machinery & Non Cash Expenses - Annual Leave Accrual Non Cash Expenses - Long Service Leave Accrual Non Cash Expenses - Loss on Sale of Assets Sub-total - Non Cash Total Operating Expenditure	CESM CESM CESM EMCS CESM EMWS EMWS CESM CESM EMWS RANGER CESM CESM CANDER CESM CANDER CANDER CANDER CANDER CANDER COUNTANT CACCOUNTANT	20072.0029 20072.0130 20072.0141 20072.0043 20072.0296 20072.0297 20073.0003 20074.0312 20071.0182 20077.0276 20077.0276 20077.0398 20075.0308 20076.0034 20076.0035 20076.0036 20076.0310 20076.0310 20076.0078	\$ \$ \$ \$ \$ \$ \$ \$ \$ \$ \$ \$ \$ \$ \$ \$ \$ \$ \$	(1,000) (38,744) (8,884) (1,259) - (86,748) (12,128) (2,000) (5,000) (15,000) (15,000) (15,000) (101,634) (337,897) - (27,522) (193,111) - - (220,633) (558,530)	***	(30,184) (8,796) (1,523) - (79,012) (6,727) (516) (6,198) (6,722) (17,308) (17,391) (3,691) (600) (92,996) (271,664) - (32,379) (227,189) - - (259,568) (531,232)	\$ \$ \$ \$ \$ \$ \$ \$ \$ \$ \$ \$ \$ \$	(1,000) (36,910) (11,712) (1,200) (400) (93,686) (11,448) (2,000) (5,000) (8,000) (14,000) (15,000) (15,000) (96,521) (338,877) - (29,326) (249,778) - (2,380) (281,484) (620,361)
Operating Income Grant Revenue - Emergency Services Other Revenue - CESM Reimbursable Salary & Oncost Other Revenue - Fines & Penalties Other Revenue - Fines & Penalties Other Revenue - Fines & Penalties Written Off Reimbursements - Firebreaks Sub-total - Cash Non Cash Revenue - Profit on Sale of Assets Sub-total - Non Cash	CESM EMWS CESM CESM ACCOUNTANT ACCOUNTANT	10039.0159 10043.0219 10043.0049 10045.0049 10043.0472 10041.0225 10040.0106	\$\$\$\$\$\$\$\$\$	39,735 2,000 1,000 (500) 10,000 52,235	\$\$\$\$\$\$\$\$\$	64,204 85 767 - - 65,056	\$\$\$\$\$\$\$\$\$	52,567 5,000 - (500) 10,000 67,067 -
Total Operating Income EMERGENCY SERVICES LEVY			\$	52,235	\$	65,056	\$	67,067
Operating Expenditure Bush Fire Brigades Other Expenses - Insurances Other Expenses - Maintenance of Plant & Equipment Other Expenses - Purchase of Plant / Equipment (< \$1,200) Other Expenses - Purchase of Plant / Equipment (>\$1,200) Other Expenses - Other Goods and Services Other Expenses - Uniforms, Clothing & Accessories Building & Grounds - Building Maintenance Building & Grounds - Utilities Vehicle Running Costs - Repairs & Maintenance Total Operating Expenditure	CESM CESM CESM CESM CESM CESM CESM CESM	20513.0064 20513.0278 20513.0085 20513.0333 20513.0312 20513.0266 20511.0010 20511.0011 20512.0171	\$ \$ \$ \$ \$ \$ \$ \$ \$ \$ \$ \$	(109,713) (2,000) (7,925) (4,000) (10,000) (10,000) (1,500) (500) (25,204) (170,842)	\$ \$ \$ \$ \$ \$ \$	(66,053) (1,845) (2,311) (4,888) (24,641) (23,579) (2,054) - (41,918) (167,289)	\$ \$ \$ \$ \$ \$ \$ \$	(64,500) (1,000) (2,000) (4,000) (16,000) (14,000) (1,500) (1,500) (33,180) (137,680)
Operating Income Grant Income - FESA Grant	CESM	10515.0201	\$	170,842	\$	141,210	\$	126,994
Total Operating Income		- /	\$	170,842		141,210		126,994
Operating Expenditure State Emergency Service: Other Expenses - Insurances Other Expenses - Maintenance of Plant & Equipment Other Expenses - Other Operating Costs Total Operating Expenditure	CESM CESM CESM	20091.0064 20091.0278 20091.0312	\$ \$ \$	(2,150) (1,800) (6,633) (10,583)	\$	(2,111) - (6,787) (8,898)	\$ \$	(2,055) (500) (6,332) (8,887)
Operating Income Grant Revenue - Operating Grant Reimbursements - Other Total Operating Income	CESM CESM	10055.0089 10053.0229	\$ \$	10,583 - 10,583	\$ \$	9,522 - 9,522	\$ \$	8,887 - 8,887

	Responsible Officer	Account Number		2019/20 Budget		2018/19 Actual		2018/19 Budget
ANIMAL CONTROL Operating Expenditure								
Employee Costs - Conferences & Training Employee Costs - Salaries Employee Costs - Superannuation Employee Costs - Uniforms, Clothing & Accessories Employee Costs - Workers Compensation Insurance Office Expenses - Advertising Office Expenses - Minor Furniture & Equipment Purchases Operating Expenses (PC) - Other Operating Costs Vehicle Running Costs - Motor Vehicle Allocations Building & Grounds (PC) - Building Maintenance Building & Grounds (PC) - Building Operating Admin Services Allocation Sub-total - Cash Non Cash Expenses - Depreciation - Furniture & Fittings Non Cash Expenses - Depreciation - Land & Buildings Non Cash Expenses - Depreciation - Plant & Equipment Non Cash Expenses - Annual Leave Accrual Non Cash Expenses - Long Service Leave Accrual Non Cash Expenses - Loss on Sale of Assets Sub-total - Non Cash	RANGER RANGER RANGER RANGER EMCS RANGER RANGER RANGER RANGER RANGER ACCOUNTANT	20078.0029 20078.0130 20078.0141 20078.0266 20078.0043 20079.0005 20080.0312 20514.0182 20083.0011 20081.0308 20082.0034 20082.0035 20082.0036 20082.0310 20082.0310 20082.0078	***	(3,000) (48,527) (8,327) (450) (1,577) - (1,000) (3,500) (500) (500) (53,541) (124,422) - (1,695) (5,068) - - - - (6,763)	\$ \$ \$ \$ \$ \$ \$ \$ \$ \$ \$ \$ \$ \$ \$	(1,298) (52,111) (9,551) (178) (1,505) (378) (325) (3,522) (2,759) (108) (48,992) (120,727) - (1,994) (5,018) - (3,095) (10,107)	****	(3,000) (56,338) (8,741) (400) (1,831) - (1,000) (2,500) (3,500) - (500) (50,848) (128,658) - (2,081) (5,851) - (612) - (8,544)
Total Operating Expenditure			\$	(131,185)	\$	(130,834)	\$	(137,201)
Operating Income Other Revenue - Dog Registrations Other Revenue - Fines & Penalties Other Revenue - Fines & Penalties Written Off Other Revenue - Pound Fees Grant Revenue - Animal Control Sub-total - Cash Non Cash Revenue - Profit on Sale of Assets Total Operating Income	RANGER RANGER RANGER RANGER RANGER ACCOUNTANT	10047.0041 10047.0049 10047.0472 10047.0101 10049.0089 10044.0106	\$ \$ \$ \$ \$ \$ \$ \$	14,000 1,000 - 1,000 - 16,000 - 16,000	\$ \$ \$ \$ \$ \$ \$ \$	14,346 - - 668 - 15,014 - 15,014	\$ \$ \$ \$ \$ \$ \$	13,500 1,000 - 1,000 - 15,500 - 15,500
OTHER LAW, ORDER & PUBLIC SAFETY			Ť	-,	·	-,-	·	.,
Operating Expenditure Employee Costs - Salaries Employee Costs - Superannuation Office Expenses - Advertising Other Expenses - CCTV Camera Maintenance Other Expenses - Roadwise Security & Vandalism (PC) - Security & Vandalism Admin Services Allocation Sub-total - Cash Non Cash Expenses - Depreciation - Furniture & Fittings Non Cash Expenses - Depreciation - Land & Buildings Non Cash Expenses - Depreciation - Plant, Machinery & Non Cash Expenses - Loss on Sale of Assets Sub-total - Non Cash	RANGER RANGER RANGER BLDG SRVR EMWS RANGER ACCOUNTANT ACCOUNTANT ACCOUNTANT ACCOUNTANT	20084.0130 20084.0141 20085.0003 20086.0376 20086.0374 20515.0280 20087.0308 20088.0034 20088.0035 20088.0036 20088.0078	\$\$\$\$\$\$\$\$\$\$\$\$\$	(2,939) - (10,000) (10,000) (3,000) (34,170) (60,109) (6,565) (12,889) - (19,454)	\$ \$ \$ \$ \$ \$ \$ \$ \$ \$ \$ \$	(2,207) (10,586) (514) - (31,266) (44,573) (6,500) (15,164) - (21,664)	\$\$\$\$\$\$\$\$\$\$\$\$	(2,910) (8,000) (2,000) (3,000) (32,452) (48,362) (7,070) (16,909) (23,979)
Total Operating Expenditure			\$	(79,564)	\$	(66,237)	\$	(72,341)
Operating Income Other Revenue - Fines & Penalties Other Revenue - Fines & Penalties Adjustments Other Revenue - Reimbursements - Other Sub-total - Cash Non Cash Revenue - Profit on Sale of Assets Total Operating Income	RANGER RANGER RANGER ACCOUNTANT	10051.0049 10051.0472 10051.0229 10048.0106	\$ \$ \$ \$ \$ \$		\$ \$ \$ \$ \$ \$	- - - - -	\$ \$ \$ \$ \$ \$	- - - - -
TOTAL LAW, ORDER AND PUBLIC SAFETY OPERATING EXTOTAL LAW, ORDER AND PUBLIC SAFETY OPERATING IN			\$	(950,703) 249,660	\$	(904,490) 230,802		(976,470) 218,448

	Responsible Officer	Account Number	2019/20 Budget		2018/19 Actual	2018/19 Budget
PROGRAM 7 - HEALTH						
HEALTH ADMINISTRATION & INSPECTION Operating Expenditure						
Employee Costs - Conferences & Training Employee Costs - Salaries Employee Costs - Superannuation Employee Costs - Relief Salaries / Contractor Employee Costs - Uniforms, Clothing & Accessories Employee Costs - Workers Compensation Insurance Office Expenses - Advertising Office Expenses - Telephone Other Expenses - Other Operating Costs Vehicle Running Costs - Motor Vehicle Admin Services Allocation Sub-total - Cash	EHO EHO EHO EHO EMCS EHO EHO EHO EHO EMCS ACCOUNTANT	20111.0029 20111.0130 20111.0141 20111.0264 20111.0266 20111.0043 20112.0003 20112.0144 20113.0312 20711.0182 20114.0308	\$ (10,000) \$ - \$ (38,360) \$ (191,920)	(7) \$ \$ \$ \$ \$ \$ \$ \$ \$ \$ \$ \$ \$ \$ \$ \$ \$ \$ \$	(1,796) (94) - (1,572) - (35,106) (175,798)	\$ (97,521) \$ (10,430) \$ (30,000) \$ (400) \$ (3,169) \$ (500) \$ (500) \$ (4,000) \$ - \$ (36,434) \$ (196,955)
Non Cash Expenses - Depreciation - Furniture & Fittings Non Cash Expenses - Depreciation - Land & Buildings Non Cash Expenses - Depreciation - Plant, Machinery & Non Cash Expenses - Annual Leave Accrual Non Cash Expenses - Long Service Leave Accrual Non Cash Expenses - Loss on Sale of Assets Sub-total - Non Cash Total Operating Expenditure	ACCOUNTANT ACCOUNTANT ACCOUNTANT ACCOUNTANT ACCOUNTANT ACCOUNTANT	20115.0034 20115.0035 20115.0036 20115.0309 20115.0310 20115.0078	\$ - \$ - \$ - \$ - \$ - \$ (191,92	\$ \$ \$ \$ \$ \$ \$ \$ \$ \$ \$ \$ \$ \$ \$ \$ \$ \$ \$	- - - -	\$ - \$ - \$ - \$ (1,893) \$ - \$ (1,893) \$ (198,848)
Operating Income Other Revenue - Caravan Park Fees Other Revenue - Health Liquor Cert (Section 39) Fees Other Revenue - Licence Fees Other Revenue - Lodging Houses Fees Other Revenue - Offensive Trades Fees Other Revenue - Other Fees Reimbursements - Health Assessment Fees Reimbursements - Salaries & Other Costs Sub-total - Cash Non Cash Revenue - Profit on Sale of Assets Total Operating Income	EHO EHO EHO EHO EHO EHO EHO EHO ACCOUNTANT	10069.0428 10069.0431 10069.0072 10069.0429 10069.0430 10069.0248 10067.0229 10067.0219	\$ 760 \$ 100 \$ 600 \$ 1,370 \$ 2,680 \$ 10,300 \$ 50 \$ 15,866 \$ 15,866	\$ \$ \$ \$ \$ \$ \$ \$ \$ \$ \$ \$	175 - - - 1,050 508 - 1,733	\$ 1,400 \$ - \$ 1,000 \$ - \$ 4,000 \$ 50 \$ 50 \$ - \$ 7,210 \$ - 7,210
PREVENTIVE SERVICES - OTHER (Medical Centre) Operating Expenditure Building & Grounds (PC) - Building Maintenance Building & Grounds (PC) - Building Operating Building & Grounds (PC) - Grounds Maintenance Admin Services Allocation Sub-total - Cash Non Cash Expenses - Depreciation - Furniture & Fittings Non Cash Expenses - Depreciation - Land & Buildings Non Cash Expenses - Depreciation - Plant & Equipment Non Cash Expenses - Depreciation - Infrastructure Non Cash Expenses - Loss on Sale of Assets Sub-total - Non Cash Total Operating Expenditure	BLDG SRVR BLDG SRVR EMWS ACCOUNTANT ACCOUNTANT ACCOUNTANT ACCOUNTANT ACCOUNTANT ACCOUNTANT	20122.0010 20122.0011 20122.0052 20124.0308 20125.0034 20125.0035 20125.0036 20125.0188 20125.0078	\$ (30,24) \$ (38,24) \$ - \$ (49,66) \$ -	\$ \$ \$ \$ \$ \$ \$ \$ \$ \$ \$ \$ \$ \$ \$ \$ \$ \$ \$	(5,305) (1,224) (27,677) (34,206) - (58,428)	\$ (28,725) \$ (36,725) \$ - \$ (60,915) \$ - \$ (1,801) \$ - \$ (62,716)
Operating Income Other Income - Medical Centre Lease Rental Sub-total - Cash Non Cash Revenue - Profit on Sale of Assets Total Operating Income TOTAL HEALTH OPERATING EXPENSES TOTAL HEALTH OPERATING INCOME	ACCOUNTANT	10072.0230 10073.0106	\$ 77,50° \$ 77,50° \$ 77,50° \$ 77,50° \$ (281,92° \$ 93,37°	\$ \$ \$ \$ \$ \$ \$ \$ \$ \$ \$ \$ \$ \$ \$ \$ \$ \$ \$	71,692 -	

	Responsible Officer	Account Number	2019/20 Budget	2018/19 Actual	2018/19 Budget
PROGRAM 8 - EDUCATION & WELFARE					
Men's Shed (Booth Street) Operating Expenditure Building & Grounds (PC) - Building Operating Admin Services Allocation Sub-total - Cash	BLDG SRVR ACCOUNTANT	20131.0011 20129.0308	\$ (1,900) \$ - \$ (1,900)	\$ - \$ (4,732)	\$ - \$ (1,957)
Non Cash Expenses - Depreciation - Furniture & Fittings Non Cash Expenses - Depreciation - Land & Buildings Non Cash Expenses - Loss on Sale of Assets Sub-total - Non Cash Total Operating Expenditure	ACCOUNTANT ACCOUNTANT ACCOUNTANT	20130.0034 20130.0035 20130.0078	\$ - \$ - \$ - \$ - \$ (1,900)	\$ - \$ - \$ - \$ - \$ (4,732)	\$ - \$ - \$ - \$ - \$ (1,957)
Operating Income Other Income - Lease Rental Sub-total - Cash Non Cash Revenue - Profit on Sale of Assets Total Operating Income	ACCOUNTANT	10811.0230 10076.0106	\$ - \$ - \$ - \$ -	\$ - \$ - \$ - \$ -	\$ - \$ - \$ - \$ -
OTHER EDUCATION Operating Expenditure Other Expenses - Donations Other Expenses - Disbursement of Rental Building & Grounds (PC) - Building Maintenance Building & Grounds (PC) - Building Operating Admin Services Allocation Sub-total - Cash Non Cash Expenses - Depreciation - Furniture & Fittings Non Cash Expenses - Depreciation - Land & Buildings Non Cash Expenses - Depreciation - Plant & Equipment Non Cash Expenses - Depreciation - Infrastructure Non Cash Expenses - Loss on Sale of Assets Sub-total - Non Cash Total Operating Expenditure	EMCS EMCS BLDG SRVR BLDG SRVR ACCOUNTANT ACCOUNTANT ACCOUNTANT ACCOUNTANT ACCOUNTANT ACCOUNTANT ACCOUNTANT	20134.0255 20134.0286 20811.0010 20811.0011 20135.0308 20136.0034 20136.0035 20136.0036 20136.0188 20136.0078	\$ (337) \$ (19,226) \$ - \$ (5,186) \$ (24,750) \$ - \$ (6,502) \$ - \$ (2,802) \$ - \$ (9,304) \$ (34,054)	\$ (19,226) \$ - \$ (4,746) \$ (31,486) \$ - \$ (7,649) \$ - \$ (3,297) \$ - \$ (10,946)	\$ (19,226) \$ - \$ (4,925) \$ (28,052) \$ - \$ (8,770) \$ - \$ (2,740) \$ - \$ (11,510)
Operating Income Grant Income - Other Education Grants Other Income - Facilities Hire Other Income - Lease Rental Other Income - Contributions Grant Income - Lotterywest Sub-total - Cash Non Cash Revenue - Profit on Sale of Assets Total Operating Income	EMSD ACCOUNTANT ACCOUNTANT ACCOUNTANT ACCOUNTANT ACCOUNTANT	10810.0089 10812.0046 10812.0230 10812.0242 10813.0213 10079.0106	\$ - \$ 24,033 \$ - \$ - \$ - \$ 24,033 \$ - \$ 24,033	\$ - 22,689 \$ \$ \$ \$ 22,689 \$	\$ - \$ 24,033 \$ - \$ - \$ 24,033 \$ - \$ 24,033

	Responsible Officer	Account Number		2019/20 Budget		2018/19 Actual		2018/19 Budget
CHILD CARE Operating Expenditure Building & Grounds (PC) - Building Maintenance Building & Grounds (PC) - Building Operating Building & Grounds (PC) - Grounds Maintenance Admin Services Allocation Sub-total - Cash Non Cash Expenses - Depreciation - Furniture & Fittings Non Cash Expenses - Depreciation - Land & Buildings Non Cash Expenses - Depreciation - Plant & Equipment Non Cash Expenses - Depreciation - Infrastructure Non Cash Expenses - Annual Leave Accrual	BLDG SRVR BLDG SRVR EMWS ACCOUNTANT ACCOUNTANT ACCOUNTANT ACCOUNTANT ACCOUNTANT ACCOUNTANT	20812.0010 20812.0011 20812.0052 20140.0308 20141.0034 20141.0035 20141.0188 20141.0309	***	(2,000) (3,000) (1,500) (1,097) (7,597) - (16,351) - (482)	\$	(4,154) (2,933) (1,722) (1,174) (9,983) - (19,237) - (477)	\$	(2,000) (3,000) - (1,042) (6,042) (500) (20,453) - (833)
Non Cash Expenses - Long Service Leave Accrual Non Cash Expenses - Loss on Sale of Assets Sub-total - Non Cash Total Operating Expenditure	ACCOUNTANT ACCOUNTANT	20141.0310 20141.0078	\$ \$ \$	(16,833) (24,431)	\$ \$ \$	(19,714) (29,697)	\$ \$ \$	(21,786) (27,828)
OTHER WELFARE Operating Expenditure Other Expenses - Donations Admin Services Allocation Sub-total - Cash Non Cash Expenses - Depreciation - Furniture & Fittings Non Cash Expenses - Depreciation - Land & Buildings Non Cash Expenses - Depreciation - Plant & Equipment Non Cash Expenses - Loss on Sale of Assets Sub-total - Non Cash Total Operating Expenditure	EMCS ACCOUNTANT ACCOUNTANT ACCOUNTANT ACCOUNTANT	20813.0255 20814.0308 20152.0034 20152.0035 20152.0036 20152.0078	\$ \$ \$ \$ \$ \$ \$ \$ \$ \$	(6,320) (1,097) (7,417) - - - - - (7,417)	\$	(10,000) (1,003) (11,003) - - - - - (11,003)		(10,000) (1,042) (11,042) - - - - - (11,042)
Operating Income Non Cash Revenue - Profit on Sale of Assets Total Operating Income	ACCOUNTANT	10088.0106	\$	- -	\$ \$	- -	\$ \$	- -
AGED & DISABLED Operating Expenditure Other Expenses - Donations Admin Services Allocation Sub-total - Cash Non Cash Expenses - Depreciation - Furniture & Fittings Non Cash Expenses - Depreciation - Land & Buildings Non Cash Expenses - Depreciation - Plant & Equipment Non Cash Expenses - Loss on Sale of Assets Sub-total - Non Cash Total Operating Expenditure	EMCS ACCOUNTANT ACCOUNTANT ACCOUNTANT ACCOUNTANT ACCOUNTANT	20150.0255 20145.0308 20146.0034 20146.0035 20146.0078	\$ \$ \$ \$ \$ \$ \$ \$ \$ \$	(750) (22,134) (22,884) - - - - - (22,884)	\$	(25,289) (20,259) (45,548) - - - - (45,548)		(25,789) (21,021) (46,810) - - - - - (46,810)
Operating Income Other Income - Reimbursements - Other Financial Income - Loan - Plantagenet Village Homes (SS) Grant Income - Collet Barker Court Sub-total - Cash Non Cash Revenue - Profit on Sale of Assets Total Operating Income	EMSD ACCOUNTANT ACCOUNTANT	10815.0229 10820.0328 10821.0542 10085.0106	\$ \$ \$ \$ \$ \$	20,746 - 20,746 - 20,746	\$ \$ \$ \$ \$	25,343 - 25,343 - 25,343	\$ \$ \$ \$ \$ \$	25,343 - 25,343 - 25,343
Borrowing Costs Capital Expenditure Principal Repayments - New SS Loan - Plantagenet Village Total Capital Expenditure	ACCOUNTANT	50822.0328	\$ \$	(128,373) (128,373)		(118,099) (118,099)		(123,777) (123,777)
Operating Expenditure Interest Repayments - New SS Loan - Plantagenet Village Total Operating Expenditure TOTAL EDUCATION AND WELFARE OPERATING EXPENSE TOTAL EDUCATION AND WELFARE OPERATING INCOME	ACCOUNTANT	20805.0328	\$ \$	(20,746) (20,746) (111,431) 44,779	\$ \$	(24,150) (24,150) - (157,562) 48,032	\$ \$ \$	(25,343) (25,343) - (152,541) 49,376

	Responsible Officer	Account Number	2019/20 Budget		2018/19 Actual	2018/1 Budge	-
PROGRAM 10 - COMMUNITY AMENITIES							
DOMESTIC REFUSE COLLECTION Operating Expenditure							
Other Expenses - Refuse Collection and Recycling (PC) Admin Services Allocation Sub-total - Cash	EMWS ACCOUNTANT	20159.0334 20157.0308	\$ (240,000 \$ (25,894 \$ (265,894) \$	(215,122) (23,674) (238,796)	\$ (24,	,000) ,591) , <i>591)</i>
Non Cash Expenses - Depreciation - Furniture & Fittings Non Cash Expenses - Depreciation - Plant & Equipment Non Cash Expenses - Loss on Sale of Assets	ACCOUNTANT ACCOUNTANT ACCOUNTANT	20158.0034 20158.0036 20158.0078	\$ (3,976 \$ - \$ -) \$ \$ \$	(3,937)	\$ (4, \$ \$,444) - -
Sub-total - Non Cash Total Operating Expenditure			\$ (3,976 \$ (269,870				,444) , 035)
Operating Income Other Revenue - Penalty Interest	ACCOUNTANT	10094.0095	\$ 1,000	\$	1,402	\$	500
Other Revenue - Refuse Service Interim Adjustments Other Revenue - Refuse Service Sub-total - Cash	ACCOUNTANT ACCOUNTANT	10094.0412 10094.0119	\$ - \$ 556,600 \$ 557,600	\$	(1,416) 324,720 <i>324,706</i>	\$ \$ 324,	500 ,720 , <i>720</i>
Non Cash Revenue - Profit on Sale of Assets Total Operating Income	ACCOUNTANT	10091.0106	\$ - \$ 557,600	\$	324,706	\$ \$ 325 ,	-
WASTE DISPOSAL SITES							
Operating Expenditure Employee Costs - Salaries Employee Costs - Superannuation	EMWS EMWS	20160.0130 20160.0141	\$ (151,958 \$ (10,000	, .	(148,978) (10,534)		,723) ,200)
Employee Costs - Uniforms, Clothing & Accessories Employee Costs - Workers Compensation Insurance Other Expenses - Telephone	EMWS ACCOUNTANT EMWS	20160.0266 20160.0043 20162.0144	\$ - \$ (1,618 \$ (1,000		(1,556) (686)	\$ (1,	(400) ,857) (500)
Other Expenses - Water Monitoring & Reporting Other Expenses - Post Closure Plan	EMWS EMWS	20162.0285 20162.0535	\$ (15,000 \$ (20,000))) \$		\$ (15, \$,000)
Other Expenses - Western Cell Expansion Other Expenses - New Waste Site Investigations Refuse Site Maintenance (PC)	EMWS EMWS EMWS	20162.0536 20162.0544 20165.0052	\$ (30,000 \$ (15,000 \$ (400,000) \$	(355,059)	\$ \$ \$ (425,	-,000)
Admin Services Allocation Sub-total - Cash Non Cash Expenses - Depreciation - Furniture & Fittings	ACCOUNTANT ACCOUNTANT	20163.0308 20164.0034	\$ (42,296 \$ (686,871 \$ -				,168) , <i>849)</i>
Non Cash Expenses - Depreciation - Land & Buildings Non Cash Expenses - Depreciation - Plant, Machinery &	ACCOUNTANT ACCOUNTANT	20164.0035 20164.0036	\$ (10,544 \$ (18,029) \$) \$	(12,405) (17,850)	\$ (10, \$ (20,	,644) ,469)
Non Cash Expenses - Depreciation - Infrastructure Non Cash Expenses - Loss on Sale of Assets Sub-total - Non Cash	ACCOUNTANT ACCOUNTANT	20164.0188 20164.0078	\$ - \$ (42,350	\$) \$	(15,567) - (45,822)	\$ <i>\$ (42,</i>	,481) - , <i>594)</i>
Total Operating Expenditure			\$ (729,221) \$	(619,801)	\$ (682,	,442)
Operating Income Rates Income - Penalty Interest Rates Income - Waste Facilities Rate	ACCOUNTANT ACCOUNTANT	10816.0095 10816.0233	\$ - \$ 194,376		475 173,450	\$ \$ 173,	- ,450
Rates Income - Levy Adjustments Other Revenue - Sale of Surplus Materials & Scrap Other Revenue - Tipping Fees	ACCOUNTANT EMWS EMWS	10816.0412 10094.0406 10098.0147	\$ - \$ 45,000 \$ 180,000		336 44,384 120,848	\$ \$ 40, \$ 100,	- ,000 ,000
Transfers from Reserves Sub-total - Cash Non Cash Revenue - Profit on Sale of Assets	EMCS ACCOUNTANT	10099.0486 10095.0106	\$ 50,000 \$ 469,376 \$ -		- 339,493 -	\$ <i>\$313,</i> \$	- ,450 -
Total Operating Income	7,0000,117,111	10000.0100	\$ 469,376		339,493	\$ 313,	450
SANITATION OTHER Operating Income							
Other Income - Compost Bins and Aerators Other Income - Septic Tank Fees Total Operating Income	EHO EHO	11011.0120 11011.0408	\$ 500 \$ 8,000 \$ 8,500	\$	- 5,428 5,428	\$ 8,	,000 ,000 ,000
PROTECTION OF THE ENVIRONMENT Operating Expenditure							
Abandoned Vehicles (PC) Other Expenses - Donations Admin Services Allocation	RANGER EMCS ACCOUNTANT	21015.0288 21013.0255 21016.0308	\$ (3,000 \$ - \$ (1,416	\$	(1,822) - (1,295)	\$,000) - ,345)
Total Operating Expenditure	ACCOUNTAIN	21010.0000	\$ (4,416		(3,117)		,3 45)
Operating Income Other Income - Fines & Penalties Other Income - Reimburgements - Other	RANGER	11012.0049	\$ -	\$	-	\$	-
Other Income - Reimbursements - Other Total Operating Income	RANGER	11012.0229	\$ - \$ -	\$ \$	-	\$ \$	-

	Responsible Officer	Account Number	2019/20 Budget		2018/19 Actual		2018/19 Budget
TOWN PLANNING Operating Expenditure							
Employee Costs - Conferences & Training Employee Costs - Salaries Employee Costs - Superannuation Employee Costs - Uniforms, Clothing & Accessories Employee Costs - Workers Compensation Insurance Office Expenses - Advertising Office Expenses - Telephone Other Expenses - Telephone Other Expenses - Other Operating Costs Other Expenses - Professional Services Other Expenses - Boundary Adjustments/Amalgamations Vehicle Running Costs - Motor Vehicle Allocations Admin Services Allocation Sub-total - Cash Non Cash Expenses - Depreciation - Plant, Machinery & Non Cash Expenses - Annual Leave Accrual Non Cash Expenses - Loss on Sale of Assets Sub-total - Non Cash Total Operating Expenditure	EMSD EMSD EMSD EMSD EMSD EMSD EMSD EMSD	20171.0029 20171.0130 20171.0141 20171.0266 20171.0043 20172.0003 20172.0144 20173.0085 20173.0312 20173.0019 21014.0182 20174.0308 20175.0036 20175.0309 20175.0310 20175.0078	\$ (7,00 \$ (150,33 \$ (19,39 \$ \$ (4,88 \$ (4,00 \$ (1,00 \$ (10,00 \$ (10,00 \$ (78,58 \$ (289,20 \$ (6,33 \$ \$ \$ (6,33 \$ (295,53	\$55 \$56 \$56 \$56 \$56 \$56 \$56 \$56 \$56 \$56	(6,275) - - -	\$\$\$\$\$\$\$\$\$\$\$\$\$\$\$\$\$\$\$	(3,500) (243,105) (36,256) - (8,110) (5,000) (1,000) (1,000) (10,000) (10,000) (74,631) (405,603) (13,637) - (4,651) - (18,288) (423,891)
			· (===,==	, ,	(00 1,11 1,	•	(1=0,001)
Operating Income Reimbursements - Other - Advertising Reimbursements - Salaries Other Revenue - Development Application Fee Other Revenue - Enquiry Fee Other Revenue - Planning Liquor Cert (Section 40) Other Revenue - Rezoning Fees Other Revenue - Subdivision Clearance Fees Sub-total - Cash Non Cash Revenue - Profit on Sale of Assets Total Operating Income	EMSD ACCOUNTANT EMSD EMSD EMSD EMSD EMSD EMSD ACCOUNTANT	10103.0229 10103.0219 10105.0038 10105.0409 10105.0417 10105.0234 10105.0139	\$ 1,00 \$ - \$ 13,00 \$ 10 \$ 20 \$ 2,00 \$ 2,00 \$ 18,30 \$ - \$ 18,30	\$ \$ \$ \$ \$ \$ \$ \$ \$ \$ \$ \$ \$ \$ \$ \$ \$ \$ \$	1,189 - 10,786 66 189 - 2,560 14,790	\$ \$ \$ \$ \$ \$ \$ \$ \$ \$	1,000 - 13,000 100 200 2,000 2,000 18,300 - 18,300
CEMETERIES							
Operating Expenditure Cemeteries Maintenance (PC) Kendenup Cemetery - Construct Internal Roads Admin Services Allocation Sub-total - Cash Non Cash Expenses - Depreciation - Land & Buildings Non Cash Expenses - Depreciation - Plant & Equipment Non Cash Expenses - Depreciation - Infrastructure Non Cash Expenses - Loss on Sale of Assets Sub-total - Non Cash Total Operating Expenditure	EMWS EMWS ACCOUNTANT ACCOUNTANT ACCOUNTANT ACCOUNTANT ACCOUNTANT	20181.0052 20182.0252 20179.0308 20180.0035 20180.0036 20180.0188 20180.0078	\$ (80,00 \$ (15,00 \$ (8,02 \$ (103,02 \$ (2,74 \$ (6,92 \$ - \$ (10,10 \$ (113,12	0) \$ 2) \$ 2) \$ 7) \$ 3) \$ 3) \$	(3,232) (429) (6,854)	\$ \$ \$ \$ \$ \$ \$ \$ \$	(75,000) (15,000) (7,618) (97,618) (3,366) (472) (2,250) - (6,088) (103,707)
Operating Income Non Cash Revenue - Profit on Sale of Assets Other Income - Cemetery Fees & Charges Total Operating Income	ACCOUNTANT ACCOUNTANT	10107.0106 11013.0237	\$ - \$ 45,00 \$ 45,0 0		38,882 38,882	\$ \$	- 45,000 45,000

	Responsible Officer	Account Number	2019/20 Budget	2018/19 Actual	2018/19 Budget
OTHER COMMUNITY AMENITIES Operating Expenditure Public Conveniences (PC) - Building Maintenance Public Conveniences (PC) - Building Operating Caravan Waste Dump Point - Maintenance Admin Services Allocation Sub-total - Cash Non Cash Expenses - Depreciation - Furniture & Fittings Non Cash Expenses - Depreciation - Land & Buildings Non Cash Expenses - Depreciation - Plant & Equipment Non Cash Expenses - Loss on Sale of Assets Sub-total - Non Cash Total Operating Expenditure	BLDG SRVR BLDG SRVR EHO ACCOUNTANT ACCOUNTANT ACCOUNTANT ACCOUNTANT ACCOUNTANT	21017.0010 21017.0011 21020.0052 21019.0308 21018.0034 21018.0035 21018.0036 21018.0078	\$ (5,000 \$ (25,000 \$ (10,536 \$ (41,536 \$ - \$ (2,761 \$ - \$ (2,761 \$ (44,297	(30,899) (232) (8) (9,640) (8) (44,832) (8) (3,248) (8) (3,248) (9) (3,248)	\$ (22,000) \$ (1,000) \$ (10,006) \$ (38,006) \$ - \$ (3,366) \$ - \$ (3,366)
Operating Income Non Cash Revenue - Profit on Sale of Assets Total Operating Income	ACCOUNTANT	11015.0106	\$ - \$ -	\$ - \$ -	\$ - \$ -
TOTAL COMMUNITY AMENITIES OPERATING EXPENSES TOTAL COMMUNITY AMENITIES OPERATING INCOME			\$ (1,456,466 \$ 1,098,776	\$ (1,361,917) \$ 723,299	\$ (1,524,792) \$ 712,470
PROGRAM 11 - RECREATION & CULTURE PUBLIC HALLS & CIVIC CENTRES Operating Expenditure Building & Grounds (PC) - Building Maintenance Building & Grounds (PC) - Building Operating Building & Grounds (PC) - Grounds Maintenance Other Expenses - Minor Furniture and Equipment Other Expenses - Donations Kamballup Hall - Demolish Admin Services Allocation Sub-total - Cash Non Cash Expenses - Depreciation - Furniture & Fittings Non Cash Expenses - Depreciation - Land & Buildings Non Cash Expenses - Depreciation - Infrastructure Non Cash Expenses - Loss on Sale of Assets Sub-total - Non Cash Total Operating Expenditure	BLDG SRVR BLDG SRVR EMWS BLDG SRVR EMCS BLDG SRVR ACCOUNTANT ACCOUNTANT ACCOUNTANT ACCOUNTANT ACCOUNTANT ACCOUNTANT ACCOUNTANT	20193.0010 20193.0011 20193.0052 20190.0085 20190.0255 20191.0308 20192.0034 20192.0035 20192.0036 20192.0188 20192.0078	\$ (20,000 \$ (45,000 \$ (10,000 \$ (2,000 \$ - \$ - \$ (41,375 \$ (118,375 \$ (5,232 \$ (116,317 \$ - \$ (2,672 \$ - \$ (124,221 \$ (242,596	(46,884) (11,570) (11,570) (11,570) (11,570) (26,900) (37,860) (37,860) (37,860) (443,218) (5,180) (136,843) (2,646) (2,646) (2,646) (144,669)	\$ (45,000) \$ (5,000) \$ - \$ (30,000) \$ (39,294) \$ (139,294) \$ (5,241) \$ (143,448) \$ - \$ (1,515) \$ - \$ (150,204)
Operating Income Other Revenue - Kendenup Hall Other Revenue - Narrikup Hall Other Revenue - Plantagenet District Hall Sub-total - Cash Non Cash Revenue - Profit on Sale of Assets Total Operating Income	ACCOUNTANT ACCOUNTANT ACCOUNTANT ACCOUNTANT	10109.0420 10109.0421 10109.0418 10106.0106	\$ 500 \$ 400 \$ - \$ 900 \$ - \$ 900	\$ 451 \$ 715 \$ 3,370 \$ 4,536 \$ - \$ 4,536	\$ 500 \$ 400 \$ - \$ 900 \$ - \$ 900

	Responsible Officer	Account Number	2019/20 Budget		2018/19 Actual						2018/19 Budget
MOUNT BARKER SWIMMING POOL Operating Expenditure											
Employee Costs - Conferences & Training	POOL MGR	20194.0029	\$ (3,500)	Ф	(3.980)	Ф	(3,500)				
Employee Costs - Conferences & Training Employee Costs - Salaries	POOL MGR	20194.0130	\$ (156,005)		(158,137)		(155,668)				
Employee Costs - Superannuation	POOL MGR	20194.0141	\$ (20,900)		(20,557)		(22,019)				
Employee Costs - Uniforms, Clothing & Accessories	POOL MGR	20194.0266	\$ (20,000)	\$	(987)		(500)				
Employee Costs - Workers Compensation Insurance	EMCS	20194.0043	\$ (5,070)		(3,721)		(4,962)				
Other Expenses - Professional Services	EMSD	20196.0030	\$ (62,000)		-	\$	(62,000)				
Other Expenses - Kiosk Supplies	POOL MGR	20196.0295	\$ (15,000)		(9,677)	\$	(15,000)				
Other Expenses - Minor Furniture & Equipment Purchases	POOL MGR	20196.0085	\$ (5,000)	\$	(3,965)	\$	(8,000)				
Other Expenses - Other Operating Costs	POOL MGR	20196.0312	\$ (5,000)	\$	(4,807)	\$	(5,000)				
Building & Grounds (PC) - Facility Maintenance	POOL MGR	20199.0010	\$ (6,000)	\$	(3,566)	\$	(6,000)				
Building & Grounds (PC) - Facility Operating	POOL MGR	20199.0011	\$ (40,000)	\$	(41,015)	\$	(40,000)				
Building & Grounds (PC) - Grounds Maintenance	POOL MGR	20199.0052	\$ (2,500)	\$	(690)	\$	(2,500)				
Admin Services Allocation	ACCOUNTANT	20197.0308	\$ (47,251)	\$	(43,236)	\$	(44,874)				
Sub-total - Cash			\$ (368,225)	\$	(294,338)	\$	(370,023)				
Non Cash Expenses - Depreciation - Furniture & Fittings	ACCOUNTANT	20198.0034	\$ (3,923)		(3,884)		(7,178)				
Non Cash Expenses - Depreciation - Land & Buildings	ACCOUNTANT	20198.0035	\$ (5,313)	\$	(6,251)	\$	(5,790)				
Non Cash Expenses - Depreciation - Plant, Machinery &	ACCOUNTANT	20198.0036	\$ (3,932)	\$	(3,893)	\$	(5,630)				
Non Cash Expenses - Depreciation - Infrastructure	ACCOUNTANT	20198.0188	\$ (107,741)	\$	(106,674)	\$	(131,793)				
Non Cash Expenses - Annual Leave Accrual	ACCOUNTANT	20198.0309	\$ -	\$	-	\$	-				
Non Cash Expenses - Long Service Leave Accrual	ACCOUNTANT	20198.0310	\$ -	\$	-	\$	(3,177)				
Non Cash Expenses - Loss on Sale of Assets	ACCOUNTANT	20198.0078	\$ -	\$	-	\$	-				
Sub-total - Non Cash			\$ (120,909)	\$	(120,702)	\$	(153,568)				
Total Operating Expenditure			\$ (489,134)	\$	(415,040)	\$	(523,592)				
Operating Income											
Grant Income - Swimming Pool Subsidy	POOL MGR	11100.0089	\$ -	\$	-	\$	-				
Other Revenue - Entry Fees	POOL MGR	10113.0044	\$ 30,000	\$	33,697	\$	30,000				
Other Revenue - Facilities Hire	POOL MGR	10113.0046	\$ 1,000	\$	-	\$	1,000				
Other Revenue - Other Fees & Charges	POOL MGR	10113.0248	\$ -	\$	164	\$	-				
Other Revenue - Kiosk Sales	POOL MGR	10113.0238	\$ 17,000	\$	16,925	\$	15,000				
Other Revenue - Season passes	POOL MGR	10113.0136	\$ 18,000	\$	18,859	\$	15,000				
Sub-total - Cash			\$ 66,000	\$	69,645	\$	61,000				
Non Cash Revenue - Profit on Sale of Assets	ACCOUNTANT	10110.0106	\$ -	\$	-	\$	-				
Total Operating Income			\$ 66,000	\$	69,645	\$	61,000				
Operating Surplus / (Deficit)			\$ (423, 134)	\$ \$	(345,395)	\$ \$	(462,592)				

	Responsible Officer	Account Number	2019/20 Budget	2018/19 Actual		2018/19 Budget
REC.CENTRE						
Operating Expenditure					_	
Employee Costs - Conferences & Training	REC CTR MGR	21100.0029	\$ (4,000)	(1,842)		(4,000)
Employee Costs - Salaries	REC CTR MGR	21100.0130	\$ (189,208)	(177,356)		(184,061)
Employee Costs - Superannuation	REC CTR MGR	21100.0141	\$ (20,765)	(19,932)		(20,257)
Employee Costs - Uniforms, Clothing & Accessories	REC CTR MGR	21100.0266	\$ -	\$ (1,300)		(1,600)
Employee Costs - Workers Compensation Insurance	EMCS	21100.0043	\$ (6,149)	(4,360)		(5,982)
Employee Costs - Telephone	REC CTR MGR	21101.0144	\$ (2,500)	(2,122)		(2,500)
Other Expenses - Courses & Programs	REC CTR MGR	21102.0298	\$ (8,000)	(6,130)		(8,000)
Other Expenses - Kiosk Supplies	REC CTR MGR	21102.0295	\$ (5,000)	(3,692)		(5,000)
Other Expenses - Minor Furniture & Equipment Purchases	REC CTR MGR	21102.0085	\$ (5,000)	(3,581)		(5,000)
Other Expenses - Other Operating Costs	REC CTR MGR	21102.0312	\$ (25,000)	(18,064)		(25,000)
Other Expenses - School Holiday Programs	REC CTR MGR	21102.0299	\$ (2,000)	(1,635)		(2,000)
Building & Grounds (PC) - Building Maintenance	REC CTR MGR	21104.0010	\$ (10,000)	(8,678)		(10,000)
Building & Grounds (PC) - Building Operating	REC CTR MGR	21104.0011	\$ (20,000)	(17,831)		(20,000)
Building & Grounds (PC) - Grounds Maintenance	REC CTR MGR	21104.0052	\$ (1,000)	(824)		(1,000)
Building & Grounds - Building Projects (Gym Expansion)	REC CTR MGR	21104.0252	\$ (25,000)	-	\$	-
Admin Services Allocation	ACCOUNTANT	21103.0308	\$ (53,402)	(48,866)		(50,716)
Sub-total - Cash			\$ (377,025)	(316,213)		(345,117)
Non Cash Expenses - Depreciation - Furniture & Fittings	ACCOUNTANT	21105.0034	\$ (1,635)	(1,619)	\$	(1,888)
Non Cash Expenses - Depreciation - Land & Buildings	ACCOUNTANT	21105.0035	\$ -	\$ -	\$	-
Non Cash Expenses - Depreciation - Plant, Machinery &	ACCOUNTANT	21105.0036	\$ -	\$ -	\$	-
Non Cash Expenses - Annual Leave Accrual	ACCOUNTANT	21105.0309	\$ -	\$ -	\$	-
Non Cash Expenses - Long Service Leave Accrual	ACCOUNTANT	21105.0310	\$ -	\$ -	\$	(133)
Non Cash Expenses - Loss on Sale of Assets	ACCOUNTANT	21105.0078	\$ -	\$ -	\$	-
Sub-total - Non Cash			\$ (1,635)	\$ (1,619)	\$	(2,020)
Total Operating Expenditure			\$ (378,660)	\$ (317,832)	\$	(347,137)
Operating Income						
Other Income - Entry Fees	REC CTR MGR	11101.0044	\$ 25,000	\$ 29,895	\$	25,000
Other Income - Facilities Hire	REC CTR MGR	11101.0046	\$ 2,000	\$ 2,403	\$	2,000
Other Income - Kiosk Sales	REC CTR MGR	11101.0238	\$ 7,000	\$ 4,770	\$	7,000
Other Income - Membership Fees	REC CTR MGR	11101.0410	\$ 65,000	\$ 74,078	\$	60,000
Other Income - Other Operating Income	REC CTR MGR	11101.0232	\$ 5,000	\$ 10,694	\$	3,000
Other Income - Other Programs and Courses	REC CTR MGR	11101.0477	\$ 5,000	\$ 3,886	\$	5,000
Grant Income - Active After School	REC CTR MGR	11108.0178	\$ -	\$ -	\$	-
Reimbursements - Education Dep't	REC CTR MGR	11102.0227	\$ 10,000	\$ 20,921	\$	15,000
Sub-total - Cash			\$ 119,000	\$ 146,647	\$	117,000
Non Cash Revenue - Profit on Sale of Assets	ACCOUNTANT	10115.0106	\$ -	\$ -	\$	-
Total Operating Income			\$ 119,000	\$ 146,647	\$	117,000
Operating Surplus / (Deficit)			\$ (259,660)	\$ - (171,185)	\$ <i>\$</i>	(230, 137)

	Responsible Officer	Account Number		2019/20 Budget		2018/19 Actual		2018/19 Budget
PARKS & RECREATION GROUNDS Operating Expenditure								
Building Mtce (PC) - Building Maintenance	BLDG SRVR	20211.0010	\$	(40,000)	Ф	(34,037)	Ф	(32,000)
Building Mice (PC) - Building Operating	BLDG SRVR BLDG SRVR	20211.0010	\$	(50,900)		(46,961)		(60,900)
Parks Mtce (PC) - Sounness Park Maintenance	EMWS	20211.0011	\$	(55,000)		(53,336)		(60,000)
Parks Mtce (PC) - Frost Park Maintenance	EMWS	20212.0000	\$	(190,000)		(185,250)		(185,000)
Parks Mtce (PC) - Other Facilities Maintenance	EMWS	20212.0047	\$	(215,000)		(215,896)		(200,000)
Parks Mtce (PC) - Playground Maintenance	EMWS	20212.0469	\$	(5,000)		(7,345)		(5,000)
Parks Mtce (PC) - Facilities Operating	EMWS	20212.0048	\$	(20,000)		(13,707)		(40,000)
Reserve Mtce - Deane / Ingoldby Public Open Space	EMWS	20219.0047	\$	(45,000)		(13,707)	\$	(45,000)
Employee Costs - Apprentice / Trainee	EMWS	20206.0351	\$	(40,000)		(25,877)	\$	(40,000)
Other Expenses - Donations	EMCS	20208.0255	\$	(24,440)		(25,260)		(20,559)
Admin Services Allocation	ACCOUNTANT	20209.0308	\$	(61,324)		(56,113)		(58,239)
Sub-total - Cash	7.00001117.111	_0_00.0000	\$	(746,663)		(663,782)		(746,699)
Non Cash Expenses - Depreciation - Furniture & Fittings	ACCOUNTANT	20210.0034	\$	-	\$	-	\$	-
Non Cash Expenses - Depreciation - Land & Buildings	ACCOUNTANT	20210.0035	\$	(195,662)	\$	(230,190)	\$	(239,241)
Non Cash Expenses - Depreciation - Plant, Machinery &	ACCOUNTANT	20210.0036	\$	-	\$	-	\$	-
Non Cash Expenses - Depreciation - Infrastructure	ACCOUNTANT	20210.0188	\$	(202,697)	\$	(198,723)	\$	(204,675)
Non Cash Expenses - Annual Leave Accrual	ACCOUNTANT	20210.0309	\$	-	\$	-	\$	-
Non Cash Expenses - Long Service Leave Accrual	ACCOUNTANT	20210.0310	\$	-	\$	-	\$	_
Non Cash Expenses - Loss on Sale of Assets	ACCOUNTANT	20210.0078	\$	-	\$	-	\$	-
Sub-total - Non Cash			\$	(398,359)	\$	(428,913)	\$	(443,916)
Total Operating Expenditure			\$	(1,145,022)	\$	(1,092,695)	\$	(1,190,615)
Operating Income								
Reimbursements - Other	EMCS	10118.0229	\$	5,000	\$	2,303	\$	10,000
Contributions - Other Contributions	EMCS	10119.0200	\$	· -	\$	-	\$	-
Other Revenue - Facilities Hire	EMCS	10120.0046	\$	2,500	\$	6,656	\$	2,500
Other Revenue - Frost Park	EMCS	10120.0426	\$	7,000	\$	4,857	\$	7,000
Other Revenue - Sounness Park	EMCS	10120.0427	\$	-	\$	-	\$	5,000
Sub-total - Cash			\$	14,500	\$	13,816	\$	24,500
Non Cash Revenue - Profit on Sale of Assets	ACCOUNTANT	10117.0106	\$	-	\$	-	\$	-
Total Operating Income			\$	14,500	\$	13,816	\$	24,500
Borrowing Costs								
Capital Expenditure								
Principal Repayments - Loan 94 - Sounness Park	ACCOUNTANT	51152.0467	\$	(38,940)		(37,486)		(37,486)
Total Capital Expenditure			\$	(38,940)		(37,486)		(37,486)
A					\$	-	\$	-
Operating Expenditure	4000111174117	00007.0407	Φ.	(7.50.t)	\$	(0.000)	\$	- (0.076)
Financial Expenses - Loan 94 - Sounness Park	ACCOUNTANT	20207.0467	\$	(7,524)	\$	(8,882)	\$	(8,978)
Total Operating Expenditure			\$	(7,524)	\$	(8,882)	\$	(8,978)

	Responsible Officer	Account Number	2019/20 Budget		2018/19 Actual		2018/19 Budget
LIBRARY SERVICES							
Mount Barker Library & Art Gallery							
Operating Expenditure							
Employee Costs - Conferences & Training	LIBRARIAN	20213.0029	\$ (2,000)	\$	(519)	\$	(2,000)
Employee Costs - Salaries	LIBRARIAN	20213.0130	\$ (134,377)		(126,616)		(122,279)
Employee Costs - Superannuation	LIBRARIAN	20213.0141	\$ (15,154)		(14,738)	\$	(14,328)
Employee Costs - Uniforms, Clothing & Accessories	LIBRARIAN	20213.0266	\$ -	\$	-	\$	-
Employee Costs - Workers Compensation Insurance	EMCS	20213.0043	\$ (4,270)		(2,903)	\$	(3,974)
Office Expenses - Advertising	LIBRARIAN	20214.0003	\$ (1,000)		(219)		(1,000)
Office Expenses - Office Equipment Maintenance	LIBRARIAN	20214.0268	\$ (3,000)		(3,658)		(3,000)
Office Expenses - Software Support Contracts	LIBRARIAN	20214.0270	\$ (10,000)		(4,682)	\$	(15,000)
Office Expenses - Printing & Stationery	LIBRARIAN	20214.0103	\$ (3,000)		(1,842)	\$	(3,000)
Office Expenses - Telephone	LIBRARIAN	20214.0144	\$ (6,000)		(5,298)		(4,000)
Other Expenses - Insurances	LIBRARIAN	20215.0064	\$ (500)		(41)		(500)
Other Expenses - Local Collection	LIBRARIAN	20215.0369	\$ (2,000)		(1,927)		(2,000)
Other Expenses - Minor Furniture & Equipment Purchases	LIBRARIAN	20215.0085	\$ (3,000)		(497)	\$	(3,000)
Other Expenses - Library Programs	LIBRARIAN	20215.0298	\$ (8,500)		(2,719)		(8,500)
Other Expenses - Regional Library Services	LIBRARIAN	20215.0170	\$ (3,000)		(2,406)		(3,000)
Other Expenses - Other Operating Costs	LIBRARIAN	20215.0312	\$ (6,000)		(1,469)	\$	(5,000)
Other Expenses - Art Restoration	LIBRARIAN	20215.0177	\$ (2,000)		-	\$	-
Building & Grounds (PC) - Building Maintenance	BLDG SRVR	20218.0010	\$ (5,000)		(2,427)	\$	(5,000)
Building & Grounds (PC) - Building Operating	BLDG SRVR	20218.0011	\$ (30,000)		(30,022)		(30,000)
Building & Grounds (PC) - Grounds Maintenance	EMWS	20218.0052	\$ (1,000)		(3,432)		(1,000)
Admin Services Allocation	ACCOUNTANT	20216.0308	\$ (83,535)		(76,437)		(79,333)
Sub-total - Cash			\$ (323,336)		(281,852)		(305,914)
Non Cash Expenses - Depreciation - Furniture & Fittings	ACCOUNTANT	20217.0034	\$ (4,942)	\$	(4,893)	\$	(5,371)
Non Cash Expenses - Depreciation - Land & Buildings	ACCOUNTANT	20217.0035	\$ -	\$	-	\$	-
Non Cash Expenses - Depreciation - Plant & Equipment	ACCOUNTANT	20217.0036	\$ -	\$	-	\$	-
Non Cash Expenses - Annual Leave Accrual	ACCOUNTANT	20217.0309	\$ -	\$	-	\$	-
Non Cash Expenses - Long Service Leave Accrual	ACCOUNTANT	20217.0310	\$ -	\$	-	\$	(1,479)
Non Cash Expenses - Loss on Sale of Assets	ACCOUNTANT	20217.0078	\$ -	\$	-	\$	-
Sub-total - Non Cash			\$ (4,942)	\$	(4,893)	\$	(6,850)
Total Operating Expenditure			\$ (328,278)	\$	(286,745)	\$	(312,764)
Operating Income							
Contributions - Other Contributions	LIBRARIAN	10123.0200	\$ 1,000	\$	2,172	\$	1,000
Other Revenue - Fines & Penalties	LIBRARIAN	10124.0049	\$ 500	\$	597	\$	500
Other Revenue - Photocopying, Faxing & Internet	LIBRARIAN	10124.0100	\$ 3,000	\$	2,791	\$	3,000
Other Revenue - Other Fees & Charges	LIBRARIAN	10124.0248	\$ 500	\$	1,116	\$	1,000
Sub-total - Cash			\$ 5,000	\$	6,676	\$	5,500
Non Cash Revenue - Profit on Sale of Assets	ACCOUNTANT	10121.0106	\$ -	\$	-	\$	-
Total Operating Income			\$ 5,000	\$	6,676	\$	5,500
Operating Surplus / (Deficit)			\$ (323,278)	\$ <i>\$</i>	(280,069)	\$ <i>\$</i>	(307,264)

	Responsible Officer	Account Number		2019/20 Budget	2018/19 Actual			2018/19 Budget
OTHER RECREATION & CULTURE (Incl Mitchell House, and Police Station Museum)								
Operating Expenditure	EMSD	20221.0356	Ф	(16,313)	ф	(12,583)	ф	(19,000)
Other Expenses - Community Programs			\$	(10,313)		,		
Other Expenses - Kidsport Program	EMSD	20221.0397	\$	-	\$	(3,323)		(30,000)
Other Expenses - Donations	EMCS	20221.0255	\$	(28,982)		(17,687)		(19,209)
Other Expenses - Other Operating Costs	EMSD	20221.0312	\$	(7,000)		-	\$	(2,000)
Other Expenses - Professional Services	EMSD	20221.0030	\$	(26,000)		-	\$	-
Other Expenses - Development of MBCC Cricket Ground	EMSD	20221.0573	\$	(22,189)		-	\$	-
Building & Grounds (PC) - Building Maintenance	BLDG SRVR	21111.0010	\$	(15,000)		(14,007)	\$	(10,000)
Building & Grounds (PC) - Building Operating	BLDG SRVR	21111.0011	\$	(56,097)		(51,934)		(62,192)
Building & Grounds (PC) - Grounds Maintenance	EMWS	21111.0052	\$	(1,000)		(547)		(3,000)
Admin Services Allocation	ACCOUNTANT	20222.0308	\$	(27,852)		(25,483)		(26,452)
Sub-total - Cash			\$	(200,433)		(125,564)		(171,852)
Non Cash Expenses - Depreciation - Furniture & Fittings	ACCOUNTANT	20223.0034	\$		\$	-	\$	-
Non Cash Expenses - Depreciation - Land & Buildings	ACCOUNTANT	20223.0035	\$	(225,518)	\$	(265,315)	\$	(283,009)
Non Cash Expenses - Depreciation - Plant & Equipment	ACCOUNTANT	20223.0036	\$	-	\$	-	\$	-
Non Cash Expenses - Depreciation - Infrastructure	ACCOUNTANT	20223.0188	\$	(50,019)		(49,038)		(49,036)
Non Cash Expenses - Loss on Sale of Assets	ACCOUNTANT	20223.0078	\$		\$	-	\$	-
Sub-total - Non Cash			\$	(275,537)		(314,353)		(332,045)
Total Operating Expenditure			\$	(475,970)	\$	(439,917)	\$	(503,898)
Operating Income								
Grant Income - Dept of Sport & Recreation	EMSD	10126.0272	\$	-	\$	7,094	\$	7,000
Grant Income - Kidsport Program	EMSD	10126.0397	\$	-	\$	3,323	\$	30,000
Contributions - Other Contributions	ACCOUNTANT	10127.0200	\$	-	\$	-	\$	-
Grant Income - AGF MBCC Junior Cricket	EMSD	10128.0272	\$	14,971	\$	-	\$	-
Reimbursements - Other	EMSD	11109.0229	\$	-	\$	11,947	\$	-
Other Income - Lease Rental	ACCOUNTANT	11106.0230	\$	1,105	\$	1,105	\$	1,105
Sub-total - Cash			\$	16,076	\$	23,469	\$	38,105
Non Cash Revenue - Profit on Sale of Assets	ACCOUNTANT	10125.0106	\$	-	\$	-	\$	-
Total Operating Income			\$	16,076	\$	23,469	\$	38,105
TOTAL RECREATION AND CULTURE OPERATING EXPENS	E:		\$	(3,067,185)		. , , ,		. , , ,
TOTAL RECREATION AND CULTURE OPERATING INCOME			\$	221,476	\$	264,789	\$	247,005

	Responsible Officer	Account Number		2019/20 Budget	2018/19 Actual		2018/19 Budget
PROGRAM 12 - TRANSPORT							
ROAD MAINTENANCE Operating Expenditure Other Expenses - Directional Signage Other Expenses - Signs Audit Other Expenses - Road Safety Audits Other Expenses - Professional Services Other Expenses - Professional Services Road Maintenance (PC) - General Road Maintenance (PC) - Tree Pruning Road Maintenance (PC) - Edge Patching Road Maintenance (PC) - Slashing & Spraying of Roads Road Maintenance - Storm Damage Contribution to Vehicle Crossovers Street Lighting - Other Operating Costs Admin Services Allocation Sub-total - Cash Non Cash Expenses - Depreciation - Plant & Equipment Non Cash Expenses - Depreciation - Footpaths Infrastructure Non Cash Expenses - Depreciation - Drainage Infrastructure Sub-total - Non Cash Total Operating Expenditure		21211.0137 21211.0302 21211.0305 21211.0306 21211.0303 20225.0126 20225.0390 20225.0391 20225.0039 20225.0021 20227.0312 21212.0308 20224.0136 20224.0189 20224.0190 20224.0192	\$ \$ \$ \$ \$ \$ \$ \$ \$ \$ \$ \$ \$ \$ \$	(155,000) (30,000) (60,000) (2,407,865) (3,000) (72,000) (77,469) (4,404,834) (3,364,980) (94,860) (167,280) (3,627,120)	\$ (2,371 \$ (28,041 \$ (7,655 \$ (1,503,911) \$ (174,455 \$ (28,824 \$ (33,512 \$ (478,635 \$ (2,178 \$ (68,558 \$ (70,884 \$ (2,399,024 \$ (3,204,826 \$ (92,046		(5,000) (3,918) (30,000) (5,000) (1,550,000) (185,000) (30,000) (30,000) (788,267) (3,000) (72,000) (73,572) (2,779,257) (3,364,980) (94,860) (167,280) (3,627,120)
Operating Income							
Grant Income - Asset Management Contributions - Contributions to Signage Contributions - Storm Damage Contributions Contributions - Roadworks Contributions Other Income - Directional Signage Loan Proceeds - Storm Damage Transfers from Reserves Total Operating Income	EMWS EMWS EMWS EMWS EMWS ACCOUNTANT EMWS	10133.0089 10134.0198 10134.0200 10134.0197 10135.0137 10134.0492 10136.0486	\$ \$ \$ \$ \$ \$ \$ \$ \$ \$	2,252,165 - 1,000 - 2,253,165	\$ - \$ 1,867,109 \$ - \$ 800 \$ - \$ 28,041 \$ 1,895,950	\$ \$ \$ \$ \$ \$ \$ \$	2,120,170 - 1,000 -
Borrowing Costs Capital Expenditure Financial Expenses - Short Term Loan - Storm Damage Total Capital Expenditure TOTAL TRANSPORT OPERATING EXPENSES TOTAL TRANSPORT OPERATING INCOME	ACCOUNTANT	20230.0492	\$ \$ \$	- - (8,031,954) 2,253,165	\$ (502,055 \$ (502,055 \$ (5,862,587 \$ 1,895,950) \$	(500,000)

	Responsible Officer	Account Number	2019/20 Budget			2018/19 Actual		2018/19 Budget	
PROGRAM 13 - ECONOMIC SERVICES									
RURAL SERVICES Operating Expenditure Other Expenses - Donations	EMCS	21305.0255	\$	(4,800)	\$	(5,750)	\$	(5,075)	
Other Expenses - Drum Muster Other Expenses - Pest Control Other Expenses - Vehicle Leases - Community Ag Ctr	EMWS EMWS ACCOUNTANT	21305.0314 21305.0313 21305.0307	\$ \$ \$	(20,000)		- (17,289)		(3,000)	
Admin Services Allocation Total Operating Expenditure	ACCOUNTANT	21306.0308	\$ \$	(17,762) (42,562)		(16,253) (39,292)		(16,869) (34,944)	
Operating Income Other Income - Drum Muster	EMWS	11305.0241	\$		\$		\$	3,000	
Other Income - Lease Rental Reimbursements - Reimbursements - Vehicles	ACCOUNTANT ACCOUNTANT	11305.0230 11306.0228	\$	20,000	\$ \$	16,040	\$ \$	10,000	
Total Operating Income			\$	20,000	\$	16,040	\$	13,000	
FERAL PIG ERADICATION PROGRAM Operating Expenditure	ACCOUNTANT	01007.0100	•	(00 500)	Φ.	(00.140)	Φ.	(05.000)	
Employee Costs - Salaries Employee Costs - Superannuation Employee Costs - Workers Compensation Insurance	ACCOUNTANT ACCOUNTANT EMCS	21307.0130 21307.0141 21307.0043	\$ \$ \$	(26,500) (5,000) (3,000)	\$	(38,140) (3,623) (2,519)	\$	(25,000) (5,000) (4,500)	
Other Expenses - Disbursement of Funds Other Operating Costs (PC)	ACCOUNTANT ACCOUNTANT	21308.0286 21310.0312	\$	(25,000)	\$	(2,335) (19,730)	\$	(25,000)	
Admin Services Allocation Transfer to Trust	ACCOUNTANT ACCOUNTANT	21309.0308 21314.0243	\$	(4,000)	\$	(4,000)	\$	(4,000)	
Total Operating Expenditure			\$	(63,500)	\$	(70,347)	\$	(63,500)	
Operating Income Contributions - Community Groups Contributions - Landholders	ACCOUNTANT ACCOUNTANT	11307.0474 11307.0199	\$	-	\$	-	\$	-	
Contributions - Local Government Contributions - State & Federal Gov't	ACCOUNTANT ACCOUNTANT	11307.0199 11307.0473 11307.0242	\$ \$	5,000 27,000	\$ \$	18,800 5,000	\$ \$	5,000 27,000	
Grant Income - Environmental Grant Grant Income - Grants - Direct (Untied)	ACCOUNTANT ACCOUNTANT	11308.0210 11308.0212	\$	5,000 10,000	\$	1,500	\$	5,000 10,000	
Other Income - Recharge of Services Transfer From Trust To Municipal	ACCOUNTANT ACCOUNTANT	11309.0475 11310.0243	\$	16,500 -	\$	-	\$	16,500 -	
Total Operating Income	_		\$	63,500	\$	25,300	\$	63,500	
TOURISM, AREA PROMOTION & ECONOMIC DEVELOPMEN' Operating Expenditure	EMSD	21315.0029	\$	(4,000)	¢		\$		
Employee Costs - Conferences & Training Employee Costs - Salaries Employee Costs - Superannuation	EMSD EMSD	21315.0130 21315.0141	\$ \$	(147,931) (16,381)	\$	- - -	\$ \$	- -	
Employee Costs - Workers Compensation Insurance Building & Grounds (PC) - Visitor Centre - Building	EMCS BLDG SRVR	21315.0043 20244.0010	\$	(4,808) (5,000)	\$	- (7,996)	\$	- (10,000)	
Building & Grounds (PC) - Visitor Centre - Building Operating Building & Grounds (PC) - Visitor Centre - Grounds	EMWS	20244.0011 20244.0052	\$	(19,839) (3,000)	\$	(15,831) (3,800)	\$	(20,049) (1,500)	
Other Expenses - District & Area Promotion Other Expenses - Economic Development Other Expenses - Visitor Signage / Entry Statements	CEO EMSD CEO	21311.0370 21311.0572 21311.0030	\$ \$ \$	(76,250) (20,000) (35,000)	\$	(51,909) - -	\$ \$	(72,000) - (20,000)	
Admin Services Allocation Sub-total - Cash	ACCOUNTANT	21312.0308	\$ \$	(68,971) (401,180)	\$	(63,111) (142,647)		(65,502) (189,052)	
Non Cash Expenses - Depreciation - Furniture & Fittings Non Cash Expenses - Depreciation - Land & Buildings	ACCOUNTANT ACCOUNTANT	21313.0034 21313.0035	\$	(38,260)		- (45,012)	\$	- (47,975)	
Non Cash Expenses - Depreciation - Plant & Equipment Non Cash Expenses - Depreciation - Infrastructure Non Cash Expenses - Annual Leave Accrual	ACCOUNTANT ACCOUNTANT ACCOUNTANT	21313.0036 21313.0188 21313.0309	\$ \$ \$	(4,982)	\$ \$ \$	(4,933)	\$	(3,439)	
Non Cash Expenses - Long Service Leave Accrual Non Cash Expenses - Loss on Sale of Assets	ACCOUNTANT ACCOUNTANT	21313.0310 21313.0078	\$	- -	\$	-	\$	-	
Sub-total - Non Cash Total Operating Expenditure			\$ \$	(43,243) (444,422)		(49,945) (192,592)		(51,414) (240,466)	
Operating Income	ACCOLINITANT	11212 0220	Ф		¢		Ф		
Other Income - Lease Rental Sub-total - Cash Non Cash Revenue - Profit on Sale of Assets	ACCOUNTANT	11312.0230 10148.0106	\$ \$ \$	-	\$ \$ \$	- - -	\$ \$ \$	- - -	
Total Operating Income			\$	•	\$	-	\$	-	

Employee Costs - Salaries BLDG SRVR 20245.0130 \$ (126,842) \$ (124,355) \$ (13,355) \$ (13,355) \$ (13,355) \$ (13,355) \$ (13,355) \$ (13,355) \$ (13,355) \$ (13,327)	19 et
Employee Costs - Conferences & Training BLDG SRVR 20245.0029 \$ (4,000) \$ (95) \$ (126,842) \$ (124,355) \$ (138,25) \$ (138,252) \$ (126,842) \$ (126,842) \$ (124,355) \$ (138,252) \$ (126,842) \$ (12	
Employee Costs - Salaries BLDG SRVR 20245.0130 \$ (126,842) \$ (124,355) \$ (13 Employee Costs - Relief Staff / Contractors BLDG SRVR 20245.0264 \$ (10,000) \$ - \$ (1 Employee Costs - Superannuation BLDG SRVR 20245.0141 \$ (30,934) \$ (30,327) \$ (2 Employee Costs - Uniforms, Clothing & Accessories BLDG SRVR 20245.0266 \$ (550) \$ (903) \$ (Employee Costs - Workers Compensation Insurance EMCS 20245.0043 \$ (5,525) \$ (5,417) \$ (Office Expenses - Advertising BLDG SRVR 20246.0003 \$ (500) \$ - \$ ((000,
Employee Costs - Relief Staff / Contractors BLDG SRVR 20245.0264 \$ (10,000) \$ - \$ (1 Employee Costs - Superannuation BLDG SRVR 20245.0141 \$ (30,934) \$ (30,327) \$ (2 Employee Costs - Uniforms, Clothing & Accessories BLDG SRVR 20245.0266 \$ (550) \$ (903) \$ (600) Employee Costs - Workers Compensation Insurance EMCS 20245.0043 \$ (5,525) \$ (5,417) \$ (600) Office Expenses - Advertising BLDG SRVR 20246.0003 \$ (500) \$ - \$ (500)	,573)
Employee Costs - Superannuation BLDG SRVR 20245.0141 \$ (30,934) \$ (30,327) \$ (2 Employee Costs - Uniforms, Clothing & Accessories BLDG SRVR 20245.0266 \$ (550) \$ (903) \$ (60,000) Employee Costs - Workers Compensation Insurance EMCS 20245.0043 \$ (5,525) \$ (5,417) \$ (60,000) Office Expenses - Advertising BLDG SRVR 20246.0003 \$ (500) \$ (500) \$ (500)	,000)
Employee Costs - Uniforms, Clothing & Accessories BLDG SRVR 20245.0266 \$ (550) \$ (903) \$ (500) \$,652)
Employee Costs - Workers Compensation Insurance EMCS 20245.0043 \$ (5,525) \$ (5,417) \$ (Office Expenses - Advertising BLDG SRVR 20246.0003 \$ (500) \$ - \$,200)
Office Expenses - Advertising BLDG SRVR 20246.0003 \$ (500) \$ - \$,181)
a sa pa sas a sas y	-
Office Expenses - Telephone BLDG SRVR 20246.0144 \$ (1,000) \$ (658) \$ (,000)
	,000)
	,000)
	,000)
	,000)
	,000)
	,000)
	,491)
	097)
Non Cash Expenses - Depreciation - Furniture & Fittings ACCOUNTANT 20249.0034 \$ - \$ - \$	- /
Non Cash Expenses - Depreciation - Land & Buildings ACCOUNTANT 20249.0035 \$ - \$ - \$	_
	,921)
Non Cash Expenses - Annual Leave Accrual ACCOUNTANT 20249.0309 \$ - \$ - \$	- ,
	,324)
Non Cash Expenses - Loss on Sale of Assets ACCOUNTANT 20249.0078 \$ - \$ - \$	· - '
	,245)
	342)
Operating Income	
	,000
Other Revenue - BCTIF Commission ACCOUNTANT 10155.0245 \$ 500 \$ 300 \$	500
	,000
	,000
	,000
Other Revenue - Fines & Penalties BLDG SRVR 10155.0049 \$ - \$	-
Reimbursements - Other BLDG SRVR 10153.0229 \$ - \$ 895 \$,000
	-
	,000
	,000 <i>500</i>
Total Operating Income \$ 77,500 \$ 51,055 \$ 9	,000 <i>500</i> ,295

	Responsible Officer	Account Number		2019/20 Budget						2018/19 Actual		2018/19 Budget
CATTLE SALEYARDS												
Operating Expenditure	0115145501105	0.1000.0000	•	(0.000)	•	(4.004)	•	(4.000)				
Employee Costs - Conferences & Training	SALEYARDS MGR	21320.0029	\$	(6,000)		(1,964)		(4,000)				
Employee Costs - Salaries & Wages Employee Costs - Superannuation	SALEYARDS MGR SALEYARDS MGR	21320.0130 21320.0141	\$	(282,800) (27,700)		(305,760)		(310,168)				
Employee Costs - Superannuation Employee Costs - Travel & Accommodation	SALEYARDS MGR	21320.0141	\$ \$	(1,500)		(27,591) (1,055)		(25,808) (1,500)				
Employee Costs - Traver & Accommodation Employee Costs - Uniforms, Clothing & Accessories	SALEYARDS MGR	21320.0267	\$	(3,000)		(2,244)		(2,000)				
Employee Costs - Medicals & Vaccinations	SALEYARDS MGR	21320.0275	\$	(500)		(465)		(500)				
Employee Costs - Workers Compensation Insurance	EMCS	21320.0043	\$	(5,000)		(4,710)		(4,000)				
Office Expenses - Computer Equipment Maintenance	SALEYARDS MGR	21321.0269	\$	(10,000)		(8,696)		(12,000)				
Office Expenses - Other Operating Costs	SALEYARDS MGR	21321.0312	\$	(4,000)	\$	(3,451)	\$	(4,000)				
Office Expenses - Telephone	SALEYARDS MGR	21321.0144	\$	(7,000)		(5,719)		(7,000)				
Other Expenses - Environmental Services	SALEYARDS MGR	21322.0371	\$	(10,000)		-	\$	(10,000)				
Other Expenses - Feed Purchases	SALEYARDS MGR	21322.0317	\$	(5,000)		(5,924)		(5,000)				
Other Expenses - Insurances	SALEYARDS MGR	21322.0064	\$	(30,000)		(29,950)		(32,000)				
Other Expenses - Licence Fees Other Expenses - Other Operating Costs	SALEYARDS MGR SALEYARDS MGR	21322.0287 21322.0312	\$ \$	(4,000) (20,000)		(4,203) (12,342)		(3,300) (20,000)				
Other Expenses - Other Operating Costs Other Expenses - Promotional Material & Public Relations	SALEYARDS MGR	21322.0312	\$	(25,000)		(21,035)		(25,000)				
Other Expenses - Tools & Sundry	SALEYARDS MGR	21322.0318	\$	(3,000)		(1,775)	\$	(3,000)				
Other Expenses - Water Monitoring	SALEYARDS MGR	21322.0285	\$	(10,000)		(15,275)	\$	(10,000)				
Other Expenses - Sludge Removal	SALEYARDS MGR	21322.0379	\$	(30,000)		-	\$	-				
Vehicle Running Costs - Motor Vehicle Allocations	EMWS	21326.0182	\$	(6,000)	\$	(2,397)	\$	(6,000)				
Building & Grounds (PC) - Facility Maintenance	SALEYARDS MGR	21325.0010	\$	(35,000)		(24,614)		(25,000)				
Building & Grounds (PC) - Facility Operating	SALEYARDS MGR	21325.0011	\$	(81,800)		(101,235)		(75,000)				
Admin Services Allocation	ACCOUNTANT	21323.0308	\$	(81,079)		(74,189)		(77,001)				
Sub-total - Cash Non Cash Expenses - Depreciation - Furniture & Fittings	ACCOUNTANT	21324.0034	\$	(688,379) (14,858)		<i>(654,594)</i> (14,711)		(662,277)				
Non Cash Expenses - Depreciation - Furniture & Fittings Non Cash Expenses - Depreciation - Land & Buildings	ACCOUNTANT	21324.0034	\$ \$	(14,656)		(14,711)		(17,877) (12,750)				
Non Cash Expenses - Depreciation - Plant, Machinery &	ACCOUNTANT	21324.0036	\$	(17,814)			\$	(12,730)				
Non Cash Expenses - Depreciation - Infrastructure	ACCOUNTANT	21324.0188	\$	(377,445)		(503,260)	\$	(503,260)				
Non Cash Expenses - Loss on Sale of Assets	ACCOUNTANT	21324.0078	\$	-	\$	-	\$	-				
Non Cash Expenses - Annual Leave Accrual	ACCOUNTANT	21324.0309	\$	-	\$	-	\$	-				
Non Cash Expenses - Long Service Leave Accrual	ACCOUNTANT	21324.0310	\$	-	\$	-	\$	(3,182)				
Sub-total - Non Cash			\$	(420,870)		(548,259)		(550,598)				
Total Operating Expenditure			\$	(1,109,249)	\$	(1,202,853)	\$	(1,212,874)				
Operating Income Contributions - Agent Contributions	SALEYARDS MGR	11315.0218	\$	CE 000	Φ	64.000	φ	62,000				
Other Income - Avdata Income	SALEYARDS MGR	11316.0249	\$	65,000 30,000	\$ \$	64,392 32,044	\$ \$	62,000 25,000				
Other Income - Avdata income Other Income - Entry Fees	SALEYARDS MGR	11316.0044	\$	14,000	\$	12,000	\$	12,000				
Other Income - Transit / Hay Feeding	SALEYARDS MGR	11316.0434	\$	10,000	\$	7,400	\$	10,765				
Other Income - NLIS Tagging	SALEYARDS MGR	11316.0433	\$	12,000	\$	11,766	\$	12,000				
Other Income - Other Operating Income	SALEYARDS MGR	11316.0232	\$	10,700	\$	9,358	\$	10,500				
Other Income - Sale of Manure	SALEYARDS MGR	11316.0436	\$	5,000	\$	3,749	\$	5,000				
Other Income - Saleyard Weigh & Pen Fees	SALEYARDS MGR	11316.0217	\$	598,210	\$	592,287	\$	571,200				
Other Income - Shippers/Private Weigh	SALEYARDS MGR	11316.0476	\$	18,100	\$	18,357	\$	13,500				
Other Income - Stock Removal Sub-total - Cash	SALEYARDS MGR	11316.0435	\$	7,000 <i>770,010</i>	\$	7,112 <i>758,465</i>	\$	7,000 <i>728,965</i>				
Non Cash Revenue - Profit on Sale of Assets	ACCOUNTANT	11317.0106	<i>\$</i> \$	770,010	\$	730,403	\$	720,903				
Total Operating Income	ACCOUNTAIN	11017.0100	\$	770,010	\$	758,465	\$	728,965				
Operating Surplus / (Deficit) (excluding borrowing costs)			\$	(339,239)	\$ \$	- (444,388)	\$ ¢	- (483,909)				
Operating Surplus / (Denoit) (excluding borrowing costs)			Ψ	(000,200)	Ψ	(444,500)	Ψ	(400,000)				
Borrowing Costs Capital Expenditure												
Loan Repayment - Loan No. 95 - Saleyards Roof	ACCOUNTANT	51326.0468	\$	(23,943)	\$	(23,310)	\$	(23,310)				
Total Capital Expenditure		,	\$	(23,943)		(23,310)		(23,310)				
Operating Expenditure												
Financial Expenses - Loan No. 95 - Saleyards Roof	ACCOUNTANT	21327.0468	\$	(4,751)	\$	(6,841)	\$	(5,385)				
Total Operating Expenditure			\$	(4,751)	\$	(6,841)	\$	(5,385)				


OTHER ECONOMIC SERVICES Operating Expenditure EMWS 21328.0319 \$ (100,000) \$ (51,401) \$ (55,000) Other Expenses - Other Operating Costs EMWS 21330.0312 \$ (4,000) \$ (34) \$ (4,000) Admin Services Allocation ACCOUNTANT 21331.0308 \$ (10,183) \$ (9,318) \$ (9,671) Sub-total - Cash \$ (114,183) \$ (60,753) \$ (68,671) Non Cash Expenses - Depreciation - Furniture & Fittings ACCOUNTANT 21332.0034 \$ - \$ - \$ - Non Cash Expenses - Depreciation - Land & Buildings ACCOUNTANT 21332.0035 \$ - \$ - \$ -
Operating Expenditure Water Supply (Standpipes) EMWS 21328.0319 \$ (100,000) \$ (51,401) \$ (55,000) Other Expenses - Other Operating Costs EMWS 21330.0312 \$ (4,000) \$ (34) \$ (4,000) Admin Services Allocation ACCOUNTANT 21331.0308 \$ (10,183) \$ (9,318) \$ (9,671) Sub-total - Cash \$ (114,183) \$ (60,753) \$ (68,671) Non Cash Expenses - Depreciation - Furniture & Fittings ACCOUNTANT 21332.0034 \$ - \$ - \$ -
Water Supply (Standpipes) EMWS 21328.0319 \$ (100,000) \$ (51,401) \$ (55,000) Other Expenses - Other Operating Costs EMWS 21330.0312 \$ (4,000) \$ (34) \$ (4,000) Admin Services Allocation ACCOUNTANT 21331.0308 \$ (10,183) \$ (9,318) \$ (9,671) Sub-total - Cash \$ (114,183) \$ (60,753) \$ (68,671) Non Cash Expenses - Depreciation - Furniture & Fittings ACCOUNTANT 21332.0034 \$ - \$ - \$ - \$ -
Other Expenses - Other Operating Costs EMWS 21330.0312 \$ (4,000) \$ (34) \$ (4,000) Admin Services Allocation ACCOUNTANT 21331.0308 \$ (10,183) \$ (9,318) \$ (9,671) Sub-total - Cash \$ (114,183) \$ (60,753) \$ (68,671) Non Cash Expenses - Depreciation - Furniture & Fittings ACCOUNTANT 21332.0034 \$ - \$ - \$ -
Admin Services Allocation
Non Cash Expenses - Depreciation - Furniture & Fittings ACCOUNTANT 21332.0034 \$ - \$ - \$
Non Cash Expenses - Depreciation - Furniture & Fittings
Non Cash Expenses - Depreciation - Land & Buildings ACCOUNTANT 21332 0035 \$ - \$ - \$
THOM OUSTILE EXPENSES DEPRESENTATION & DUMININGS NOODOWITHIN 21002.0000 \$\psi\$ \$\psi\$ \$\psi\$ \$\psi\$ \$\psi\$
Non Cash Expenses - Depreciation - Plant, Machinery & ACCOUNTANT 21332.0036 \$ (6,378) \$ (6,315) \$ (3,251)
Non Cash Expenses - Loss on Sale of Assets ACCOUNTANT 21332.0078 \$ - \$ -
Sub-total - Non Cash \$ (6,378) \$ (6,315) \$ (3,251)
Total Operating Expenditure \$ (120,562) \$ (67,068) \$ (71,922)
Operating Income
Other Income - Sale of Water ACCOUNTANT 11320.0400 \$ 90,000 \$ 40,805 \$ 45,000
Other Income - Sale of Waybill Books ACCOUNTANT 11320.0401 \$ - \$ 363 \$ -
Other Income - Permits - Trading in Thoroughfares EMSD 11320.0402 \$ 200 \$ - \$ 200
Sub-total - Cash \$ 90,200 \$ 41,168 \$ 45,200
Non Cash Revenue - Profit on Sale of Assets ACCOUNTANT 11321.0106 \$ - \$ -
Total Operating Income \$ 90,200 \$ 41,168 \$ 45,200
VEHICLE LICENSING
Operating Expenditure
Employee Costs - Conferences & Training EMCS 21340.0029 \$ (2,000) \$ (49) \$ (2,000)
Employee Costs - Salaries EMCS 21340.0130 \$ (59,328) \$ (48,658) \$ (58,451)
Employee Costs - Superannuation EMCS 21340.0141 \$ (5,563) \$ (4,645) \$ (5,481)
Employee Costs - Uniforms, Clothing & Accessories EMCS 21340.0266 \$ - \$ - \$ -
Employee Costs - Workers Compensation Insurance EMCS 21340.0043 \$ (1,928) \$ (1,349) \$ (1,900)
Admin Services Allocation
Sub-total - Cash \$ (186,801) \$ (162,656) \$ (179,879) Non Cash Expenses - Annual Leave Accrual ACCOUNTANT 21344.0309 \$ - \$ - \$ - \$ -
Non Cash Expenses - Annual Leave Accrual ACCOUNTANT 21344.0309 \$ - \$ - \$ - Non Cash Expenses - Long Service Leave Accrual ACCOUNTANT 21344.0310 \$ - \$ - \$ (311)
Sub-total - Cash \$ - \$ (311)
Total Operating Expenditure \$ (186,801) \$ (162,656) \$ (180,190)
Operating Income
Other Income - Commission on Licencing Receipts EMCS 11330.0403 \$ 90,000 \$ 81,594 \$ 100,000
Other Income - Sale of Local Authority Plates EMCS 11330.0404 \$ 500 \$ 380 \$ 500
Reimbursements - Other EMCS 11331.0229 \$ - \$ - \$ -
Reimbursements - Training EMCS 11331.0432 \$ - \$ 1,855 \$ -
Total Operating Income \$ 90,500 \$ 83,829 \$ 100,500 \$ - \$ -
Operating Surplus / (Deficit) \$ (96,301) \$ (78,827) \$ (79,690)
TOTAL ECONOMIC SERVICES OPERATING EXPENSES \$ (2,253,243) \$ (1,985,005) \$ (2,104,622)
TOTAL ECONOMIC SERVICES OPERATING INCOME \$ 1,111,710 \$ 975,857 \$ 1,042,960

	Responsible Officer	Account Number		2019/20 Budget																		2018/19 Actual		2018/19 Budget	
PROGRAM 14 - OTHER PROPERTY & SERVICES																									
PRIVATE WORKS Operating Expenditure																									
Private Works Jobs (PC) Admin Services Allocation	ACCOUNTANT ACCOUNTANT	21350.0321 20258.0308	\$	(10,000) (16,562)		(74,527) (15,156)		(70,000) (15,729)																	
Total Operating Expenditure			\$	(26,562)		(89,683)		(85,729)																	
Operating Income																									
Other Revenue - Private Works Charges Total Operating Income	ACCOUNTANT	10159.0015	\$ \$	11,500 11,500	\$ \$	75,056 75,056	\$ \$	71,500 71,500																	
					\$	-	\$	•																	
Operating Surplus / (Deficit)			\$	(15,062)	\$	(14,627)	\$	(14,229)																	
PUBLIC WORKS OVERHEADS Operating Expenditure																									
Employee Costs - Conferences & Training	EMWS	20260.0029	\$	(20,000)		(15,048)		(20,000)																	
Employee Costs - Industry Allowances Employee Costs - Travel & Accommodation	EMWS EMWS	20260.0337 20260.0267	\$	(5,000)	\$	(4,294)	\$	(36,000) (4,000)																	
Employee Costs - Medicals & Vaccinations	EMWS	20260.0207	\$	(1,000)		(886)		(1,000)																	
Employee Costs - Salaries	EMWS	20260.0130	\$	(336,285)		(329,691)		(354,762)																	
Employee Costs - Staff Recruitment Expenses	EMWS	20260.0138	\$	(1,000)		(1,114)		(500)																	
Employee Costs - Superannuation	EMWS	20260.0141	\$	(183,633)		(180,032)		(185,395)																	
Employee Costs - Uniforms, Clothing & Accessories Employee Costs - Workers Compensation Insurance	EMWS EMCS	20260.0266 20260.0043	\$	(24,000) (38,286)		(19,095) (37,535)		(24,000) (36,673)																	
Outside Staff Wages (PC) - Unallocated Wages	EMWS	21410.0322	\$	(494,020)		(484,333)		(474,947)																	
Office Expenses - Telephone	EMWS	20261.0144	\$	(15,000)		(14,048)		(10,000)																	
Office Expenses - Other Operating Costs	EMWS	20261.0312	\$	(30,000)		(14,080)		(35,000)																	
Other Expenses - Subscriptions	EMWS	20262.0258	\$	(4,000)		(3,165)		(3,500)																	
Other Expenses - Event Road Closures Other Expenses - Minor Equipment	EMWS EMWS	20262.0394 20262.0085	\$	(4,000) (34,000)		(1,386) (23,335)		(4,000) (25,000)																	
Other Expenses - RAMM Roads Database	EMWS	20262.0304	\$	(15,000)		(9,788)		(15,000)																	
Other Expenses - Carting to Stockpile	EMWS	20262.0324	\$	(7,500)		(4,468)		(7,500)																	
Building & Grounds (PC) - Building Maintenance	EMWS	20265.0010	\$	(25,000)		(26,918)		(20,000)																	
Building & Grounds (PC) - Building Operating	EMWS	20265.0011	\$	(35,000)		(38,392)		(25,000)																	
Building & Grounds (PC) - Grounds Maintenance Building & Grounds (PC) - Depot House - Building	EMWS BLDG SRVR	20265.0052 21411.0010	\$	(10,000) (2,000)		(2,831) (63)		(10,000) (2,000)																	
Building & Grounds (PC) - Depot House - Building Operating		21411.0011	\$	(2,000)		(613)		(2,000)																	
Building & Grounds (PC) - Depot House - Grounds	EMWS	21411.0052	\$	(750)		(902)		(750)																	
Vehicle Running Costs - Motor Vehicle Allocations	EMWS	21412.0182	\$	(25,000)		(20,065)		(25,000)																	
Admin Services Allocation	ACCOUNTANT	20263.0308	\$	(158,448)		(144,984)		(150,478)																	
Sub-total - Cash Non Cash Expenses - Depreciation - Furniture & Fittings	ACCOUNTANT	20264.0034	<i>\$</i>	(4,435)		(1,377,066) (4,391)		(5,083)																	
Non Cash Expenses - Depreciation - Land & Buildings	ACCOUNTANT	20264.0035	\$	(52,355)		(61,594)		(66,156)																	
Non Cash Expenses - Depreciation - Plant, Machinery &	ACCOUNTANT	20264.0036	\$	(65,754)		(65,103)		(75,312)																	
Non Cash Expenses - Depreciation - Infrastructure	ACCOUNTANT	20264.0188	\$	(10,862)		(10,754)		(5,219)																	
Non Cash Expenses - Annual Leave Accrual	ACCOUNTANT	20264.0309	\$	-	\$	-	\$	(3,662)																	
Non Cash Expenses - Long Service Leave Accrual Non Cash Expenses - Loss on Sale of Assets	ACCOUNTANT ACCOUNTANT	20264.0310 20264.0078	\$	-	\$	(20,932)	\$	(13,839) (11,587)																	
Sub-total - Non Cash	7.0000117.111	2020	\$	(133,405)		(162,774)		(180,858)																	
Sub-total Operating Expenditure			\$	(1,604,326)	\$	(1,539,840)																			
Less Allocated - PWO - Public Works Overheads Allocations Total Operating Expenditure	ACCOUNTANT	20277.0160	\$ \$	1,604,326 -	\$ \$	1,539,840 -	\$ \$	1,653,363 -																	
Operating Income							_																		
Other Income - Rental - Staff Housing	ACCOUNTANT	11411.0231	\$	7,560	\$	7,560	\$	6,760 1,500																	
Other Income - Other Reimbursements - Other	ACCOUNTANT ACCOUNTANT	11411.0232 10161.0229	\$	1,500 3,500	\$	_ 1 	\$ \$	1,500																	
Reimbursements - Other	ACCOUNTANT	10161.0229	\$	-	\$	-	\$	-																	
Sub-total - Cash		-	\$	12,560	\$	7,561	\$	8,260																	
Non Cash Revenue - Profit on Sale of Assets	ACCOUNTANT	10160.0106	\$	-	\$	2,176	\$	6,256																	
Total Operating Income			\$	12,560	\$	9,737	\$	14,516																	

	Responsible Officer	Account Number		2019/20 Budget		2018/19 Actual		2018/19 Budget
PLANT OPERATION COSTS								
Operating Expenditure Employee Costs - Apprentice / Trainee	EMWS	20266.0351	\$	(130,000)	Ф	(65,156)	Ф	(48,000)
Employee Costs - Apprentice / Training Employee Costs - Conferences & Training	EMWS	20266.0029	\$	(4,000)		(85)		(48,000)
Employee Costs - Plant Operator Maintenance	EMWS	20266.0342	\$	(59,639)		(58,470)		(53,403)
Employee Costs - Salaries (Plant Repairs)	EMWS	20266.0344	\$	(60,561)		(59,374)	\$	(65,214)
Employee Costs - Staff Recruitment Expenses	EMWS	20266.0138	\$	(500)		-	\$	(500)
Employee Costs - Superannuation	EMWS	20266.0141	\$	(8,163)	\$	(8,003)	\$	(8,053)
Employee Costs - Workers Compensation Insurance	EMWS	20266.0043	\$	(1,458)		(1,429)	\$	(1,235)
Operating Costs - Air Conditioning	EMWS	20281.0346	\$	(9,000)		(2,121)		(9,000)
Operating Costs - Edges & Teeth Operating Costs - Fuels	EMWS	20281.0347	\$	(25,000)		(8,298)		(25,000) (230,000)
Operating Costs - Puels Operating Costs - Grease & Oil	EMWS EMWS	20281.0172 20281.0272	\$ \$	(240,000) (15,000)		(238,606) (12,134)		(230,000)
Operating Costs - Grease & Oil Operating Costs - Insurance	EMWS	20281.0175	\$	(27,500)		(27,365)		(25,000)
Operating Costs - Plant Service/Repairs	EMWS	20281.0343	\$	(145,000)		(111,763)		(155,000)
Operating Costs - Registration	EMWS	20281.0176	\$	(15,000)		(13,832)		(20,000)
Operating Costs - Major Breakdowns	EMWS	20281.0174	\$	(40,000)	\$	(24,538)	\$	(40,000)
Operating Costs - Tyres	EMWS	20281.0173	\$	(55,000)		(46,493)		(50,000)
Operating Costs - Courier & Freight	EMWS	20281.0344	\$	(20,000)		(15,855)		(20,000)
Operating Costs - Radio/Communication Equip	EMWS	20281.0385	\$	(7,500)		(5,540)		(2,500)
Operating Costs - Consumables Sub-total - Cash	EMWS	20281.0373	\$ \$	(5,000) (868,322)		(2,184) (701,246)		(5,000)
Non Cash Expenses - Depreciation - Plant, Machinery &	ACCOUNTANT	20270.0036	\$	(216,459)		(206,151)		(776,905) (228,404)
Non Cash Expenses - Loss on Sale of Assets	ACCOUNTANT	20270.0030	\$	(26,088)		(12,390)		(113,212)
Sub-total - Non Cash	7100001171111	20270.0070	\$	(242,547)		(218,541)		(341,616)
Sub-total Operating Expenditure				(1,110,868)		,		(1,118,521)
Less Plant Costs Allocated	ACCOUNTANT	20282.0180	\$	1,110,868	\$	919,787	\$	1,118,521
Total Operating Expenditure			\$	-	\$	-	\$	-
Operating Income								
Other Operating Income	ACCOUNTANT	10162.0175	\$	500	\$	309	\$	_
Non Cash Revenue - Profit on Sale of Assets	ACCOUNTANT	10163.0106	\$	27,308	\$	2,330	\$	15,744
Total Operating Income			\$	27,808	\$	2,639	\$	15,744
UNCLASSIFIED								
Operating Expenditure	EMCC	20271 0020	Φ	(0.000)	Φ		Φ	(0.000)
Employee Costs - OHS Conferences & Training Other Expenses - Insurance - Risk Management	EMCS EMCS	20271.0029 20273.0064	\$ \$	(2,000) (21,000)		(20,876)	\$	(2,000) (20,000)
Other Expenses - Occupational Health & Safety	EMCS	20273.0325	\$	(5,000)		(3,461)		(5,000)
Other Expenses - Communications Tower Site	EMCS	20273.0323	\$	(7,900)		(6,203)		(7,900)
Other Expenses - Other Operating Costs	ACCOUNTANT	20273.0312	\$	(1,000)		(1,785)		(1,000)
Other Expenses - Stocktake Adjustments	ACCOUNTANT	20273.0165	\$	(1,000)	\$	-	\$	(1,000)
Admin Services Allocation	ACCOUNTANT	20274.0308	\$	(16,374)		(14,982)	\$	(15,550)
Sub-total - Cash		22275 2224	\$	(54,274)		(47,307)	\$	(52,450)
Non Cash Expenses - Depreciation - Furniture & Fittings	ACCOUNTANT ACCOUNTANT	20275.0034	\$	(269)	\$	(016)	\$	(260)
Non Cash Expenses - Depreciation - Land & Buildings Non Cash Expenses - Depreciation - Plant, Machinery &	ACCOUNTANT	20275.0035 20275.0036	\$ \$	(209)	\$ \$	(316)	Φ \$	(360)
Non Cash Expenses - Depreciation - Infrastructure	ACCOUNTANT	20275.0188	\$	(9,503)		(9,409)	\$	(20,705)
Non Cash Expenses - Loss on Sale of Assets	ACCOUNTANT	20275.0078	\$	-	\$	-	\$	-
Sub-total - Non Cash			\$	(9,772)	\$	(9,725)	\$	(21,065)
Total Operating Expenditure			\$	(64,045)		(57,032)	\$	(73,515)
Operating Income								
Other Income - Diesel Rebate	ACCOUNTANT	11420.0405	\$	40,000	\$	41,015	\$	40,000
Other Income - Lease Rental	EMCS	11420.0230	\$	1,000	\$	7,455	\$	1,000
Other Income - Other Operating Income	EMCS	11420.0232	\$	-	\$	-	\$	-
Other Income - Sale of Surplus Materials & Scrap	EMWS	11420.0406	\$	1,000	\$	-	\$	1,000
Reimbursements - Other Sub-total - Cash	ACCOUNTANT	10167.0229	\$ <i>\$</i>	42,000	\$ <i>\$</i>	- 48,470	\$ <i>\$</i>	42,000
Non Cash Revenue - Profit on Sale of Assets	ACCOUNTANT	10166.0106	\$	42,000	<i>Э</i> \$	40,470	φ \$	+2,000 -
Total Operating Income	ACCOUNTAIN	70100.0100	\$	42,000	\$	48,470	\$	42,000
TOTAL OTHER PROPERTY AND SERVICE OPERATING EXF	DENGES		¢	(00 600)	\$	- (1/6 715)	\$	(150 244)
TOTAL OTHER PROPERTY AND SERVICE OPERATING EXP			\$ \$	(90,608) 93,868		(146,715) 135,902	\$	(159,244) 143,759









SCHEDULE OF FEES AND CHARGES

Effective from 1 August 2019

^{**} The value of statutory fees are shown at the time of budget adoption, but may be subject to change during the year **

	Statutor	y (s) or		
	Council	(c) Fee	2019/20	2018/19
PROGRAM 4 - Governance			Budget	Budget
Publications				
'Rich and Beautiful' Book	**	С	\$32.00	\$31.50
'Mountain Country ' Book (Retailers - Pack of six books)	**	C	\$90.00	\$90.00
'Mountain Country ' Book	**	c	\$15.00	\$15.00
mountain oodinty 2001.		Ü	ψ10.00	ψ10.00
Rate Book Enquiry				
Written Rate Searches	**	С	\$32.00	\$31.50
Names & Address Enquiries to Ten - \$2.00 Thereafter for Each Enquiry	**	С	\$40.00	\$40.00
Rate - Other	**			
Special Payment Arrangement Administration Fee (Excluding pensioners)	**	С	\$25.00	\$25.00
Copy Of Rates Notice - Current Year - Per Notice (Hard copy or Email)	**	С	\$7.00	\$6.50
Copy Of Rates Notice - Previous Year - Per Notice (Hard copy or Email)	**	С	\$13.00	\$13.00
Freedom of Information				
Freedom of Information Charges as Set under the FOI Act Regulations:				
- Application Fee		s	\$30.00	\$30.00
- Charge for Time Dealing with the Application - Per Hour - Pro Rata		S	\$30.00	\$30.00
- Access Time Supervised by Staff - Per Hour - Pro Rata		s	\$30.00	\$30.00
- Photocopying Staff Time - Per Hour - Pro Rata		S	\$30.00	\$30.00
- Black & White Photocopy - A4		s	\$0.20	\$0.35
- Black & White Photocopy - A3		C	\$0.20	\$0.70
- Colour Photocopy - A4		c	\$0.20	\$2.20
- Colour Photocopy - A3		c	\$0.20	\$4.40
Colour Holosopy Tro		Ü	ψ0.20	\$11.10
Other				
Provision of Rural Street Number - New	**	С	\$30.00	\$30.00
Provision of Rural Street Number - Number Changed	**	С	\$0.00	\$0.00
Hire of Video/Data Projector - Per Day	**	С	\$70.00	\$70.00
Hire of Video/Data Projector - Bond	**	С	\$140.00	\$140.00
Hire of Electronic Equipment- Per Day	**	С	\$35.00	\$35.00
Hire of Electronic Equipment - Bond	**	С	\$140.00	\$140.00
Hire of Other Equipment	**	С	\$100.00	\$100.00
Shire Maps	**	С	\$30.00	\$30.00
Sale of GIS Images (A4)	**	С	\$13.00	\$13.00
Sale of GIS Images (A3)	**	С	\$37.00	\$37.00
Staff Charge-out Fee - Per Hour - Pro Rata (eg: chair setup, bin delivery, signage, clean-up, cleaning, re-inspection etc)	**	С	\$62.00	\$62.00
Facility Cleaning Charge-Out Fee - Per Hour (Includes re-inspection)	**	С	N/A	N/A

SCHEDULE OF FEES AND CHARGES

Effective from 1 August 2019

^{**} The value of statutory fees are shown at the time of budget adoption, but may be subject to change during the year **

Statutory (s) or						
	Council (c) Fee	2019/20	2018/19			
PROGRAM 5 - Law, Order & Public Safety						
Companion Animal Licences						
Dog Registrations as Set under the Dog Regulations 2013:						
- Unsterilised - One Year	S	\$50.00	\$50.00			
- Unsterilised - Three Years	S	\$120.00	\$120.00			
- Unsterilised - Lifetime	S	\$250.00	\$250.00			
- Sterilised - One Year	S	\$20.00	\$20.00			
- Sterilised - Three Years	S	\$42.50	\$42.50			
- Sterilised - Lifetime	S	\$100.00	\$100.00			
- Guide Dogs	S	Nil	Nil			
 Search and rescue dogs in the ownership of a police officer (Statutory declaration required) 	S	Nil	Nil			
- Dogs Used for Droving or Tending Stock	S	25% of fee	25% of fee			
- Dogs Owned by Pensioners	S	50% of fee	50% of fee			
- Registration After 31 May (Current Year Only)	S	50% of fee	50% of fee			
Dogs kept in an approved kennel establishment licensed under Section 27 of the Dog Act where not otherwise registered - per establishment	ent s	\$200.00	\$200.00			
Cat Registrations						
- New or Renewed - One Year	s	\$20.00	\$20.00			
- New or Renewed - One Year (If application made after 31 May until next 31 October)	s	\$10.00	\$10.00			
- New or renewed registration for three years	s	\$42.50	\$42.50			
- Registration for Life	s	\$100.00	\$100.00			
- Approved Breeding Cats (Per breeding cat - male or female)	s	\$100.00	\$100.00			
- Pensioner Fee	s	50% of fee	50% of fee			
IMPOUNDING FEES - DOGS						
- First Offence - for owner	С	\$88.00	\$88.00			
- Second Offence - for owner	c	\$105.00	\$105.00			
- Third Offence & Thereafter - for owner	C	\$145.00	\$145.00			
Daily Care	C	\$28.00	\$28.00			
Saily Sails	· ·	Ψ20.00	Ψ20.00			

SCHEDULE OF FEES AND CHARGES

Effective from 1 August 2019

^{**} The value of statutory fees are shown at the time of budget adoption, but may be subject to change during the year **

	Statutory (s) or		
	Council (c) Fee	2019/20	2018/19
IMPOUNDING FEES - CATS			
- First Offence - for owner	С	\$88.00	\$88.00
- Second Offence - for owner	С	\$105.00	\$105.00
- Third Offence & Thereafter - for owner	С	\$145.00	\$145.00
Daily Care	С	\$28.00	\$28.00
IMPOUNDING FEES - VEHICLES			
Cost of Removal - at Cost Plus Staff Time	С	At Cost Plus Staff Time	At Cost Plus Staff Time
Impounding Fee Daily while in Pound	С	\$16.00	\$16.00
IMPOUNDING FEES - STOCK			
All Stock Impounded Between 8.00am & 5.00pm:	С		
- First Offence	С	\$110.00	\$110.00
- Second Offence	С	\$135.00	\$135.00
- Third Offence & Thereafter	С	\$165.00	\$165.00
All Stock Impounded Between 5.00pm & 8.00am:			
- First Offence	С	\$140.00	\$140.00
- Second Offence	С	\$170.00	\$170.00
- Third Offence & Thereafter	С	\$200.00	\$200.00
Sustenance Charges - Per Head/Per Day - Horses & Cattle	С	\$32.00	\$32.00
Sustenance Charges - Per Head/Per Day - Sheep & Goats	С	\$15.00	\$15.00
T		At Cost Plus Staff Time	At Cost Plus Staff Time
Transport of Stock (Return wandering stock) - at Cost Plus Staff Time (pro rata hourly staff chargeout fee)	С	(pro rata hourly rate)	(pro rata hourly rate)
MISCELLANEOUS			
Bond - Animal Trap	С	\$65.00	\$65.00
Bond - Anti Barking Dog Collar	C	\$65.00	\$65.00
Destruction of animals at owner's Request (To be done by veterinarian)	** C	Actual Vet Costs	Actual Vet Costs
Infringement Reminder Fee (Bush Fire, Dog, Litter, Parking)	S	\$18.20	\$18.20
NOTE: Charges May Change in Accordance with the Revision of Dog Regulations 1976. All Infringements are Set under the Dog Regulation 13(1) & the Local Government (Miscellaneous Provisions) Act 1960	ns 1976 Regulation		

SCHEDULE OF FEES AND CHARGES

Effective from 1 August 2019

^{**} The value of statutory fees are shown at the time of budget adoption, but may be subject to change during the year **

Statutory (s) or						
	Council (c) Fe	e 2019/20	2018/19			
PROGRAM 7 - Health						
Health Administration & Inspection						
Itinerant Vendor's Licence - All foods/Per Annum	С	\$157.00	\$157.00			
Hawker's Licence - Non Food/Per Annum	С	\$27.00	\$27.00			
Annual Registration of Lodging House	С	\$275.00				
License & Renewal of Morgue	С	\$134.00	\$134.00			
Health Assessment Fee	С	\$130.00	\$130.00			
Liquor Licensing Act 1988 - Certificate Charge - Section 39 (inc GST)	С	\$63.00	\$63.00			
Food premises - Annual Registration (Inspection) Fee						
- Supermarket	С	\$400.00	\$400.00			
- Medium / High Risk	С	\$200.00	\$200.00			
- Low risk	С	\$100.00				
Event Application Fee (Events expected to attract over 500 people)	С	\$130.00	N/A			
The following fees and charges are prescribed under various regulations made under the Health Act 1911 and the Food Act 2008 at not require endorsement by the Council: - Food Regulations 2009 - Health (Food Standards) (Administration) Regulations 1986 - Health (Pet Meat) Regulations 1990 - Health (Offensive Trades Fees) Regulations 1976 - Health (Public Buildings) Regulations 1992 - Health (Food Hygiene) Regulations 1993 - Health (Treatment of Sewage & Disposal of Effluent & Liquid Waste) Regulations 1974	id do					
Caravan Parks & Camping Grounds - Annual Registration Application/Renewal/Late Renewal Penalty/Temporary Licence/Licence T	ransfer					
 - All in Accordance with the Caravan Parks & Camping Grounds Regulations 1997 - Applications for Caravan Rigid Annexes & Park Homes etc, Assessment of Application For: - Rigid Annex/Shed/Other Structures - Park Home - Temporary Accommodation (Includes processing application, sighting of all relevant certificates for compliance and general compliance with relevant requirements of regulations) 	C C C	\$63.00 \$130.00 \$130.00	\$63.00 \$130.00 \$130.00			
Government Dam Water Charge - Per Kilolitre	** C	\$0.65	\$0.65			

SCHEDULE OF FEES AND CHARGES

Effective from 1 August 2019

^{**} The value of statutory fees are shown at the time of budget adoption, but may be subject to change during the year **

PROGRAM 10 - Community Amenities Council (c) Fee 2019/20 2018/19		/ (s) or
	c) Fee 2019/20 2018/19	c) Fee
Define Collection Comittee (Decombede Chause)		
Refuse Collection Services (Receptacle Charge)		
Weekly Service - Residential - All residential properties on the rubbish collection route are chargeable. This charge permits one 120 litre c \$330.00 \$205.0 (or otherwise approved) rubbish bin pickup per week and one 240 litre recycling bin per fortnight, per annum	c \$330.00 \$205.00	С
Weekly Service - Non-domestic - This charge permits one approved 240 litre bin pickup, per annum c \$440.00 \$205.0	c \$440.00 \$205.00	С
- Non domestic properties at which owners reside on site may claim one service at the residential collection rate.		
	c \$110.00 \$110.00	C
	·	
above		Ü
		С
	***************************************	•
Waste Disposal at Landfill Sites & Transfer Stations		
Mount Barker Waste Disposal Site and Kendenup Transfer Station		
The following fees & charges are adopted for the disposal of waste at the Council's various landfill and transfer station sites for the 2019/2020 financial year.	l year.	al year.
Prepaid Refuse Disposal Voucher must be purchased at the prices indicated, which are based on the following token values:		
A 52 week voucher (usable at 13 tickets per quarter) will be issued to rateable, rural properties with a domestic residence that do not receive a Council		il
provided kerbside pickup service.		
		С
10 token Voucher c \$80.00 \$39.4	c \$80.00 \$39.42	С
		С
52 token Voucher c \$412.00 \$205.0	c \$412.00 \$205.00	С
Item Tokens		
Require		
	· · · · · · · · · · · · · · · · · · ·	
· ·	·	-
	·	
	·	-
manifold 7 my ones	·	
Matter de		
	***	-
		-

SCHEDULE OF FEES AND CHARGES

Effective from 1 August 2019

^{**} The value of statutory fees are shown at the time of budget adoption, but may be subject to change during the year **

	Statutory			
	Council (c) Fee	2019/20	2018/19
Truck - Dual Axle (12 Plus Tonne)	144	С	N/A	\$567.69
Truck -Semi Trailer -15m3 Capacity (12 Tonne)	144	С	N/A	\$567.69
Truck Compacted Rubbish Truck (8 Tonne)	96	С	N/A	\$378.46
Bulk Bin - 3m³ or Less (2 Tonne)	24	С	N/A	\$94.62
Bulk Bin - 3m³ - 6m³ (4 Tonne)	48	С	N/A	\$189.23
Bulk Bin - 6m³ - 10m³ (6 Tonne)	72	С	N/A	\$283.85
Bulk Bin - 11m ³ - 20m ³ (18 Tonne)	216	С	N/A	\$851.54
Bulk Bin - 21m³ and above (23 Tonne)	276	С	N/A	\$1,088.08
Car Body (If placed in Recyclable Area)	10	С	\$79.20	\$78.85
Truck Body/Large Equipment (If Recyclable)	15	С	\$118.80	\$118.27
White Goods - per m³ or part thereof	4	С	\$31.68	\$15.77
e-waste - per m³ or part thereof	4	С	\$31.68	\$15.77
Asbestos - per m³ or part thereof - Accepted at O'Neill Road site only	25	С	\$198.00	\$197.12
Batteries (Car, Truck etc)	Free	С	No charge	No charge
Uncontaminated, Sorted Scrap Metal - per m³ or part thereof	2	С	\$15.84	\$15.77
Uncontaminated Timber	Free	С	No charge	No charge
Uncontaminated Green Waste	Free	С	No charge	No charge
Clean Fill	Free	С	No charge	No charge
Septage (\$/kl)	8	С	\$63.36	\$63.08
After Hours Septage Disposal call Out Fee	30	С	\$237.60	\$236.54
10L Waste Oil - Deposited in the oil recycling facility - Units of 10L thereafter	1	С	\$7.92	\$3.94
Carcasses (Small Animal ie: cat, dog, pig, goat, sheep)	1	С	\$7.92	\$3.94
Carcasses (Large Animal ie: cow, horse)	2	С	\$15.84	\$15.77
After Hours Carcass Disposal call Out Fee	30	С	\$237.60	\$236.54
Recyclables (If placed in provided bin or nominated area)	Free	С	No charge	No charge
Cardboard From Commercial Operators (m³)	4	С	\$31.68	\$15.77

SCHEDULE OF FEES AND CHARGES

Effective from 1 August 2019

^{**} The value of statutory fees are shown at the time of budget adoption, but may be subject to change during the year **

	Statutory	(s) or		
	Council (c) Fee	2019/20	2018/19
Tyres (Based On Costs as Charged to the Council)	Tokens			
- small (motorbike, car, forklift)	2	С	\$15.84	\$11.83
- medium (truck, small tractor)	3	С	\$23.76	\$23.65
- large (earthmoving equipment)	18	С	\$142.56	\$137.98
Rocky Gully and Kamballup Transfer Stations		С		
Putrescible Waste			As per token fees for	As per token fees for
		С	Mount Barker Waste	Mount Barker Waste
			Disposal Site	Disposal Site
Recyclables		С	No charge	No charge
Clean Fill - Accepted at O'Neill Road site only		С	Not accepted	Not accepted
Uncontaminated & Sorted Scrap Metal (per m³) - Accepted at O'Neill Road site only		С	Not accepted	Not accepted
Uncontaminated Green Waste - Accepted at O'Neill Road site only		С	Not accepted	Not accepted
All other waste		С	Not accepted	Not accepted
Porongurup Transfer Station				
Putrescible Waste			As per token fees for	As per token fees for
Tances are made		С	Mount Barker Waste	Mount Barker Waste
			Disposal Site	Disposal Site
Recyclables		С	No charge	No charge
Batteries (Car, Truck etc)		С	No charge	No charge
Clean Fill - Accepted at O'Neill Road site only		c	Not accepted	Not accepted
Uncontaminated & Sorted Scrap Metal (per m³) - Accepted at O'Neill Road site only		C	Not accepted	Not accepted
Uncontaminated Green Waste - Accepted at O'Neill Road site only		С	Not accepted	Not accepted
All other waste		С	Not accepted	Not accepted

SCHEDULE OF FEES AND CHARGES

Effective from 1 August 2019

^{**} The value of statutory fees are shown at the time of budget adoption, but may be subject to change during the year **

	Statutory (s) or Council (c) Fee	2019/20	2018/19
Town Planning			
1 Determination of a Planning Consent Application for 'P' Developments for a Single House where Residential Design Code Variations are Re	quired c	\$125.00	\$125.00
1A Determination of a Planning Consent Application for All 'AA' & 'SA' Developments where the Estimated Cost of the Development Is:			
(a) not more than \$50,000 (b) more than \$50,000 but not more than \$500,000 (c) more than \$500,000 but not more than \$2.5 million (d) more than \$2.5 million but not more than \$5 million (e) more than \$5 million but not more than \$21.5 million - (f) more than \$21.5 million	s s s s	Maximum Fees as prescribed in the Planning & Development (Local Government Planning Fees) Regulations	Maximum Fees as prescribed in the Planning & Development (Local Government Planning Fees) Regulations
where a development has commenced or been carried out:		Maximum Fees as prescribed in the Planning & Development (Local Government Planning Fees) Regulations	Maximum Fees as prescribed in the Planning & Development (Local Government Planning Fees) Regulations
2 Provision of a subdivision clearance: (a) not more than five lots (b) more than five lots but not more than 195 lots (c) more than 195 lots	s s s	Maximum Fees as prescribed in the Planning & Development (Local Government Planning Fees) Regulations	Maximum Fees as prescribed in the Planning & Development (Local Government Planning Fees) Regulations
If WAPC conditions require the Council to clear condition(s) where expertise is required from an external constulancy, then those costs will be charged to the subdivider.			
3 Application for approval of home occupation (a) Initial Fee (b) Renewal Fee	s s	Maximum Fees as prescribed in the Planning & Development (Local Government Planning Fees) Regulations	Maximum Fees as prescribed in the Planning & Development (Local Government Planning Fees) Regulations

SCHEDULE OF FEES AND CHARGES

Effective from 1 August 2019

^{**} The value of statutory fees are shown at the time of budget adoption, but may be subject to change during the year **

4		cory (s) or cil (c) Fee S		2018/19 Maximum Fees as prescribed in the Planning & Development (Local Government Planning Fees) Regulations
5	Reply to a Property Settlement Questionnaire (Orders and Requisitions)	s	Maximum Fees as prescribed in the Planning & Development (Local Government Planning Fees) Regulations	Maximum Fees as prescribed in the Planning & Development (Local Government Planning Fees) Regulations
	Determination of a Planning Consent Application for Signs Liquor Licensing Certificate Charge - Sections 40 & 55	C C	\$63.00 \$63.00	\$63.00 \$63.00
	Provision of a Motor Vehicle Repairers Act - Planning Certificate (No GST)	C	\$63.00	\$63.00
9	SCHEME AMENDMENTS AND STRUCTURE PLANS			
	The fees, charges and costs associated with processing and considering scheme amendments and structure plans are determined using the Tow (Local Government Planning Fees) Regulations fees structure guidelines. In general terms, the fees will be determined after making allowance f time, direct costs involved and a percentage allowance to recover operating overhead costs. GST will be charged where applicable. The following applicable, depending on the complexity of the application:	or officer's		
	- Fee for a Basic Amendment	С	\$3,100.00	\$3,000.00
	- Fee for a Standard Amendment	С	\$5,500.00	\$5,300.00
	- Fee for a Complex Amendment	С	\$9,400.00	\$9,000.00
	- Fee for a Structure Plan	С	\$5,500.00	\$5,300.00
10	SCHEME AMENDMENT REQUESTS			
	This procedure for lodgement of Scheme Amendment Request enables preliminary consideration to be given to an amendment proposal prior to the preparation of formal & detailed documentation. The fee for such a request is payable prior to the request being assessed.	ne	\$820.00	\$820.00

SCHEDULE OF FEES AND CHARGES

Effective from 1 August 2019

^{**} The value of statutory fees are shown at the time of budget adoption, but may be subject to change during the year **

	Statutory (s) or		
	Council (c) Fee	2019/20	2018/19
11 EXTRACTIVE INDUSTRIES		Maximum Fees as	Maximum Fees as
		prescribed in the	prescribed in the
Development Application	s	Planning & Development	Planning & Development
Development Application	S	(Local Government	(Local Government
		Planning Fees)	Planning Fees)
Annual Licence Fee under Local Law	С	Regulations \$195.00	Regulations \$195.00
Transfer of Licence Fee under Local Law	C	\$65.00	\$65.00
Licence Renewal Fee under Local Law	C	\$65.00	\$65.00
Performance Guarantee (Per Hectare or Part Thereof) under Local Law	С	\$2,740.00	\$2,740.00
12 ACTIVITIES IN THOROUGHFARES & PUBLIC PLACES & TRADING LOCAL LAW & DOGS LOCAL LAW			
Application for Permit Fee	С	\$135.00	\$135.00
Permit Renewal/Transfer Fee	c	\$65.00	\$65.00
13 CASH IN LIEU OF CAR PARKING		Payment per bay of	Payment per bay of
		\$4,400.00 for	\$4.400.00 for
Payment Per Car Bay	С	construction and a	construction and a
rayment relical bay	C	current valuation for the	current valuation for the
		land content at 25m² per	land content at 25m² per
		bav	bav
14 STRATA TITLES		As per Strata Titles	As per Strata Titles
Processing of applications and issuing of Local Government Authority Certificates	s	General Regulations -	General Regulations -
Trocessing of applications and issuing of zooal dovernment Authority Gertinoates	3	Schedule 1	Schedule 1
15 RELOCATED DWELLINGS Bond for Relocated Dwelling (Refunded on satisfactory completion of dwelling)	С	\$15,000.00	\$15,000.00
Bond for Relocated Dwelling (Returned off Satisfactory Completion of dwelling)	C	\$15,000.00	\$15,000.00
16 ROAD MAINTENANCE CONTRIBUTION			
Road maintenance contribution per tourist accommodation unit eg: chalet & other tourist related uses depending upon scale etc when	such	\$3,500.00	\$3,500.00
developments are not located with direct access to a bitumen sealed road.	C	φ3,300.00	φ3,300.00
47. ADVEDTICINO COCTO			
17 <u>ADVERTISING COSTS</u> Charge for proposals requiring advertising such as 'SA' developments, structure plans, scheme amendment requests. \$500 bond required.	red. c	Actual Costs	Actual Costs
Unspent money will be refunded.	0	Actual 00515	Actual COSIS
•			

SCHEDULE OF FEES AND CHARGES

Effective from 1 August 2019

^{**} The value of statutory fees are shown at the time of budget adoption, but may be subject to change during the year **

	Statutory (s) or		
	Council (c) Fee	2019/20	2018/19
Buildings			
Swimming Pool Inspection Fees - Four Yearly	S	\$58.45	\$56.00
Issue of a Building Permit for Classes 1 & 10 Buildings - Building Regulations	S	As Per Building Regulations	As Per Building Regulations
Associated BCITF Levy - for Buildings Value Over \$20,000.00	S	0.2%	0.2%
Associated Building Service Levy	S	As Per Building Regulations	As Per Building Regulations
Issue of a Building Permit for All Other Classes - Building Regulations	S	As Per Building Regulations	As Per Building Regulations
Note: building licence fees - estimated costs used for determining building permit fees will be based upon the Cordell's publication for building construction			
Refundable Infrastructure Bond - Building work valued at \$20,000.00 or greater	С	\$1,000.00	\$1,000.00
Refundable Infrastructure Bond - Building work valued at \$250,000.00 or greater	С	\$1,500.00	\$1,500.00
Building approval certificate for unauthorised building work - Building Regulations		As Per Building Regulations	As Per Building Regulations
Demolition Licence/per storey	S	As Per Building Regulations	As Per Building Regulations
Inspection of relocated dwellings upon completion for bond refund	С	\$124.00	\$124.00
Building Permit Archive Search	** C	\$65.00	\$63.00
Building Permit Renewal once expired	S	As Per Building Regulations	As Per Building Regulations

SCHEDULE OF FEES AND CHARGES

Effective from 1 August 2019

** All prices shown are inclusive of the Goods & Services Tax (where applicable) **

^{**} The value of statutory fees are shown at the time of budget adoption, but may be subject to change during the year **

	Statutory (s) or				
	Council (c) Fee	2019/20	2018/19	
Cemeteries					
Funeral Director's Licence Fee - Annual		С	\$470.00	\$470.00	
Funeral Director's Licence Fee - Single Interment		С	\$175.00	\$175.00	
Monumental Mason's Licence Fee - Annual		С	\$78.00	\$78.00	
Grave Number Plate		С	\$26.00	\$26.00	
Single Funeral Permit (Not Funeral Directors)		С	\$625.00	\$625.00	
Photos of a Grave		С	\$30.00	\$30.00	
Additional preparation and / or for mechanical hoist		С	Actual Costs to be Charged	N/A	
(a) Application (or renewal) for a Grant of Right of Burial - 25 Years - Includes Natural Earth Burials					
- Land 2.44m x 1.2m (per plot)		С	\$1,165.00	\$1,165.00	
- Grant of Memorial for Ashes (Niche Wall or Garden Niche)	**	С	\$330.00	\$330.00	
(b) Application to erect a headstone and/or monument/kerbing	**	С	\$63.00	\$63.00	
(c) Application for a Burial for:				• • • • • • • • • • • • • • • • • • • •	
- an ordinary grave	**	С	\$1,386.00	\$1,386.00	
- an Ordinary Grave (Section E - Headstone Section of Mount Barker Cemetery West)	**	С	\$1,575.00	\$1,575.00	
- a grave for any child under seven or stillborn		С	\$600.00	\$1,155.00	
- extra charge for each interment on a Saturday, Sunday or Public Holiday		С	\$1,155.00	\$1,155.00	
Note - Standard grave depth is 2.1m.					
(d) Application for Transfer of Right of Burial or Right of Memorial (Niche)		С	\$63.00	\$63.00	
(e) Re-Opening/Exhumation					
- Reopening		С	\$1,386.00	\$1,386.00	
- Exhumation		С	Actual Costs to be	Actual Costs to be	
- Landination		C	Charged	Charged	
(f) Reburial After Exhumation			Fee for standard burial	Fee for standard burial	
		С	applies	applies	
(g) Interment of Ashes in a Grave or Niche (Includes plaque installation; plus actual costs for bronze plaque)					
- Monday to Friday	**	С	\$500.00	\$500.00	
- Saturday, Sunday & Public Holidays	**	С	\$1,000.00	\$1,000.00	
- Vases for niche wall	**	С	\$90.00	\$90.00	

Statutory (s) or

SCHEDULE OF FEES AND CHARGES

Effective from 1 August 2019

^{**} The value of statutory fees are shown at the time of budget adoption, but may be subject to change during the year **

	Statutor Council	,		2018/19
(h) Miscellaneous Charges - Mount Barker (West) Cemetery	Council	(0) 1 00	2013/20	2010/19
Installation of Kerb Plaque - Garden of Remembrance (plus cost of plaque)	**	С	\$210.00	\$210.00
Installation of Additional Plaques - Memorial Seats (plus cost of plaque)	**	С	\$210.00	\$210.00
Memorial Rock - Standard - Up to 700mm High	**	С	\$2,625.00	\$2,625.00
Memorial Seat	**	С	\$3,150.00	\$3,150.00
Memorial Tree - Small Tree or Shrub - Up to 2m	**	C	\$1,575.00	\$1,575.00
Memorial Tree - Medium - 2m to 4m	**	C	\$2,100.00	\$2,100.00
Memorial Tree - Large - Over 4m	**	С	\$2,625.00	\$2,625.00
*The costs for memorial trees, seats and rocks include the grant of memorial and the option of a memorial bedrock / flower vase, which can hold up to two sets of ashes				
Memorial Tree - Plaques and Cameos	**	С	Actual Costs to be charged	Actual Costs to be charged
Memorial Niches (Eg: Bedrock, water urn) - Excludes interment of ashes	**	С	Actual Costs of materials and installation to be charged	Actual Costs of materials and installation to be charged

SCHEDULE OF FEES AND CHARGES

Effective from 1 August 2019

^{**} The value of statutory fees are shown at the time of budget adoption, but may be subject to change during the year **

	Statutory (s) or				
	Council (c) F		2018/19		
PROGRAM 11 - Recreation & Culture					
All facilities					
Bond for Chairs, Trestles & Tables	C		\$100.00		
Lost Keys / Swipe Cards	C	\$21.00 \$55.00	\$21.00 \$55.00		
Provision of additional bins for events (for five bins or part thereof)	C	ანე.00	\$55.00		
Schools & P & C Associations - Each Group Is Entitled to Receive Four Free (Donated) Hires of a Hall Per Annum					
Plantagenet District Hall					
Bond - Functions Without Alcohol	C	N/A	N/A		
Bond - Functions with Alcohol	C	N/A	N/A		
Half Day - less than Four Hours	** 0		N/A		
Full Day - More than Four Hours	** C	N/A	N/A		
Chair Set Up Fee	** C	N/A	N/A		
Note - District Hall now leased to Plantagenet Players					
Other Halls					
Kendenup and Narrikup Halls and District Hall Lesser Hall					
Bond - Functions Without Alcohol	C	\$200.00	\$200.00		
Bond - Functions with Alcohol	**	\$400.00 \$16.00	\$400.00		
Half Day - less than Four Hours Full Day - More than Four Hours	** C	\$16.00	\$16.00 \$30.00		
Per Half Day Regular Booking (< 4 hours)	** 0		\$10.00		
Per Full Day Regular Booking (> 4 hours)	** 0	\$16.00	\$16.00		
	•	Ψ10.00	Ψ10.00		
Frost Pavilion Bond - Functions Without Alcohol	_	#000.00	#000.00		
Bond - Functions with Alcohol	C	\$300.00 \$500.00	\$300.00 \$500.00		
Half Day - less than Four Hours	** 0	\$100.00	\$100.00		
Full Day - More than Four Hours	** 0	\$175.00	\$175.00		
Per hour Rate	** C	N/A	N/A		
Taylor-Dennis Pavilion					
Bond - Functions Without Alcohol	C	N/A	N/A		
Bond - Functions with Alcohol	C		N/A		
Half Day - less than Four Hours	C	\$0.00	\$0.00		
Full Day - More than Four Hours	** 0	\$0.00	\$0.00		
Chair Set Up Fee	**	Per Staff Charge-out	Per Staff Charge-out		
Grain Sec. op 1 Ge		Fee (Page 1)	Fee (Page 1)		

SCHEDULE OF FEES AND CHARGES

Effective from 1 August 2019

^{**} The value of statutory fees are shown at the time of budget adoption, but may be subject to change during the year **

	Statutory (s) or				
	Council	(c) Fee	2019/20	2018/19	
Skinner Pavilion					
Half Day - less than Four Hours	**	С	\$30.00	\$30.00	
Full Day - More than Four Hours	**	С	\$63.00	\$63.00	
Frost Park Sheep Pavilion					
Bond - Functions Without Alcohol		С	N/A	N/A	
Bond - Functions with Alcohol		С	N/A	N/A	
Half Day - less than Four Hours	**	С	\$0.00	\$0.00	
Full Day - More than Four Hours	**	С	\$0.00	\$0.00	
Bond On Sheep Pens		С	\$300.00	\$300.00	
Livestock sales - Sheep Pavilion (eg: cattle, sheep or goats) - (Includes 10% Agricultural Society Pen Hire) Pen Hire for Livestock Sales above - \$31.50 inc GST income to be paid to Agricultural Society	**	С	\$346.50	\$315.00	
Private Sales Cleaning Fee - If required	**		Actual costs to be	Actual costs to be	
	* *	С	charged	charged	
Showers & Toilets Only	**	С	\$44.00	\$44.00	
Frost Park					
Bond for Hire of Oval and/or Shared Equine Facility		С	\$400.00	\$400.00	
Agricultural Field Days (Commercial)	**	С	\$625.00	\$625.00	
Shared Equine Facility (Oval Only) - Per Day (Excluding Frost Park User Group members)	**	С	\$0.00	\$0.00	
Shared Equine Facility - Per Annum - (RDA, Stock Horse Society and Mt Barker Campdraft - Each)	**	С	\$0.00	\$0.00	
Note: Campdraft Arena may only be hired with express approval of Stock Horse Society and Mt Barker Campdraft Club, who own the infrastructure					
Mount Barker Turf Club - Per Meeting (Frost Park Facility as well as nearby archery ground for parking) Bond for Frost Pavilion required.	**	С	\$560.00	\$560.00	
Note: Per meeting hire for Turf Club includes day before and day after race day; Grapes & Gallops includes two days before and two days after					
Hire of Oval	**	С	\$0.00	\$0.00	
Training (With Lights) - Per Hour	**	C	\$17.00	\$17.00	
Bond per person capped at \$1,000.00 for multiple simultaneous hires		-		,	
Circus - Fee	**	С	\$580.00	\$580.00	
Circus - Bond	**	C	\$1,500.00	\$1,500.00	
Water Charge (Frost Park dam or Lot 81 dam) - Per Kilolitre	**	С	\$0.65	N/A	
		-			

SCHEDULE OF FEES AND CHARGES

Effective from 1 August 2019

^{**} The value of statutory fees are shown at the time of budget adoption, but may be subject to change during the year **

	Statutory (s) or			
	Council	(c) Fee	2019/20	2018/19
Sounness Park				
<u>Grounds</u>				
Bond - Ovals or Grounds - Functions Without Alcohol (Non-Foundation Clubs)	**	С	\$400.00	\$400.00
Bond - Ovals or Grounds - Functions With Alcohol (Non-Foundation Clubs)	**	С	\$800.00	\$800.00
Bond - Hockey Ground - With or without alcohol (Non-Foundation Clubs)	**	С	\$1,000.00	\$1,000.00
Bond per person capped at \$1,000.00 for multiple simultaneous hires				
Lights - Competition (Per Hour)	**	С	\$21.00	\$21.00
Lights - Training (Per Hour)	**	С	\$16.00	\$16.00
Lights Key Deposit (Per Disc)	**	С	\$50.00	\$50.00
Circus - Fee (Not permitted)	**	С	N/A	N/A
Circus - Bond (N/A)	**	С	N/A	N/A
Note - There is no charge for training, competition or events on any oval or the hockey ground.				
Change Rooms (Shire of Plantagenet has resumed control from PSC - Fees effective from 1 July 2018)				
Bond	**	С	\$1,000.00	\$1,000.00
Note: For Foundation Club usage, the total bond is required, payable by any club or combination of clubs. Bond per team capped at \$1,000.00 for multiple facilities/events				
Key Deposit (Per Key/Disc)	**	С	\$50.00	\$50.00
Hire of changeroom 1 (includes strapping room 1)	**	С	\$25.00	\$25.00
Hire of changeroom 2 (includes strapping room 2)	**	C	\$25.00	\$25.00 \$25.00
Hire of changeroom 3	**	C	\$25.00	\$25.00 \$25.00
Hire of changeroom 4	**	С	\$25.00	\$25.00 \$25.00
(The charge for hire of Changerooms and Umpire Rooms is \$ per day or part thereof. Applies to training, competition and events)		C	φ25.00	φ23.00
(The Unique for fine or Changerooms and Ompire Rooms is \$ per day or part triefeor. Applies to training, competition and events) (The Umpire Rooms and Timekeeper's Box are free with any hire of changerooms - Maximum one Umpire Room per booking)				
Narrikup Oval				
Bond - Functions Without Alcohol	**	С	\$400.00	\$400.00
Bond - Functions With Alcohol	**	С	\$800.00	\$800.00
Cricket Association - Per Season - Per Oval (Oval Only)	**	C	Ψ600.00 N/A	\$800.00 N/A
Hire of Oval	**	C	N/A	N/A N/A
THE OF OVAL		C	IN/A	IN/A

SCHEDULE OF FEES AND CHARGES

Effective from 1 August 2019

^{**} The value of statutory fees are shown at the time of budget adoption, but may be subject to change during the year **

	Statutory Council		2019/20	2018/19
Mount Barker Public Swimming Pool	Council	(C) 1 CC	2019/20	2010/19
Bond - Functions Without Alcohol	**	С	\$300.00	\$300.00
Functions with Alcohol not permitted		ŭ	φουσιου	φοσοισσ
. State of the sta				
Normal Entry				
Under Five Years (Must be accompanied by a swimming adult)	**	С	Free	Free
Five - 16 Years	**	С	\$5.00	\$5.00
All Adults	**	С	\$5.00	\$5.00
Showers (Per 2 minute duration)	**	С	Free	Free
Spectators (Day or Part)	**	С	\$1.50	\$1.50
Concession			\$3.00	\$3.00
Corporate Membership - Minimum 10 Purchases	**	С	\$75.00 each	\$75.00 each
Season Tickets				
Geasur Tickets Under Five Years	**	С	N/A	N/A
Five - 16 Years	**	C	\$100.00	\$100.00
Adult Season Tickets	**	С	\$100.00	\$100.00
Adult Season Tickets - Concession	**	C	\$65.00	\$65.00
Addit deason Florets - Oditicession		C	ψ05.00	Ψ03.00
Family Season Tickets - Two Adults & Two Children	**	С	\$300.00	\$300.00
- Additional family members	**	С	\$35.00	\$35.00
Half Season Tickets	**		N1/A	N1/A
Under Five Years - Half Season Tickets - 1 February Onwards	**	С	N/A	N/A
Five - 16 Years - Half Season Tickets - 1 February Onwards	**	С	\$50.00	\$50.00
Adult - Half Season Tickets - 1 February Onwards	**	С	\$50.00	\$50.00
Concession - Half Season Tickets - 1 February Onwards		С	\$32.50	\$32.50
Family Half Season Tickets - Two Adults & Two Children	**	С	\$150.00	\$150.00
- Additional family members	**	С	\$17.50	\$17.50
•			•	•
Swimming Classes				
School Swimming Classes - Other than Holders of Season Tickets	**	С	\$2.50	\$2.50
Vacation Swimming Classes - Other than Holders of Season Tickets	**	С	\$2.50	\$2.50
After Hours Group Bookings - Per Hour	**	С	\$94.00	\$94.00
Swimming Carnival Set Up Fee - Per Event		С	\$60.00	\$60.00
Aquatic Programs - at Cost Plus Staff Time		С	At Cost Plus Staff Time	At Cost Plus Staff Time

SCHEDULE OF FEES AND CHARGES

Effective from 1 August 2019

^{**} The value of statutory fees are shown at the time of budget adoption, but may be subject to change during the year **

	Statutory (s) or			
	Council (2019/20	2018/19
Mount Barker Rec.Centre	,	•		
Bond - Functions Without Alcohol		С	\$300.00	\$300.00
Bond - Functions with Alcohol		С	\$500.00	\$500.00
Entry to the Recreation Centre Hall				
Under 5 Years	**	С	Free	Free
Students under 16 or full time student with a student card			\$4.50	\$4.50
Adults	**	С	\$6.50	\$6.50
Concession	**	С	\$4.50	\$4.50
Spectator (Non-Function)	**	С	Nil	Nil
Adults - 10 Pass Card	**	С	\$58.50	\$58.50
Concession - 10 Pass Card	**	С	\$40.50	\$40.50
Carers of special needs participants (subject to looking after the participant at all times)	**	С	Nil	Nil
Entry to the Gymnasium and Group Fitness Classes				
Adults	**	С	\$11.00	\$11.00
Under 5 Years	**	С	\$5.50	\$5.50
Students under 16 or full time student with a student card			\$5.50	\$5.50
Concession	**	С	\$5.50	\$5.50
Adults - 10 Pass Card			\$100.00	\$100.00
Concession - 10 Pass Card	**	С	\$50.00	\$50.00
Gym and Group Fitness Supporting Activities				
Gym Appraisal	**	С	\$40.00	\$40.00
Personal Training - 30 Minutes (Excludes entry fee)	**	С	\$35.00	\$35.00
Personal Training Package - 3 sessions	**	C	5% reduction on above	5% reduction on above
Personal Training Package - 6 sessions	**	С	10% reduction on above	10% reduction on above
Small Group Training (up to 4 people) - 45 minute session (Excludes entry fee)	**	C	\$57.00	\$57.00
Small Group Training (up to 4 people) - 30 minute session (Excludes entry fee)	**	С	\$44.00	\$44.00
Specialised Recreation Programs (ie Barker's Biggest Loser)	**	С	At Cost Plus Staff Time	At Cost Plus Staff Time
Creche - Up to one hour - Per child	**	С	\$4.50	\$4.50
Creche - One hour to two hours - per child	**	С	\$7.00	\$7.00
Creche - Late child pickup fee - per half hour	**	С	\$10.00	\$10.00
Disposable Towels	**	С	At Cost	At Cost
<u>Squash</u>				
Squash Court Hire - Per Hour (Excludes entry fee)	**	С	\$11.00	\$11.00
All Racket Hire - Free with Membership	**	С	\$4.00	\$4.00

SCHEDULE OF FEES AND CHARGES

Effective from 1 August 2019

^{**} The value of statutory fees are shown at the time of budget adoption, but may be subject to change during the year **

	Statutory (s) or Council (c) Fee		2019/20	2018/19
Full Centre Memberships	Council	(0) 1 00	2013/20	2010/13
ADULT				
- One Month	**	С	\$100.00	\$100.00
- Three Months	**	С	\$192.50	\$192.50
- Six Months	**	С	\$319.00	\$319.00
- Twelve Months	**	С	\$517.00	\$517.00
FAMILY (Up to 2 adults and 2 children)				
- One Month	**	С	N/A	N/A
- Three Months	**	С	\$330.00	\$330.00
- Six Months	**	С	\$495.00	\$495.00
- Twelve Months	**	С	\$908.00	\$908.00
CONCESSION and STUDENTS under 16 or full time student with a student card	**		***	*
- One Month	**	С	\$66.00	\$66.00
- Three Months	**	С	\$130.00	\$130.68
- Six Months	**	С	\$218.00	\$217.80
- Twelve Months		С	\$363.00	\$363.00
Added cost for 24 hour Access to Gym (Swipe Card or Tag) (Applicable to 3, 6 & 12 month membership only)			\$27.50	\$27.50
Any twelve month full Rec.Centre membership purchased with a Swimming Pool season ticket will be eligible to receive a 10% disc	ount on the total of	combine	a price.	
Full Centre Memberships - Paid by Direct Debit				
ADULT				
- Twelve Months - (Fee payable per month)			\$50.50	\$50.50
FAMILY			ψ30.30	ψ30.30
- Twelve Months - (Fee payable per month)	**	С	\$84.50	\$84.50
CONCESSION and STUDENTS under 16 or full time student with a student card		ŭ	φοσσ	φοσσ
- Twelve Months - (Fee payable per month)			\$36.00	\$36.00
Added cost for 24 hour Access to Gym (Swipe Card) - Paid Upfront (Applicable to 3, 6 & 12 month membership only)			\$27.50	\$27.50
Fee for Early Exit from Direct Debit Contract			One month membership	One month membership
•			·	·
Full Centre Memberships - Inclusions				
- 6 and 12 month memberships include creche for up to 2 children (age limit applies)				
- Swipe cards and tags are loaned to members. Fee for loss or non-return of card	**	С	\$60.00	\$60.00
- 6 month members receive a free gym assessment and program				
- 12 month members receive a free gym assessment and program and one 30 minute personal training session				
- 12 month membership renewed prior to expiry entitles one extra month on the membership				
- 3 month members receive one free gym appraisal				

SCHEDULE OF FEES AND CHARGES

Effective from 1 August 2019

^{**} The value of statutory fees are shown at the time of budget adoption, but may be subject to change during the year **

		Statutory (s) or				
		Council (c) Fee	2019/20	2018/19	
Facility Hire Fees - During Advertised Ope	ning Hours					
Creche Room Hire - Per Hour		**	С	\$18.00	\$18.00	
Hire of One Multi-Sport Court - Per Hour		**	С	\$35.00	\$35.00	
Hire of Entire Recreation Centre (excl gym	and office) - Per Hour - Capped at \$700.00 Per Day	**	С	\$66.00	\$66.00	
Facility Hire Fees - Outside Advertised Ope	ening Hours					
Access to Centre (Room Hire Fees Addition	nal)	**	С	\$120.00	\$120.00	
Supervision Fee Per Hour (If Required)		**	С	\$60.00	\$60.00	
Centre Advertising Signage						
Display of Sign - Per Sign - Per Annum (Ad	elvertiser is responsible for installation cost)	**	С	\$82.50	\$82.50	
Mount Barker Public Library						
Temporary Membership - Bond - Non Resi	donto	**	С	\$50.00	\$50.00	
Replacement of Lost Cards	uents	**	-	\$2.50	\$2.50	
Fines Other - Per Item per week	(Maximum of CE 00 if returned in good condition before billed)	**	С	\$2.50 \$1.00	\$2.50 \$1.00	
·	(Maximum of \$5.00 if returned in good condition before billed)	**	С	As indicated on stock item	As indicated on stock item	
Items Lost and / or Damaged by Reader Account Fee	(Considered lost if 8 weeks overdue)	**	С			
	(Added to cost of lost item when billed)	**	С	\$11.00	\$11.00	
Photocopying A4 B&W - Per Copy		**	С	\$0.40	\$0.40	
Photocopying A4 Colour - Per Copy		**	С	\$2.20	\$2.20	
Photocopying A3 B&W - Per Copy		**	С	\$0.70	\$0.70	
Photocopying A3 Colour - Per Copy		**	С	\$4.40	\$4.40	
Laminating A4 - Per Sheet		**	С	\$2.20	\$2.20	
Shire Computer Usage - Per Hour		**	С	\$4.40	\$4.40	
Shire Computer Usage - 15 to 30 minutes			С	\$2.70	\$2.70	
Shire Computer Usage - Up to 15 minutes		**	С	\$1.70	\$1.70	
•	mins. Full fee to be pre-paid (Concession Card Holders only)	**	С	\$5.00	\$5.00	
Scanning - Up to 10 pages (Per scan recip	ient)	**	С	\$1.00	\$1.00	
Specialist Workshops / Programs		**	С	At Cost	At Cost	

SCHEDULE OF FEES AND CHARGES

Effective from 1 August 2019

** All prices shown are inclusive of the Goods & Services Tax (where applicable) **

^{**} The value of statutory fees are shown at the time of budget adoption, but may be subject to change during the year **

	Statutory (s) or			
	Council	(c) Fee	2019/20	2018/19
PROGRAM 13 - Economic Services				
Rural Services				
Waybill Books	**	С	\$19.00	\$19.00
Standpipe Cards	**	С	\$20.00	\$20.00
Standpipe Water - Per Kilolitre	**	С	\$9.00	\$3.50
Standpipe Water - Per Kilolitre ('Community' as classified by Water Corporation)	**	С	\$4.00	N/A
Non Potable Water Charge - Per Kilolitre	**	С	\$4.00	\$3.50
Mount Barker Regional Saleyards				
Cattle Weighing & Penning - Per Head	**	С	\$10.23	\$10.12
Cattle Penning Only - Per Head	**	С	\$10.23	\$10.12
Cattle Weighing Only - Per Head	**	С	\$4.40	\$4.29
Private Weighs - Per Head	**	С	\$4.40	\$4.29
Shipping Weighs - Per Head	**	С	\$4.40	\$4.29
Private/Shipping/Weighing only (per head – under 20 Cattle)	**	С	\$6.16	\$6.05
Stud Bull Sale - Per Head	**	С	\$13.64	\$13.53
Feed - Per Bale	**	С	At Cost Plus \$5.30	At Cost Plus \$5.30
Removal - Per Head - minimum charge (plus excess costs above minimum and disposal fee	**	С	\$171.82	\$170.10
Agents Levy - Per Head	**	С	\$1.10	\$1.10
Wash Down Fee - Per Minute - Minimum Charge \$5.50	**	С	\$0.66	\$0.65
Manure Sales - Per Bobcat Bucket	**	С	\$16.50	\$16.50
NLIS tagging services (per head / without permit – no evidence of previous tag)	**	С	\$40.37	\$40.04
NLIS tagging services (per head / without permit - evidence of previous tag)	**	С	\$20.24	\$20.02
NLIS tagging services (per head / non-readable tag)	**	С	\$20.24	\$20.02
NLIS tagging services (per head / with permit)	**	С	\$20.24	\$20.02
NLIS tagging services - Bulls (per head)	**	С	\$59.51	\$58.96
Transit Cattle - Per Head - Per Day (>2 animals)	**	С	\$4.51	\$4.40
Transit Cattle - Per Head - Per Day (<=2 animals)	**	С	\$6.05	\$5.94
Crush Fee - Per Head	**	С	\$2.86	\$2.75
Agistment Fee (per head/per week)	**	С	\$0.44	\$0.40
Transport Licensing				
Special Series Local Authority Number Plates (eg: 10 PL)	**	С	\$38.00	\$38.00

Statutory (s) or

SCHEDULE OF FEES AND CHARGES

Effective from 1 August 2019

^{**} The value of statutory fees are shown at the time of budget adoption, but may be subject to change during the year **

	Statuto	ry (s) or		
	Council	(c) Fee	2019/20	2018/19
PROGRAM 14 - Other Property & Services				
Works and Services				
Gates Permit Application (Five year period - pro rata)	**	С	\$66.00	\$66.00
Gates Permit Renewal			N/A	N/A
Permanent Road Closure Application	**	С	\$650.00	\$650.00
Temporary Road Closure Application	**	С	Actual CostsTo Be Charged	Actual CostsTo Be Charged
Road Renaming Application	**	С	\$250.00 Plus Actual Costs	\$250.00 Plus Actual Costs
Service & Tourism Directional Signs:	**	С		
- Application Fee & Sign	**	С	\$440.00	\$440.00
Erection of Lowood Road Banners	**	С	Actual CostsTo Be Charged	Actual CostsTo Be Charged
Tourist Board Advertising Signs (Production and Insertion on Board)	**	С	\$70.00	\$34.00
Standard Crossover Charges (The Council will subsidise half of this cost subject to conforming with specifications - Refer to Policy I/R/13)				
- Sealed Urban Crossover (Sealed Roads Only)	**	С	\$605.00	\$605.00
- Unsealed Urban Crossover (Unsealed Roads Only)	**	C	\$370.00	\$370.00
- Sealed Rural Crossover	**	С	\$605.00	\$605.00
- Unsealed Rural Crossover	**	C	\$480.00	\$480.00
			• • • • • • • • • • • • • • • • • • • •	,

SCHEDULE OF FEES AND CHARGES

Effective from 1 August 2019

** All prices shown are inclusive of the Goods & Services Tax (where applicable) **

^{**} The value of statutory fees are shown at the time of budget adoption, but may be subject to change during the year **

	Council	c) Fee	2019/20	2018/19
Plant Hire - Hourly Rate Inclusive of Operator - Wet Hire (Subject to provisions of Private Works Policy)				
Excavator	**	С	\$185.00	\$185.00
Grader	**	С	\$185.00	\$185.00
Loader	**	С	\$155.00	\$155.00
Backhoe/Loader	**	С	\$108.00	\$108.00
Skid-steer Loader	**	С	\$92.00	\$92.00
Low Loader	**	С	\$150.00	\$150.00
7/8 Tonne Truck	**	С	\$102.00	\$102.00
Tandem Truck	**	С	\$128.00	\$128.00
Tandem Truck & Pig Trailer	**	С	\$192.00	\$192.00
Tractor & Broom/Slasher/Cutter	**	С	\$118.00	\$118.00
4 Tonne Truck	**	С	\$86.00	\$86.00
Chipper - Two men	**	С	\$160.00	\$160.00
Vibrating Roller	**	С	\$144.00	\$144.00
Multi Wheel Roller	**	С	\$144.00	\$144.00
Semi Trailer	**	С	\$155.00	\$155.00
Fogger	**	С	\$60.00	\$60.00
Kanga Mini Skid-Steer Loader	**	С	\$72.00	\$72.00
Supply of Sand & Gravel Per m3 - Excluding Delivery	**	С	\$19.00	\$19.00
Supply of Concrete Pipes	**	С	Actual purchase costs	Actual purchase costs
			plus delivery to be	plus delivery to be
			charged	charged
Additional Labour Hours - Standard (As per staff charge-out fee - page 1)	**	С	\$62.00	\$43.00
The above charges will be modified in accordance with adjustments for applicable penalty labour rates (ie: weekend work)				
Fee to administer private and State Government contract work (% of value of works)			10%	10%
NOTE: Plant Availability Is Subject to the Council's Road Program				

Statutory (s) or