




CONTENTS

		PAGE
1.	CONTENTS INTRODUCTION KEY BUDGET FEATURES	(i)-(ii) (iii) (iv)
2.	STATUTORY BUDGET Financial Statements Statement of Comprehensive Income by Nature or Type Statement of Cash Flows	2 3
	Statement of Financial Activity	4
	Notes to and Forming Part of the Budget	
	Index of Notes	5
	Note 1 Basis of Preparation	6-7
	Note 2 - Rates and Service Charges	8-10
	Note 3 - Net Current Assets	11-12
	Note 4 - Reconciliation of Cash	13
	Note 5 - Fixed Assets	14
	Note 6 - Depreciation	15
	Note 7 - Borrowings	16-17
	Note 8 – Lease Liabilities	18
	Note 9 – Reserve Accounts	19-20
	Note 10 – Revenue Recognition	21
	Note 11 – Program Information	22-23
	Note 12 - Other Information	24
	Note 13 – Elected Members Remuneration	25
	Note 14 – Trust Funds	26
	Note 15 - Fees and Charges	27
3.	DETAILED CAPITAL PROGRAMS	
•	Note 16 - Capital Revenue and Expenditure by Program	28-33
4.	SUPPLEMENTARY INFORMATION	
••	Note 17 – Trading Undertakings (Mount Barker Regional Saleyards)	34
	Note 18 – Community Grants	35
	Note 19 – Non Rateable and Exempt Properties	36
	Note 20 - Road Construction Program	37
	Note 21 - Plant Replacement Program	38



CONTENTS

	PAGE
5. DETAILED OPERATING PROGRAMS Operating Revenue and Expenditure by Pro-	•
Program 3 - General Purpose Fund	ding 39-40
Program 4 - Governance	41-42
Program 5 - Law, Order & Public S	afety 43-47
Program 7 - Health	48-49
Program 8 - Education & Welfare	50-53
Program 9 – Housing	54
Program 10 - Community Amenities	55-58
Program 11 - Recreation & Culture	59-66
Program 12 – Transport	67-78
Program 13 - Economic Services	79-85
Program 14 - Other Property & Serv	ices 86-94
6. FEES AND CHARGES	
Schedule of Fees and Charges	95-119





The budget comprises expenditure of \$30.8 million including operating expenditure of \$20.6 million and capital expenditure of \$10.2 million.

Income

In line with the Shire's Budget Preparation policy, consideration has been given to economic growth and likely Shire wage growth over the next two years to assist Council in determining the annual % rate increase.

WALGA's economic briefing states that 'The LGCI increased by 6.4 per cent in 2021-22, the highest increase since the index began in 2001-02. While the Index is expected to remain above average in 2022-23 (4.1% growth), it will slow from the current record high levels as construction costs start to ease.'

Given the current levels of CPI and LGCI, in order to keep pace with predicted economic growth a rate increase of 5% has been adopted.

The general minimum rate for GRV properties will increase by around 5% to \$1,020.00. The UV minimum rate will be \$1,050 (8%).

This is the first time we will have a difference between these two minimum rates. The UV minimum rate has been increased by an additional 3% to resolve an anomaly with the level of rates raised on properties with acreage i.e. the lifestyle lots between 1 hectare and 40 hectares. This is the first year's increase above the GRV rate and will likely be similar for the next 2 years.

Currently, most of the properties in that category are rated using an Unimproved Value (UV) and generally minimum rated.

For 2022/2023, the average Mount Barker townsite rated property is rated at \$1,325.31, and the average rural townsite property is rated at \$1,034.60. Currently 79% of unimproved properties up to 40 hectares are rated on the minimum rate (\$970 in 2022/23). Ideally, these properties would be rated more in line with an average rural townsite property. These properties are predominantly used for residential lifestyle purposes and have similar service level expectations as rural townsite properties.

Revaluation of Unimproved Value properties

A revaluation of unimproved value rates base has been carried out by the Valuer General's Office for the 2023/2024 financial year. The movement is as follows.

	2022/2023	2023/2024	Movement
Total UV Valuation	\$737,287,700	\$908,316,900	18.9%

In line with Council Policy F/FM/12, a ratio has been used to determine the proportion of rates raised between property valuation categories, regardless of revaluations. This has been combined with adjustments in the respective rates in the dollar to reflect a proportionate increase in rates.

This has resulted in the rates in the dollar being adjusted as follows:

- Unimproved Value 0.6867 to 0.5831 (decrease of 15.1%).
- Gross Rental Value 10.5176 to 11.3548 (increase of 4.4%).



Expenditure

Projects include Stage 1B of the redevelopment of the Mount Barker Swimming Pool, although this will be subject to ongoing investigation and refinement of the project scope. This phase will be lengthy and the project will likely not eventuate until the next financial year.

The road construction program comprises carry forward projects totalling \$630,000.00 as well as new road and drainage construction projects worth \$1.8 million. However, this budget shifts the focus of the works program away from the typical annual 'construction' period into an extended road maintenance program, primarily aimed at clearing out drainage lines with various degrees of debris (tree trunks, leaves and general detritus), inspecting and maintaining culverts (including re-instating damaged headwalls), clearing the backslopes and maintenance zones of regrowth and a heavy emphasis on spraying these same areas to prevent annual grass growth and limit seedling regrowth.

During 2022/2023 the Shire completed a Building Condition Audit Report of its Shire buildings. This aimed to develop of a five-year maintenance program to ensure the upkeep of those buildings. The report provides guidance on maintenance task to be undertaken on a cyclic program. Where there is significant damage to the structural integrity of a building the recommendation is to engage a suitably qualified structural engineer to report on and recommend suitable treatments for the issues found. The 20232/2024 budget includes approximately \$200,000.00 to address the issues raised in the first year of this report. Many of the issues reported on require further assessment and quotation before being carried out.

Due somewhat to internal resourcing issues, a number of projects have been carried forward from 2022/2023. The highest value projects are \$150,000.00 for the redevelopment of the youth precinct at Wilson Park, 150,000.00 for the subdivision of the Shire property in Martin Street and \$370,000.00 for infrastructure on Mt Pwakkenback as part of the mountain bike trails development.

Proposed plant purchases include the replacement of the Isuzu NPR 300 tipper and turf vertimower (carried forward) Toro GM360 4WD Mower and one passenger vehicle.

The Council will also return \$108,154.00 to the community through its Community Grants Program.



KEY FEATURES

Subdivision of Martin Street land	\$150,000
Swimming pool Stage 1B (subject to ongoing investigation)	\$3,750,000
Wilson Park youth precinct	\$150,000
New Rocky Gully and Woogenellup BFB sheds (subject to DFES)	\$1,545,000
Mount Pwakkenback - Infrastructure to support mountain bike trails	\$370,000
Porongurup Hall / Toilet Upgrade	\$120,000

ROADWORKS PROGRAM:

Roads to Recovery (Fully Federal funded)


Barrow Road - SLK3.75 - 13.46 - Gravel Overlay	\$255,000
Mitchell Street - SLK 0.0 - 2.35 - Additional Width	\$79,128
Newman Road - SLK 0.0 - 0.468 - Widen, Sheet & Construct	\$134,784
Memorial Road - Resurface	\$126,720

Regional Road Group (2/3 State & 1/3 Shire)

Red Gum Pass Road - SLK4.33 - 7.59 - Reseal	\$135,000
Martagallup Road - SLK 5.0 - 10.65 – Reseal	\$158,490
Carbarup Rd - SLK TBD - Reseal	\$352,688
Palmdale Road - SLK 8.42 - 11.5 - Resheet	\$123,713

Council and Other Funded

Chauvel Road - SLK 0.49 - 2.23 - Reseal (Council)	\$76,910
Knights Rd SLK 8.99 - 14.69 - Gravel Resheet (Council)	\$150,000



SHIRE OF PLANTAGENET ANNUAL BUDGET

FOR THE YEAR ENDED 30 JUNE 2024

LOCAL GOVERNMENT ACT 1995

TABLE OF CONTENTS

Statement of Comprehensive Income by Nature or Type	2
Statement of Cash Flows	3
Statement of Financial Activity	4
Index of Notes to the Budget	5

SHIRE'S VISION

Plantagenet, building a sustainable and respectful community, where the environment is preserved and natural beauty and diversity provide opportunities for all.

SHIRE OF PLANTAGENET STATEMENT OF COMPREHENSIVE INCOME BY NATURE FOR THE YEAR ENDED 30 JUNE 2024

	NOTE	2023/24 Budget	2022/23 Actual	2022/23 Budget
Revenue		\$	\$	\$
Rates	2(a)	7,818,093	7,446,583	7,439,995
Operating grants, subsidies and contributions	11	1,660,525	3,840,855	2,828,984
Fees and charges	15	2,321,862	2,195,114	2,361,732
Interest revenue	12(a)	242,450	275,560	70,540
Other revenue	12(b)	467,807	557,447	517,655
		12,510,737	14,315,559	13,218,906
Expenses				
Employee costs		(6,602,711)	(5,741,948)	(5,936,898)
Materials and contracts		(5,888,273)	(2,981,529)	(5,553,415)
Utility charges		(565,521)	(382,552)	(395,952)
Depreciation	6	(6,812,464)	(6,544,787)	(6,293,585)
Finance costs	12(d)	(70,951)	(68,779)	(69,251)
Insurance		(341,358)	(335,147)	(341,010)
Other expenditure		(401,268)	(447,867)	(424,838)
		(20,682,546)	(16,502,609)	(19,014,949)
		(8,171,809)	(2,187,050)	(5,796,043)
Capital grants, subsidies and contributions	11	3,152,939	2,157,295	3,587,501
Profit on asset disposals	5	34,719	242,835	300,733
Loss on asset disposals		0	(41,000)	(22,489)
		3,187,658	2,359,130	3,865,745
Net result for the period		(4,984,151)	172,080	(1,930,298)
Other comprehensive income				
Items that will not be reclassified subsequently to profit or loss				
Total other comprehensive income for the period		0	0	0
Total comprehensive income for the period		(4,984,151)	172,080	(1,930,298)

This statement is to be read in conjunction with the accompanying notes.

SHIRE OF PLANTAGENET STATEMENT OF CASH FLOWS FOR THE YEAR ENDED 30 JUNE 2024

		2023/24	2022/23	2022/23
CASH FLOWS FROM OPERATING ACTIVITIES	NOTE	Budget	Actual	Budget
Receipts		\$	\$	\$
Rates		7,695,878	7,461,392	7,439,995
Operating grants, subsidies and contributions		1,659,269	3,921,561	2,843,554
Fees and charges		2,321,862	2,195,114	2,361,732
Interest revenue		242,450	275,560	70,540
Other revenue		467,807	557,447	517,655
		12,387,266	14,411,074	13,233,476
Payments				
Employee costs		(6,430,201)	(5,563,272)	(5,891,263)
Materials and contracts		(6,120,562)	(2,420,367)	(5,169,865)
Utility charges		(565,521)	(382,552)	(395,952)
Finance costs		(65,951)	(69,869)	(69,251)
Insurance		(341,358)	(335,147)	(341,010)
Other expenditure		(401,268)	(447,867)	(424,838)
		(13,924,861)	(9,219,074)	(12,292,179)
Net cash provided by (used in) operating activities	4	(1,537,595)	5,192,000	941,297
Net cash provided by (used in) operating activities	4	(1,557,595)	3,192,000	941,297
CASH FLOWS FROM INVESTING ACTIVITIES				
Payments for purchase of property, plant & equipment	5(a)	(2,913,235)	(1,253,489)	(1,872,314)
Payments for construction of infrastructure	5(b)	(6,983,313)	(3,698,923)	(5,744,584)
Capital grants, subsidies and contributions	- ()	2,777,294	1,895,776	3,185,700
Proceeds from sale of property, plant and equipment	5(a)	141,500	466,364	741,000
Proceeds on financial assets at amortised cost - self	- ()			
supporting loans		62,555	73,138	0
Net cash provided by (used in) investing activities		(6,915,199)	(2,517,134)	(3,690,198)
CASH FLOWS FROM FINANCING ACTIVITIES				
Repayment of borrowings	7(a)	(412,002)	(422,431)	(422,294)
Payments for principal portion of lease liabilities	8	(12,725)	(12,725)	(20,594)
Proceeds from new borrowings	7(a)	3,550,000	0	350,000
Net cash provided by (used in) financing activities	()	3,125,273	(435,155)	(92,888)
Net increase (decrease) in cash held		(5,327,521)	2,239,711	(2,841,789)
Cash at beginning of year		10,473,843	8,233,384	8,097,737
Cash and cash equivalents at the end of the year	4	5,146,322	10,473,095	5,255,948

This statement is to be read in conjunction with the accompanying notes.

SHIRE OF PLANTAGENET STATEMENT OF FINANCIAL ACTIVITY FOR THE YEAR ENDED 30 JUNE 2024

FOR THE YEAR ENDED 30 JUNE 2024		2222/21		
		2023/24	2022/23	2022/23
OPERATING ACTIVITIES	NOTE	Budget	Actual	Budget
Revenue from operating activities		\$	\$	\$
Rates	2(a)	7,818,093	7,446,583	7,439,995
Operating grants, subsidies and contributions	11	1,660,525	3,840,855	2,828,984
Fees and charges	15	2,321,862	2,195,114	2,361,732
Interest revenue	12(a)	242,450	275,560	70,540
Other revenue	12(b)	467,807	557,447	517,655
Profit on asset disposals	5	34,719	242,835	300,733
		12,545,456	14,558,394	13,519,639
Expenditure from operating activities				
Employee costs		(6,602,711)	(5,741,948)	(5,936,898)
Materials and contracts		(5,888,273)	(2,981,529)	(5,553,415)
Utility charges		(565,521)	(382,552)	(395,952)
Depreciation	6	(6,812,464)	(6,544,787)	(6,293,585)
Finance costs	12(d)	(70,951)	(68,779)	(69,251)
Insurance	. ,	(341,358)	(335,147)	(341,010)
Other expenditure		(401,268)	(447,867)	(424,838)
Loss on asset disposals	5	0	(41,000)	(22,489)
·		(20,682,546)	(16,543,609)	(19,037,438)
Non-cash amounts excluded from operating activities	3(b)	6,794,268	6,356,542	6,106,612
Amount attributable to operating activities	. ,	(1,342,822)	4,371,327	588,813
INVESTING ACTIVITIES				
Inflows from investing activities				
Capital grants, subsidies and contributions		3,152,939	2,157,295	3,587,501
Proceeds from disposal of assets	5	141,500	466,364	741,000
Proceeds from financial assets at amortised cost - self supporting loans		62,555	73,138	0
		3,356,994	2,696,797	4,328,501
Outflows from investing activities				
Payments for property, plant and equipment	5(a)	(2,913,235)	(1,253,489)	(1,872,314)
Payments for construction of infrastructure	5(b)	(6,983,313)	(3,698,923)	(5,744,584)
		(9,896,548)	(4,952,412)	(7,616,898)
Amount attributable to investing activities		(6,560,295)	(2,227,374)	(3,288,397)
FINANCING ACTIVITIES				
Inflows from financing activities				
Proceeds from new borrowings	7(a)	3,550,000	0	350,000
Transfers from reserve accounts	9(a)	1,806,635	1,047,688	1,386,325
	. ,	5,356,635	1,047,688	1,736,325
Outflows from financing activities				
Repayment of borrowings	7(a)	(412,002)	(422,431)	(422,294)
Payments for principal portion of lease liabilities	8	(12,725)	(12,725)	(20,594)
Transfer SS Loan to Community Group		0	0	(70,000)
Transfers to reserve accounts	9(a)	(1,332,604)	(2,034,461)	(1,838,595)
	- ()	(1,757,331)	(2,469,616)	(2,351,483)
Amount attributable to financing activities		3,599,304	(1,421,928)	(615,158)
MOVEMENT IN SURPLUS OR DEFICIT				
Surplus or deficit at the start of the financial year	3	4,303,813	3,581,788	3,314,742
Amount attributable to operating activities		(1,342,822)	4,371,327	588,813
Amount attributable to investing activities		(6,560,295)	(2,227,374)	(3,288,397)
Amount attributable to financing activities		3,599,304	(1,421,928)	(615,158)
Surplus or deficit at the end of the financial year	3	0	4,303,813	0

SHIRE OF PLANTAGENET FOR THE YEAR ENDED 30 JUNE 2024 INDEX OF NOTES TO THE BUDGET

Note 1	Basis of Preparation	6
Note 2	Rates and Service Charges	8
Note 3	Net Current Assets	11
Note 4	Reconciliation of cash	13
Note 5	Fixed Assets	14
Note 6	Depreciation	15
Note 7	Borrowings	16
Note 8	Lease Liabilities	18
Note 9	Reserves	19
Note 10	Revenue Recognition	21
Note 11	Program Information	22
Note 12	Other Information	24
Note 13	Elected Members Remuneration	25
Note 14	Trust Funds	26
Note 15	Fees and Charges	27

1(a) BASIS OF PREPARATION

The annual budget has been prepared in accordance with Australian Accounting Standards (as they apply to local governments and not-for-profit entities) and interpretations of the Australian Accounting Standards Board, and the *Local Government Act 1995* and accompanying regulations.

The Local Government Act 1995 and accompanying Regulations take precedence over Australian Accounting Standards where they are inconsistent.

The Local Government (Financial Management) Regulations 1996 specify that vested land is a right-of-use asset to be measured at cost. All right-of-use assets (other than vested improvements) under zero cost concessionary leases are measured at zero cost rather than at fair value. The exception is vested improvements on concessionary land leases such as roads, buildings or other infrastructure which continue to be reported at fair value, as opposed to the vested land which is measured at zero cost. The measurement of vested improvements at fair value is a departure from AASB 16 which would have required the Shire to measure any vested improvements at zero cost.

Accounting policies which have been adopted in the preparation of this annual budget have been consistently applied unless stated otherwise. Except for cash flow and rate setting information, the budget has been prepared on the accrual basis and is based on historical costs, modified, where applicable, by the measurement at fair value of selected non-current assets, financial assets and liabilities.

Financial reporting disclosures in relation to assets and liabilities required by the Australian Accounting Standards have not been made unless considered important for the understanding of the budget or required by legislation.

The local government reporting entity

All funds through which the Shire of Plantagenet controls resources to carry on its functions have been included in the financial statements forming part of this annual budget.

In the process of reporting on the local government as a single unit, all transactions and balances between those Funds (for example, loans and transfers between Funds) have been eliminated.

All monies held in the Trust Fund are excluded from the financial statements. A separate statement of those monies appears at Note 14 to the annual budget.

2022/23 actual balances

Balances shown in this budget as 2022/23 Actual are estimates as forecast at the time of preparation of the annual budget and are subject to final adjustments.

Budget comparative figures

Unless otherwise stated, the budget comparative figures shown in the budget relate to the original budget estimate for the relevant item of disclosure.

Comparative figures

Where required, comparative figures have been adjusted to conform with changes in presentation for the current financial year.

Initial application of accounting standards

During the budget year, the below revised Australian Accounting Standards and Interpretations are expected to be compiled, become mandatory and be applicable to its operations.

- AASB 2021-2 Amendments to Australian Accounting Standards
- Disclosure of Accounting Policies or Definition of Accounting Estimates
- · AASB 2021-6 Amendments to Australian Accounting Standards
- Disclosure of Accounting Policies: Tier 2 and Other Australian Accounting Standards
- AASB 2022-7 Editorial Corrections to Australian Accounting Standards and Repeal of Superseded and Redundant Standards

It is not expected these standards will have an impact on the annual budget.

New accounting standards for application in future years

The following new accounting standards will have application to local government in future years:

- AASB 2014-10 Amendments to Australian Accounting Standards
- Sale or Contribution of Assets between an Investor and its Associate or Joint Venture
- AASB 2020-1 Amendments to Australian Accounting Standards
- Classification of Liabilities as Current or Non-current
- AASB 2021-7c Amendments to Australian Accounting Standards
- Effective Date of Amendments to AASB 10 and AASB 128 and Editorial Corrections [deferred AASB 10 and AASB 128 amendments in AASB 2014-10 apply]
- AASB 2022-5 Amendments to Australian Accounting Standards
- Lease Liability in a Sale and Leaseback
- AASB 2022-6 Amendments to Australian Accounting Standards
- Non-current Liabilities with Covenants
- AASB 2022-10 Amendments to Australian Accounting Standards
- Fair Value Measurement of Non-Financial Assets of Not-for-Profit Public Sector Entities

It is not expected these standards will have an impact on the annual budget.

Judgements, estimates and assumptions

The preparation of the annual budget in conformity with Australian Accounting Standards requires management to make judgements, estimates and assumptions that effect the application of policies and reported amounts of assets and liabilities, income and expenses.

The estimates and associated assumptions are based on historical experience and various other factors that are believed to be reasonable under the circumstances; the results of which form the basis of making the judgements about carrying values of assets and liabilities that are not readily apparent from other sources. Actual results may differ from these estimates.

The balances, transactions and disclosures impacted by accounting estimates are as follows:

- estimated fair value of certain financial assets
- estimation of fair values of land and buildings and investment property
- · impairment of financial assets
- estimation uncertainties and judgements made in relation to lease accounting
- estimated useful life of assets

Rounding off figures

All figures shown in this statement are rounded to the nearest dollar.

1(b) KEY TERMS AND DEFINITIONS - NATURE OR TYPE

REVENUES

RATES

All rates levied under the *Local Government Act* 1995. Includes general, differential, specific area rates, minimum payment, interim rates, back rates, ex-gratia rates, less discounts offered. Exclude administration fees, interest on instalments, interest on arrears, service charges and sewerage rates.

OPERATING GRANTS, SUBSIDIES AND CONTRIBUTIONS

All amounts received as grants, subsidies and contributions that are not capital grants.

CAPITAL GRANTS, SUBSIDIES AND CONTRIBUTIONS

Amounts received specifically for the acquisition, construction of new or the upgrading of non-current assets paid to a local government, irrespective of whether these amounts are received as capital grants, subsidies, contributions or donations.

REVENUE FROM CONTRACTS WITH CUSTOMERS

Revenue from contracts with customers is recognised when the local government satisfies its performance obligations under the contract.

FEES AND CHARGES

Revenues (other than service charges) from the use of facilities and charges made for local government services, sewerage rates, rentals, hire charges, fee for service, photocopying charges, licences, sale of goods or information, fines, penalties and administration fees.

Local governments may wish to disclose more detail such as rubbish collection fees, rental of property, fines and penalties, other fees and charges.

SERVICE CHARGES

Service charges imposed under *Division 6 of Part 6 of the Local* Government Act 1995. Regulation 54 of the Local Government (*Financial Management*) *Regulations 1996* identifies the charges which can be raised. These are television and radio broadcasting, underground electricity and neighbourhood surveillance services and water.

Exclude rubbish removal charges which should not be classified as a service charge. Interest and other items of a similar nature received from bank and investment accounts, interest on rate instalments, interest on rate arrears and interest on debtors.

INTEREST EARNINGS

Interest and other items of a similar nature received from bank and investment accounts, interest on rate instalments, interest on rate arrears and interest on debtors.

OTHER REVENUE / INCOME

Other revenue, which cannot be classified under the above headings, includes dividends, discounts, rebates etc.

PROFIT ON ASSET DISPOSAL

Gain on the disposal of assets including gains on the disposal of long-term investments.

EXPENSES

EMPLOYEE COSTS

All costs associated with the employment of person such as salaries, wages, allowances, benefits such as vehicle and housing, superannuation, employment expenses, removal expenses, relocation expenses, worker's compensation insurance, training costs, conferences, safety expenses, medical examinations, fringe benefit tax. etc.

Note AASB 119 Employee Benefits provides a definition of employee benefits which should be considered.

MATERIALS AND CONTRACTS

All expenditures on materials, supplies and contracts not classified under other headings. These include supply of goods and materials, legal expenses, consultancy, maintenance agreements, communication expenses (such as telephone and internet charges), advertising expenses, membership, periodicals, publications, hire expenses, rental, leases, postage and freight etc.

Local governments may wish to disclose more detail such as contract services, consultancy, information technology and rental or lease expenditures.

UTILITIES (GAS, ELECTRICITY, WATER)

Expenditures made to the respective agencies for the provision of power, gas or water.

Exclude expenditures incurred for the reinstatement of roadwork on behalf of these agencies.

INSURANCE

All insurance other than worker's compensation and health benefit insurance included as a cost of employment.

LOSS ON ASSET DISPOSAL

Loss on the disposal of fixed assets.

DEPRECIATION ON NON-CURRENT ASSETS

Depreciation and amortisation expenses raised on all classes of assets.

FINANCE COSTS

Interest and other costs of finance paid, including costs of finance for loan debentures, overdraft accommodation and refinancing expenses.

OTHER EXPENDITURE

Statutory fees, taxes, provision for bad debts, member's fees or levies including DFES levy and State taxes. Donations and subsidies made to community groups.

2. RATES AND SERVICE CHARGES

(a)	Rating Information			Number of	Rateable	2023/24 Budgeted rate	2023/24 Budgeted interim	2023/24 Budgeted back	2023/24 Budgeted total	2022/23 Actual total	2022/23 Budget total
	Rate Description	Basis of valuation	Rate in	properties	value	revenue	rates	rates	revenue	revenue	revenue
			\$		\$	\$	\$	\$	\$	\$	\$
(i)	General rates										
	Rural Townsite	Gross rental valuation	0.113548	183	1,956,851	222,197	0	0	222,197	221,785	220,023
	Mount Barker Townsite	Gross rental valuation	0.113548	734	9,986,792	1,133,980	0	0	1,133,980	1,097,416	1,095,146
	Strata Title	Gross rental valuation	0.113548	4	45,760	5,196	0	0	5,196	4,971	4,971
	Rural GRV	Gross rental valuation	0.113548	44	1,243,908	141,243	0	0	141,243	135,101	135,094
	Rural	Unimproved valuation	0.005831	1,064	816,832,000	4,762,947	0	0	4,762,947	4,556,343	4,571,471
	Mining	Unimproved valuation	0.005831	0	0	0	0	0	0	0	0
	Total general rates			2,029	830,065,311	6,265,563	0	0	6,265,563	6,015,616	6,026,705
			Minimum								
(ii)	Minimum payment		\$								
	Rural Townsite	Gross rental valuation	1,020	359	1,039,561	366,180	0	0	366,180	336,590	336,590
	Mount Barker Townsite	Gross rental valuation	1,020	307	1,952,567	313,140	0	0	313,140	285,180	285,180
	Strata Title	Gross rental valuation	1,020	87	193,390	88,740	0	0	88,740	84,390	84,390
	Rural GRV	Gross rental valuation	1,020	31	185,731	31,620	0	0	31,620	30,070	30,070
	Rural	Unimproved valuation	1,050	696	91,376,900	730,800	0	0	730,800	674,205	660,570
	Mining	Unimproved valuation	1,050	21	293,980	22,050	0	0	22,050	20,532	16,490
	Total minimum payments			1,501	95,042,129	1,552,530	0	0	1,552,530	1,430,967	1,413,290
	Total general rates and minir	mum payments		3,530	925,107,440	7,818,093	0	0	7,818,093	7,446,583	7,439,995
	Total rates					7,818,093	0	0	7,818,093	7,446,583	7,439,995

The Shire did not raise specified area rates for the year ended 30th June 2024.

All rateable properties within the district used predominately for non-rural purposes are rated according to their Gross Rental Valuation (GRV), all other properties are rated according to their Unimproved Valuation (UV).

The general rates detailed for the 2023/24 financial year have been determined by Council on the basis of raising the revenue required to meet the estimated deficiency between the total estimated expenditure proposed in the budget and the estimated revenue to be received from all sources other than general rates and also considering the extent of any increase in rating over the level adopted in the previous year.

The minimum rates have been determined by the Council on the basis that all ratepayers must make a reasonable contribution to the cost of local government services/facilities.

2. RATES AND SERVICE CHARGES (CONTINUED)

(b) Interest Charges and Instalments - Rates and Service Charges

The following instalment options are available to ratepayers for the payment of rates and service charges.

Option 1 (Full Payment)

Full amount of rates and charges including arrears, to be paid on or before 11 September 2023 or 35 days after the date of issue appearing on the rates notice whichever is the later.

Option 2 (Two Instalments)

First instalment to be made on or before 11 September 2023 or 35 days after the date of issue appearing on the rates notice whichever is later including all arrears and half the current rates; and

Second instalment to be made on or before 15 January 2024 or 2 months after the date of issue appearing on the rates notice whichever is later.

Option 3 (Four Instalments)

First instalment to be made on or before 11 September 2023 or 35 days after the date of issue appearing on the rates notice whichever is later including all arrears and half the current rates; and

Second instalment to be made on or before 13 November 2023 or 2 months after the date of issue appearing on the rates notice whichever is later.

Third instalment to be made on or before 15 January 2024 or 2 months after the date of the second instalment whichever is later

Fourth instalment to be made on or before 18 March 2024 or 2 months after the date of the third instalment whichever is later

Instalment options	Date due	Instalment plan admin charge	Instalment plan interest rate	Unpaid rates interest rates
		\$	%	%
Option one				
Single full payment	11/09/2023	0.00	0.00%	7.00%
Option two				
First instalment	11/09/2023	0.00	0.00%	7.00%
Second instalment	15/01/2024	7.50	5.50%	7.00%
Option three				
First instalment	11/09/2023	0.00	0.00%	7.00%
Second instalment	13/11/2023	7.50	5.50%	7.00%
Third instalment	15/01/2024	7.50	5.50%	7.00%
Fourth instalment	18/03/2024	7.50	5.50%	7.00%
		2023/24	2022/23	2022/23
		Budget revenue	Actual revenue	Budget revenue
		\$	\$	\$
Instalment plan admin cha	rge revenue	13,000	13,312	12,500
Instalment plan interest ea		22,000	22,019	20,000
Unpaid rates and service of	charge interest earned	30,000	33,138	28,040
		65,000	68,470	60,540

2. RATES AND SERVICE CHARGES (CONTINUED)

(c) Service Charges

The Shire did not raise service charges for the year ended 30th June 2024.

(d) Waivers or concessions

Rate, fee or charge								Circumstances in which the	
to which the waiver or	_	Waiver/			2023/24	2022/23	2022/23	waiver or concession is	Objects and reasons of the
concession is granted	Type	Concession	Discount %	Discount (\$)	Budget	Actual	Budget	granted	waiver or concession
			%	\$	\$	\$	\$		
Property Rates		Waiver	100.00%		1,020	970	9	970 Rates Donation - Mount Barker Men's Shed	Refer to Council Policy – A/PA/14 -
Property Rates		Waiver	100.00%		1,419	1,358	1,3	362 Rates Donation - Kendenup Golf Course and Country Club	
Property Rates		Waiver	100.00%		2,126	2,033	2,0	040 Rates Donation - Mount Barker Tourist Bureau	organisations using council and
Property Rates		Waiver	100.00%		1,476	1,412	1,4	417 Rates Donation - Mount Barker Tennis Courts	vested land - rateability
Property Rates		Waiver	100.00%		1,135	1,086	1,0	090 Rates Donation - Arts Centre (Mitchell House)	
Property Rates		Waiver	100.00%		32,504	31,096	31,1	197 Rates Donation - Mount Barker Community Centre	
Property Rates		Waiver	100.00%		2,775	2,655	2,6	664 Rates Donation - Sounness Park Clubrooms	
Property Rates		Waiver	100.00%		1,020	970	9	970 Rates Donation - Catchment Groups (Railway Station)	
Property Rates		Waiver	50.00%		710	679	6	681 50% Rates Donation - Lot 81 McDonald Avenue	
Property Rates		Waiver	100.00%		1,733	1,658	1,6	663 Rates Donation - Lot 250 Memorial Road (District Hall)	
Property Rates		Waiver	100.00%		1,020	970	9	970 Rates Donation - Lesser Hall	
Property Rates		Waiver	100.00%		1,020	970	9	970 Rates Donation - District (Lesser) Hall Outbuilding	
Property Rates		Waiver	100.00%		1,020	970	9	970 Rates Donation - Mount Barker Speedway	
Property Rates		Waiver	100.00%		1,050	970	9	970 Rates Donation - West Plantagenet Pony Club Grounds	
Property Rates		Waiver	100.00%		1,347	1,270	1,2	257 Rates Donation - Narpanup Golf Course	
Property Rates		Waiver	100.00%		1,050	970	9	970 Rates Donation - Mount Barker Communications Tower	
Property Rates		Waiver	100.00%		1,347	1,270	1,2	257 Rates Donation - Mount Barker Historic Museum	
Property Rates		Waiver	100.00%		1,050	970	9	970 Rates Donation - Kendenup Tennis Courts	
Property Rates		Waiver	100.00%		1,050	970	9	970 Rates Donation - Cattle Saleyards - Shed	
Property Rates		Waiver	100.00%		1,050	970	g	970 Rates Donation - Cattle Saleyards - Cattle Yards	
Property Rates		Waiver	100.00%		1,050	970	9	970 Rates Donation - Lot 150 Beverley Road Kendenup	
					57,972	55,188	55,2	298	

	NET CURRENT ASSETS		2023/24 Budget	2022/23 Actual	2022/23 Budget
(a)	Composition of estimated net current assets	Note	30 June 2024	30 June 2023	30 June 2023
			\$	\$	\$
	Current assets				
	Cash and cash equivalents	4	5,146,322	10,473,843	5,255,949
	Financial assets		51,971	62,554	1,876
	Receivables		671,493	565,801	847,425
	Inventories		85,218	79,262	97,978
			5,955,004	11,181,460	6,203,228
	Less: current liabilities				
	Trade and other payables		(901,847)	(1,106,225)	(1,196,371)
	Contract liabilities		(14,432)	(15,688)	(66,375)
	Capital grant/contribution liability		(155,711)	(531,356)	(485,000)
	Lease liabilities	8	(9,533)	(12,725)	(39,427)
	Long term borrowings	7	(675,592)	(412,002)	(350,000)
	Employee provisions		(1,270,853)	(1,148,343)	(958,345)
			(3,027,968)	(3,226,339)	(3,095,518)
	Net current assets		2,927,036	7,955,121	3,107,710
	Less: Total adjustments to net current assets	3(d)	(2,927,037)	(3,651,308)	(3,107,710)
	Net current assets used in the Rate Setting Statement		0	4,303,813	(0)

EXPLANATION OF DIFFERENCE IN NET CURRENT ASSETS AND SURPLUS/(DEFICIT)

Items excluded from calculation of budgeted deficiency

When calculating the budget deficiency for the purpose of Section 6.2 (2)(c) of the *Local Government Act 1995* the following amounts have been excluded as provided by *Local Government (Financial Management) Regulation 32* which will not fund the budgeted expenditure.

(b) Non-cash amounts excluded from operating activities

(/	one and				
	The following non-cash revenue or expenditure has been excluded				
	from amounts attributable to operating activities within the Rate Setting		2023/24	2022/23	2022/23
	Statement in accordance with Financial Management Regulation 32.		Budget	Actual	Budget
		Note	30 June 2024	30 June 2023	30 June 2023
			\$	\$	\$
	Adjustments to operating activities				
	Less: Profit on asset disposals	5	(34,719)	(242,835)	(300,733)
	Less: Movement in liabilities associated with restricted cash		0	0	91,271
	Add: Loss on asset disposals	5	0	41,000	22,489
	Add: Depreciation	6	6,812,464	6,544,787	6,293,585
	Non-cash movements in non-current assets and liabilities:				
	- Pensioner deferred rates		16,523	13,590	0
	Non cash amounts excluded from operating activities		6,794,268	6,356,542	6,106,612
(c)	Non-cash amounts excluded from investing activities				
	The following non-cash revenue or expenditure has been excluded				
	from amounts attributable to investing activities within the Rate Setting				
	Statement in accordance with Financial Management Regulation 32.				
	Adjustments to investing activities				
	Movement in current other provision associated with restricted cash		(20,741)	28,241	0
	Non cash amounts excluded from investing activities		(20,741)	28,241	0
(d)	Current assets and liabilities excluded from budgeted deficiency				
	The following current assets and liabilities have been excluded				
	from the net current assets used in the Rate Setting Statement				
	in accordance with Financial Management Regulation 32 to				
	agree to the surplus/(deficit) after imposition of general rates.				
	Adjustments to net current assets				
	Less: Cash - reserve accounts	9	(4,561,087)	(5,035,118)	(4,501,117)
	Less: Current assets not expected to be received at end of year				
	- Current financial assets at amortised cost - self supporting loans		(62,555)	(73,138)	0
	Add: Current liabilities not expected to be cleared at end of year				
	- Current portion of borrowings		675,592	412,002	350,000
	- Current portion of lease liabilities		9,533	12,725	39,427
	- Current portion of other provisions held in reserve		1,011,480	1,032,221	1,003,980
	Total adjustments to net current assets		(2,927,037)	(3,651,308)	(3,107,710)

3(e) NET CURRENT ASSETS (CONTINUED)

MATERIAL ACCOUNTING POLICIES

CURRENT AND NON-CURRENT CLASSIFICATION

The asset or liability is classified as current if it is expected to be settled within the next 12 months, being the Shire's operational cycle. In the case of liabilities where the Shire does not have the unconditional right to defer settlement beyond 12 months, such as vested long service leave, the liability is classified as current even if not expected to be settled within the next 12 months. Inventories held for trading are classified as current or non-current based on the Shire's intentions to release for sale.

TRADE AND OTHER PAYABLES

Trade and other payables represent liabilities for goods and services provided to the Shire prior to the end of the financial year that are unpaid and arise when the Shire becomes obliged to make future payments in respect of the purchase of these goods and services. The amounts are unsecured, are recognised as a current liability and are normally paid within 30 days of recognition. The carrying amounts of trade and other payables are considered to be the same as their fair values, due to their short-term nature

PREPAID RATES

Prepaid rates are, until the taxable event has occurred (start of the next financial year), refundable at the request of the ratepayer. Rates received in advance are initially recognised as a financial liability. When the taxable event occurs, the financial liability is extinguished and the Shire recognises revenue for the prepaid rates that have not been refunded.

INVENTORIES

General

Inventories are measured at the lower of cost and net realisable value.

Net realisable value is the estimated selling price in the ordinary course of business less the estimated costs of completion and the estimated costs necessary to make the sale.

Superannuation

The Shire contributes to a number of superannuation funds on behalf of employees. All funds to which the Shire contributes are defined contribution plans.

LAND HELD FOR RESALE

Land held for development and sale is valued at the lower of cost and net realisable value. Cost includes the cost of acquisition, development, borrowing costs and holding costs until completion of development. Finance costs and holding charges incurred after development is completed are expensed.

Gains and losses are recognised in profit or loss at the time of signing an unconditional contract of sale if significant risks and rewards, and effective control over the land, are passed on to the buyer at this point.

Land held for resale is classified as current except where it is held as non-current based on the Shire's intentions to release for sale.

GOODS AND SERVICES TAX (GST)

Revenues, expenses and assets are recognised net of the amount of GST, except where the amount of GST incurred is not recoverable from the Australian Taxation Office (ATO).

Receivables and payables are stated inclusive of GST receivable or payable. The net amount of GST recoverable from, or payable to, the ATO is included with receivables or payables in the statement of financial position.

Cash flows are presented on a gross basis. The GST components of cash flows arising from investing or financing activities which are recoverable from, or payable to, the ATO are presented as operating cash flows

CONTRACT LIABILITIES

Contract liabilities represent the Shire's obligation to transfer goods or services to a customer for which the Shire has received consideration from the customer.

Contract liabilities represent obligations which are not yet satisfied. Contract liabilities are recognised as revenue when the performance obligations in the contract are satisfied.

TRADE AND OTHER RECEIVABLES

Trade and other receivables include amounts due from ratepayers for unpaid rates and service charges and other amounts due from third parties for grants, contributions, reimbursements, and goods sold and services performed in the ordinary course of business.

Trade and other receivables are recognised initially at the amount of consideration that is unconditional, unless they contain significant financing components, when they are recognised at fair value.

Trade receivables are held with the objective to collect the contractual cashflows and therefore the Shire measures them subsequently at amortised cost using the effective interest rate method.

Due to the short term nature of current receivables, their carrying amount is considered to be the same as their fair value. Non-current receivables are indexed to inflation, any difference between the face value and fair value is considered immaterial.

The Shire applies the AASB 9 simplified approach to measuring expected credit losses using a lifetime expected loss allowance for all trade receivables. To measure the expected credit losses, rates receivable are separated from other trade receivables due to the difference in payment terms and security for rates receivable.

PROVISIONS

Provisions are recognised when the Shire has a present legal or constructive obligation, as a result of past events, for which it is probable that an outflow of economic benefits will result and that outflow can be reliably measured.

Provisions are measured using the best estimate of the amounts required to settle the obligation at the end of the reporting period.

EMPLOYEE BENEFITS

Short-term employee benefits

Provision is made for the Shire's obligations for short-term employee benefits. Short term employee benefits are benefits (other than termination benefits) that are expected to be settled wholly before 12 months after the end of the annual reporting period in which the employees render the related service, including wages, salaries and sick leave. Short-term employee benefits are measured at the (undiscounted) amounts expected to be paid when the obligation is settled

The Shire's obligations for short-term employee benefits such as wages, salaries and sick leave are recognised as a part of current trade and other payables in the determination of the net current asset position. The Shire's obligations for employees' annual leave and long service leave entitlements are recognised as provisions in the determination of the net current asset position.

Other long-term employee benefits

Long-term employee benefits provisions are measured at the present value of the expected future payments to be made to employees. Expected future payments incorporate anticipated future wage and salary levels, durations of service and employee departures and are discounted at rates determined by reference to market yields at the end of the reporting period on government bonds that have maturity dates that approximate the terms of the obligations. Any remeasurements for changes in assumptions of obligations for other long-term employee benefits are recognised in profit or loss in the periods in which the changes occur.

The Shire's obligations for long-term employee benefits are presented as non-current provisions in its statement of financial position, except where the Shire does not have an unconditional right to defer settlement for at least 12 months after the end of the reporting period, in which case the obligations are presented as current provisions.

4. RECONCILIATION OF CASH

For the purposes of the Statement of Cash Flows, cash includes cash and cash equivalents, net of outstanding bank overdrafts. Estimated cash at the end of the reporting period is as follows:

	Note	2023/24 Budget	2022/23 Actual	2022/23 Budget
	Hote	\$	\$	\$
Cash at bank and on hand		324,442	5,651,963	1,487,013
Term deposits		4,821,880	4,821,880	3,768,936
Total cash and cash equivalents		5,146,322	10,473,843	5,255,949
Held as				
- Unrestricted cash and cash equivalents	3(a)	429,524	4,907,369	269,832
- Restricted cash and cash equivalents	3(a)	4,716,798	5,566,474	4,986,117
		5,146,322	10,473,843	5,255,949
Restrictions The following classes of assets have restrictions imposed by regulations or other externally imposed				
requirements which limit or direct the purpose for which the resources may be used:				
- Cash and cash equivalents		4,716,798	5,566,474	4,986,117
		4,716,798	5,566,474	4,986,117
The assets are restricted as a result of the specified purposes associated with the liabilities below:				
Financially backed reserves	9	4,561,087	5,035,118	4,501,117
Unspent capital grants, subsidies and contribution liabilities		155,711	531,356	485,000
		4,716,798	5,566,474	4,986,117
Reconciliation of net cash provided by operating activities to net result				
Net result		(4,984,153)	172,083	(1,930,298)
Depreciation	6	6,812,464	6,544,787	6,293,585
(Profit)/loss on sale of asset	5	(34,719)	(201,835)	(278,244)
(Increase)/decrease in receivables		(122,215)	94,349	14,570
(Increase)/decrease in inventories		(5,956)	(15,003)	32,500
Increase/(decrease) in payables		(171,333)	637,629	351,050
Increase/(decrease) in contract liabilities		(1,256)	1,166	0
Increase/(decrease) in unspent capital grants		(375,645)	(261,519)	(401,801)
Increase/(decrease) in employee provisions		122,510	116,122	45,635
Capital grants, subsidies and contributions		(2,777,294)	(1,895,776)	(3,185,700)
Net cash from operating activities		(1,537,597)	5,192,003	941,297

MATERIAL ACCOUNTING POLICES

CASH AND CASH EQUIVALENTS

Cash and cash equivalents include cash on hand, cash at bank, deposits available on demand with banks, other short term highly liquid investments that are readily convertible to known amounts of cash and which are subject to an insignificant risk of changes in value and bank overdrafts.

Bank overdrafts are shown as short term borrowings in current liabilities in Note 3 - Net Current Assets.

FINANCIAL ASSETS AT AMORTISED COST

The Shire classifies financial assets at amortised cost if both of the following criteria are met:

- the asset is held within a business model whose objective is to collect the contractual cashflows, and
- the contractual terms give rise to cash flows that are solely payments of principal and interest.

5. FIXED ASSETS

The following assets are budgeted to be acquired and/or disposed of during the year.

	2023/24 Budget Additions		2023/24 Budget Disposals - Sale Proceeds	2023/24 Budget Disposals - Profit or Loss	2022/23 Actual Additions	2022/23 Disposals - Net Book Value	2022/23 Actual Disposals - Sale Proceeds	2022/23 Actual Disposals - Profit or Loss	2022/23 Budget Additions		2022/23 Budget Disposals - Sale Proceeds	2022/23 Budget Disposals - Profit or Loss
	\$	\$	\$	\$	\$	\$	\$	\$	\$	\$	\$	\$
(a) Property, Plant and Equipment												
Land - freehold land	147,546	0	0	0	2,454	144,000	330,000	186,000	150,000	240,000	480,000	240,000
Buildings - non-specialised	320,399	0	0	0	157,030	0	0	0	35,000	0	0	0
Buildings - specialised	2,100,494	0	0	0	184,556	0	0	0	485,899	0	0	0
Furniture and equipment	7,500	0	0	0	58,178	0	0	0	23,000	0	0	0
Plant and equipment	337,296	106,781	141,500	34,719	851,271	120,528	136,364	15,836	1,178,415	222,756	261,000	38,244
Total	2,913,235	106,781	141,500	34,719	1,253,489	264,528	466,364	201,836	1,872,314	462,756	741,000	278,244
(b) Infrastructure												
Infrastructure - roads	2,223,355	0	0	0	2,840,119	0	0	0	4,207,056	0	0	0
Infrastructure - footpaths	64,203	0	0	0	274,040	0	0	0	311,260	0	0	0
Infrastructure - drainage	434,813	0	0	0	12,103	0	0	0	250,326	0	0	0
Infrastructure - parks & ovals	174,538	0	0	0	118,944	0	0	0	288,337	0	0	0
Infrastructure - other infrastructure	4,086,405	0	0	0	453,717	0	0	0	687,604	0	0	0
Total	6,983,313	0	0	0	3,698,923	0	0	0	5,744,584	0	0	0
Total	9,896,548	106,781	141,500	34,719	4,952,412	264,528	466,364	201,836	7,616,898	462,756	741,000	278,244

MATERIAL ACCOUNTING POLICIES

RECOGNITION OF ASSETS

Assets for which the fair value as at the date of acquisition is under \$5,000 are not recognised as an asset in accordance with Financial Management Regulation 17A (5). These assets are expensed immediately.

Where multiple individual low value assets are purchased together as part of a larger asset or collectively forming a larger asset exceeding the threshold, the individual assets are recognised as one asset and capitalised.

GAINS AND LOSSES ON DISPOSAL

Gains and losses on disposals are determined by comparing proceeds with the carrying amount. These gains and losses are included in profit or loss in the period which they arise.

6. DEPRECIATION

By Class

Buildings - non-specialised
Buildings - specialised
Furniture and equipment
Plant and equipment
Infrastructure - roads
Infrastructure - footpaths
Infrastructure - drainage
Infrastructure - parks & ovals
Infrastructure - other infrastructure
Right of use - plant and equipment
Right of use - furniture and fittings
Intangible assets - intangible assets - computer software

By Program

Law, order, public safety Health Education and welfare Housing Community amenities Recreation and culture Transport Economic services Other property and services

2023/24	2022/23	2022/23 Budget				
Budget	Actual	Budget				
\$	\$	\$				
128,208	123,171	73,567				
869,582	835,415	645,731				
52,609	50,542	42,285				
494,450	475,022	644,128				
4,177,135	4,013,006	3,860,586				
135,183	129,871	129,714				
274,362	263,582	215,054				
384,425	369,320	342,707				
262,910	252,580	318,428				
9,552	9,177	12,040				
7,099	6,820	9,346				
16,948	16,282	0				
6,812,464	6,544,787	6,293,585				
212,077	212,077	258,037				
37,787	37,787	59,069				
34,183	34,183	10,399				
37,103	37,103	9,368				
45,906	47,674	58,238				
1,051,739	1,044,157	834,444				
4,660,811	4,405,303	4,205,353				
224,916	222,060	290,846				
507,943	504,443	567,832				
6,812,464	6,544,787	6,293,585				

MATERIAL ACCOUNTING POLICIES

DEPRECIATION

The depreciable amount of all fixed assets including buildings but excluding freehold land, are depreciated on a straight-line basis over the individual asset's useful life from the time the asset is held ready for use. Leasehold improvements are depreciated over the shorter of either the unexpired period of the lease or the estimated useful life of the improvements.

The assets residual values and useful lives are reviewed, and adjusted if appropriate, at the end of each reporting period.

An asset's carrying amount is written down immediately to its recoverable amount if the asset's carrying amount is greater than its estimated recoverable amount.

Major depreciation periods used for each class of depreciable asset are:

Buildings - non-specialised 30 to 50 years 50 to 80 years Buildings - specialised Furniture and equipment 4 to 10 years Plant and equipment 5 to 15 years Infrastructure - roads 20 to 80 years Infrastructure - footpaths 20 years Infrastructure - drainage 80 years Infrastructure - parks & ovals 30 to 75 years Infrastructure - other infrastructure 10 to 60 Years

Right of use - plant and equipment

Based on the remaining lease
Right of use - furniture and fittings

Based on the remaining lease

Intangible assets - intangible assets - computer software 40 years

AMORTISATION

The depreciable amount of all intangible assets with a finite useful life, are depreciated on a straight-line basis over the individual asset's useful life from the time the asset is held for use.

The assets residual value of intangible assets is considered to be zero and useful live and amortisation method are reviewed at the end of each financial year.

Amortisation is included within Depreciation on non-current assets in the Statement of Comprehensive Income.

7. BORROWINGS

(a) Borrowing repayments

Movement in borrowings and interest between the beginning and the end of the current financial year.

Purpose	Loan Number	Institution	Interest Rate	Budget Principal 1 July 2023	2023/24 Budget New Loans	2023/24 Budget Principal Repayments	Budget Principal outstanding 30 June 2024	2023/24 Budget Interest Repayments	Actual Principal 1 July 2022	2022/23 Actual New Loans	2022/23 Actual Principal Repayments	Actual Principal outstanding 30 June 2023	2022/23 Actual Interest Repayments	Budget Principal 1 July 2022	2022/23 Budget New Loans	2022/23 Budget Principal Repayments	Budget Principal outstanding 30 June 2023	2022/23 Budget Interest Repayments
				\$	\$	\$	\$	\$	\$	\$	\$	\$	\$	\$	\$	\$	\$	\$
New Administration Centre	90	WATC	5.80%	428,817	0	(208,260)	220,557	(27,489)	625,465	0	(196,648)	428,817	(33,582)	625,465	0	(196,648)	428,817	(33,582)
Plantagenet Medical Centre	97	WATC	1.50%	299,318	0	(41,216)	258,102	(3,526)	340,036	0	(40,718)	299,318	(4,024)	340,036	0	(40,717)	299,318	(4,024)
Sounness Park Development	94	WATC	3.80%	0	0	0	0	0	43,646	0	(43,646)	0	(1,261)	43,646	0	(43,646)	0	(1,261)
Swimming Pool Refurbishment	99	WATC	3.68%	457,805	0	(43,764)	414,041	(16,461)	500,000	0	(42,195)	457,805	(18,030)	500,000	0	(42,195)	457,805	(18,030)
GSCore Trails Project		WATC	4.50%	0	350,000	(29,554)	320,446	(13,462)	0	0	0	0	0	0	350,000	0	350,000	0
Saleyards Roof	95	WATC	2.70%	82,157	0	(26,655)	55,502	(2,040)	108,106	0	(25,949)	82,157	(2,745)	108,106	0	(25,949)	82,157	(2,745)
DFES - Bush Fire Brigade Sheds	101	WATC	4.50%	0	1,500,000	0	1,500,000	0	0	0	0	0	0	0	0	0	0	0
Pool - Stage 1B Redevelopment		WATC	4.50%	0	1,700,000	0	1,700,000	0				0					0	
				1,268,096	3,550,000	(349,448)	4,468,648	(62,978)	1,617,253	0	(349,157)	1,268,096	(59,641)	1,617,253	350,000	(349,157)	1,618,096	(59,641)
Self Supporting Loans																		
Plantagenet Village Homes	96	WATC	1.7%	306,898	0	(41,698)	265,199	(4,922)	347,912	0	(41,015)	306,898	(5,606)	347,912	0	(41,015)	306,898	(5,606)
Mount Barker Golf Club - Bowls Turf	98	WATC	3.8%	11,724	0	(11,724)	0	(23)	35,103	0	(23,379)	11,724	(115)	35,103	0	(23,379)	11,724	(115)
Mount Barker Golf Club - Green A	100	WATC	3.8%	61,120	0	(9,132)	51,988	(2,594)	70,000	0	(8,880)	61,120	(2,983)	70,000	0	(8,744)	61,256	(2,983)
				379,742	0	(62,555)	317,187	(7,539)	453,015	0	(73,274)	379,742	(8,704)	453,015	0	(73,137)	379,878	(8,704)
			-	1,647,838	3,550,000	(412,002)	4,785,835	(70,517)	2,070,268	0	(422,431)	1,647,838	(68,345)	2,070,268	350,000	(422,294)	1,997,974	(68,345)

All borrowing repayments, other than self supporting loans, will be financed by general purpose revenue.

7. BORROWINGS

(b) New borrowings - 2023/24

Particulars/Purpose	Institution	Loan type	Term (years)	Interest rate	Amount borrowed budget	Total interest & charges	Amount used budget	Balance unspent
				%	\$	\$	\$	\$
DFES - Bush Fire Brigade Sheds (SSL)	WATC	Debenture	10	4.50%	1,500,000	379,262	1,500,000	0
Pool - Stage 1B Redevelopment	WATC	Debenture	20	4.50%	1,700,000	896,062	1,700,000	0
Mount Barker Hill Trails Infrastructure	WATC	Debenture	10	4.50%	350,000	88,495	350,000	0
					3,550,000	1,363,819	3,550,000	0

2023/24 2022/23

2022/23

(c) Unspent borrowings

The Shire had no unspent borrowing funds as at 30th June 2023 nor is it expected to have unspent borrowing funds as at 30th June 2024.

(d) Credit Facilities

	Budget	Actual	Budget
	\$	\$	\$
Undrawn borrowing facilities			
credit standby arrangements			
Bank overdraft limit	500,000	500,000	500,000
Bank overdraft at balance date	0	0	0
Credit card limit	20,000	20,000	20,000
Credit card balance at balance date	0	0	(7,607)
Total amount of credit unused	520,000	520,000	512,393
Loan facilities			
Loan facilities in use at balance date	4,785,835	1,647,838	1,997,974

MATERIAL ACCOUNTING POLICIES BORROWING COSTS

Borrowing costs are recognised as an expense when incurred except where they are directly attributable to the acquisition, construction or production of a qualifying asset. Where this is the case, they are capitalised as part of the cost of the particular asset until such time as the asset is substantially ready for its intended use or sale.

8. LEASE LIABILITIES

B. LEASE LIABILITIES	Lease		Lease Interest	Lease	Budget Lease Principal	2023/24 Budget New	2023/24 Budget Lease Principal	Budget Lease Principal outstanding	2023/24 Budget Lease Interest	Actual Principal	2022/23 Actual New	2022/23 Actual Lease Principal	Actual Lease Principal outstanding	2022/23 Actual Lease Interest	Budget Principal	2022/23 Budget New	2022/23 Budget Lease Principal	Budget Lease Principal outstanding	2022/23 Budget Lease Interest
Purpose	Number	Institution	Rate	Term	1 July 2023	Leases	Repayments						30 June 2023					30 June 2023	
					\$	\$	\$	\$	\$	\$	\$	\$	\$	\$	\$	\$	\$	\$	\$
Photocopier lease	2	Best Office Systems	2.00%	48	0	0	0	0	0				0		6,434		(6,434)	0	(230)
	•	00 51 1	4 000/		47.000		(40.705)	04.574	(40.4)	00 004	•	(40.705)	47.000	(40.4)	00.004		(44.400)	45.004	(070)
CESM vehicle	3	SG Fleet	1.00%	60	47,296		(12,725)	34,571	(434)	60,021	0	(12,725)	47,296	(434)	60,021		(14,160)	45,861	(676)

MATERIAL ACCOUNTING POLICIES

LEASES

At the inception of a contract, the Shire assesses whether the contract is, or contains, a lease. A contract is, or contains, a lease if the contract conveys the right to control the use of an identified asset for a period of time in exchange for consideration.

At the commencement date, a right-of-use asset is recognised at cost and a lease liability at the present value of the lease payments that are not paid at that date. The lease payments are discounted using the interest rate implicit in the lease, if that rate can be readily determined. If that rate cannot be readily determined, the Shire uses its incremental borrowing rate.

LEASE LIABILITIES

The present value of future lease payments not paid at the reporting date discounted using the incremental borrowing rate where the implicit interest rate in the lease is not readily determined.

2023/24 Budget 2023/24

9. RESERVE ACCOUNTS

(a) Reserve Accounts - Movement

	2023/24 Budget Opening	2023/24 Budget	2023/24 Budget Transfer	2023/24 Budget Closing	2022/23 Actual Opening	2022/23 Actual	2022/23 Actual Transfer	2022/23 Actual Closing	2022/23 Budget Opening	2022/23 Budget	2022/23 Budget Transfer	2022/23 Budget Closing
	Balance	Transfer to	(from)	Balance	Balance	Transfer to	(from)	Balance	Balance	Transfer to	(from)	Balance
	\$	\$	\$	\$	\$	\$	\$	\$	\$	\$	\$	\$
Restricted by legislation												
(a) Public Open Space (WAPC 99183) reserve	13,186	370	0	13,556	12,685	501	0	13,186	13,186	50	0	13,236
	13,186	370	0	13,556	12,685	501	0	13,186	13,186	50	0	13,236
Restricted by council												
(b) Employee entitlements reserve	134,925	53,786	0	188,711	81,816	53,109	0	134,925	81,816	50,309	0	132,125
(c) Plant replacement reserve	723,852	20,312	(188,796)	555,368	856,220	582,539	(714,907)	723.852	856,220	553,245	(811,515)	597,950
(d) Drainage and water management reserve	89,227	102,504	0	191.731	85,960	3,267	(11,001)	89,227	85,960	324	0	86,284
(e) Waste management reserve	1,009,161	252,894	(93,336)	1,168,719	840,725	242,850	(74,414)	1,009,161	840,725	213,991	(65,000)	989,716
(f) Computer software/hardware upgrade reserve	39,198	21,100	0	60,298	37,763	1,435	0	39,198	37,763	3	0	37,766
(g) Mount Barker Regional Saleyards capital improvements		75,212	(99,503)	101,758	294,549	89,867	(258, 367)	126,049	294,549	79,740	(322,810)	51,479
(h) Mount Barker Regional Saleyards operating loss reserv	304,094	8,533	Ó	312,627	292,961	11,133	Ó	304,094	292,961	1,105	Ó	294,066
(i) Outstanding land resumptions reserve	9,807	275	0	10,082	9,448	359	0	9,807	9,448	36	0	9,484
(j) Natural disaster reserve	297,352	120,844	(225,000)	193,196	195,907	101,445	0	297,352	195,907	94,741	(187,000)	103,648
(k) Building renewal reserve	283,086	501,348	Ó	784,434	167,693	115,393	0	283,086	167,693	192,654	Ó	360,347
(I) Spring Road roadworks reserve	58,273	1,635	0	59,908	56,140	2,133	0	58,273	56,140	212	0	56,352
(m) Mount Barker swimming pool revitalisation reserve	1,222,079	34,293	(1,200,000)	56,372	849,785	372,294	0	1,222,079	849,785	203,213	0	1,052,998
(n) Hockey ground carpet replacement	134,512	23,775	0	158,287	112,246	22,266	0	134,512	112,247	18,424	0	130,671
(o) Community resource centre building reserve	62,465	11,753	0	74,218	50,544	11,921	0	62,465	50,544	10,191	0	60,735
(p) Museum complex reserve	9,523	267	0	9,790	9,174	349	0	9,523	9,175	35	0	9,210
(q) Standpipe reserve	38,817	11,089	0	49,906	27,762	11,055	0	38,817	27,762	10,105	0	37,867
(r) Paths and trails reserve	33,044	927	0	33,971	31,834	1,210	0	33,044	31,834	84	0	31,918
(s) Major Projects reserve	416,468	11,687	0	428,155	35,133	381,335	0	416,468	35,132	380,133	0	415,265
(t) Community Grants reserve	30,000	80,000	0	110,000	0	30,000	0	30,000	0	30,000	0	30,000
	5,021,932	1,332,234	(1,806,635)	4,547,531	4,035,660	2,033,960	(1,047,688)	5,021,932	4,035,661	1,838,545	(1,386,325)	4,487,881
	5,035,118	1,332,604	(1,806,635)	4,561,087	4,048,345	2,034,461	(1,047,688)	5,035,118	4,048,847	1,838,595	(1,386,325)	4,501,117

9. RESERVE ACCOUNTS

SHIRE OF PLANTAGENET NOTES TO AND FORMING PART OF THE BUDGET FOR THE YEAR ENDED 30 JUNE 2024

9 RESERVE ACCOUNTS

(b) Reserve Accounts - Purposes

In accordance with Council resolutions in relation to each reserve account, the purpose for which the reserves are set aside are as follows:

	Anticipated	
Reserve name	date of use	Purpose of the reserve
(a) Public Open Space (WAPC 99183) reserve	Ongoing	To hold the cash in lieu of open space contribution held against the subdivision in WAPC reference 99183 until approval is granted to use those funds, pursuant to Section 6.11 of the Local Government Act 1995
(b) Employee entitlements reserve	Ongoing	To fund sick, annual and long service leave entitlements for former staff and unplanned payments of annual leave and LSL
(c) Plant replacement reserve	Ongoing	To fund the purchase of vehicles, plant and machinery
(d) Drainage and water management reserve	Ongoing	To fund the purchase of land for drainage purposes and carry out major drainage works and projects identified in the Shire of Plantagenet Water Strategy 2020
(e) Waste management reserve	Ongoing	To fund waste management infrastructure and major items of associated plant and equipment
(f) Computer software/hardware upgrade reserve	Ongoing	To fund the upgrade of business system software and hardware with latest versions and additional functionality
(g) Mount Barker Regional Saleyards capital improvemer	its Ongoing	To fund capital works and purchases at the Mount Barker Regional Saleyards
(h) Mount Barker Regional Saleyards operating loss rese	rv Ongoing	To retain a proportion of Saleyards operating surpluses to fund operating deficits
(i) Outstanding land resumptions reserve	Ongoing	To fund old / outstanding obligations for land resumptions associated with road realignments and the like
(j) Natural disaster reserve	Ongoing	To fund the Council's proportion of natural disaster events in the Shire of Plantagenet
(k) Building renewal reserve	Ongoing	To fund the renewal and refurbishment of Shire buildings
(I) Spring Road roadworks reserve	Ongoing	To fund the construction of roadworks in Spring Road, Porongurup as required by the relevant subdivision condition
(m) Mount Barker swimming pool revitalisation reserve	Ongoing	To fund planning and capital works associated with the revitalisation of the Mount Barker Memorial Swimming Pool
(n) Hockey ground carpet replacement	Ongoing	To contribute towards the planned replacement of carpet at the Sounness Park Hockey Ground
(o) Community resource centre building reserve	Ongoing	To contribute to the maintenance, renewal, refurbishment and improvements to the Mount Barker Community Resource Centre
(p) Museum complex reserve	Ongoing	To fund the refurbishment of buildings at the Mount Barker Historical Museum complex
(q) Standpipe reserve	Ongoing	To fund the repair, renewal and upgrade of water standpipes
(r) Paths and trails reserve	Ongoing	To fund the development of new pathways, cycleway infrastructure and trails
(s) Major Projects reserve	Ongoing	To fund new, improvements or refurbishments to existing Shire buildings and / or infrastructure and concept planning / working drawings for projects, to be determined by the Council
(t) Community Grants reserve	Ongoing	To fund Council contributions towards leased Shire building and infrastructure improvements, funded via Shire community grants

(c) Reserve Accounts - Change in Use

The Shire has resolved to make the following changes in the use of part of the money in a reserve account. This money is to be used or set aside for a purpose other than the purpose for which the account was established.

Reserve name	Proposed new purpose of the reserve	Objects of changing of the reserve	Reasons for changing the use of the reserve	2023/24 Budget amount to be used	Budget amount change of purpose
Waste management reserve	To fund waste management infrastructure, major items of associated plant and equipment and consultancy fees for waste site investigations	To add consultancy fees for waste site investigations to the purpose	Consultancy fees will be required for ongoing investigations on the future expansion into new waste cells and shut down of used cells as well as associated DWER works approvals.		\$ 93,336
				93,336	93,336

2023/24

10 REVENUE RECOGNITION

MATERIAL ACCOUNTING POLICIES

Recognition of revenue from contracts with customers is dependant on the source of revenue and the associated terms and conditions associated with each source of revenue and recognised as follows:

Revenue	Nature of goods and	When obligations typically		Poturne/Pofunde	Determination of	Allocating	Measuring obligations for	Timing of Revenue
Category	services	satisfied	Payment terms	Warranties		transaction price	returns	recognition
Rates	General Rates	Over time	Payment dates adopted by Council during the year	None	Adopted by council annually	When taxable event occurs	Not applicable	When rates notice is issued
Grant contracts with customers	Community events, minor facilities, research, design, planning evaluation and services	Over time	Fixed terms transfer of funds based on agreed milestones and reporting	Contract obligation if project not complete	Set by mutual agreement with the customer	Based on the progress of works to match performance obligations	Returns limited to repayment of transaction price of terms breached	Output method based on project milestones and/or completion date matched to performance obligations as inputs are shared
Grants, subsidies or contributions for the construction of non-financial assets	Construction or acquisition of recognisable non-financial assets to be controlled by the local government	Over time	Fixed terms transfer of funds based on agreed milestones and reporting	Contract obligation if project not complete		Based on the progress of works to match performance obligations	Returns limited to repayment of transaction price of terms breached	Output method based on project milestones and/or completion date matched to performance obligations as inputs are shared
Grants with no contractual commitments	General appropriations and contributions with no specific contractual commitments	No obligations	Not applicable	Not applicable	Cash received	On receipt of funds	Not applicable	When assets are controlled
Licences/ Registrations/ Approvals	Building, planning, development and animal management, having the same nature as a licence regardless of naming.	Single point in time	Full payment prior to issue	None	Set by State legislation or limited by legislation to the cost of provision		No refunds	On payment and issue of the licence, registration or approval
Waste management collections	Kerbside collection service	Over time	Payment on an annual basis in advance	None	Adopted by council annually	Apportioned equally across the collection period	Not applicable	Output method based on regular weekly and fortnightly period as proportionate to collection service
Waste management entry fees	Waste treatment, recycling and disposal service at disposal sites	Single point in time	Payment in advance at gate or on normal trading terms if credit provided	None	Adopted by council annually	Based on timing of entry to facility	Not applicable	On entry to facility
Fees and charges for other goods and services	Cemetery services, library fees, reinstatements and private works	Single point in time	Payment in full in advance	None	Adopted by council annually	Applied fully based on timing of provision	Not applicable	Output method based on provision of service or completion of works
Sale of stock	Rec Centre, pool	Single point in time	In full in advance, on 15 day credit	Refund for faulty goods	Adopted by council annually, set by mutual agreement	Applied fully based on timing of provision	Returns limited to repayment of transaction price	Output method based on goods

11. PROGRAM INFORMATION

(a) Key Terms and Definitions - Reporting Programs

In order to discharge its responsibilities to the community, Council has developed a set of operational and financial objectives. These objectives have been established both on an overall basis, reflected by the Shire's Community Vision, and for each of its broad activities/programs.

OBJECTIVE ACTIVITIES

Governance

To provide a decision making process for the efficient allocation of scarce resources.

Administration and operation of facilities and services to members of the Council; Other costs that relate to the tasks of assisting elected members and ratepayers on matters which do not concern specific Council services.

General purpose funding

To collect revenue to allow for the provision of services.

Rates, general purpose government grants and investments.

Law, order, public safety

To provide services to help ensure a safer community.

Fire prevention, emergency services, animal control and administration of local laws.

Health

To provide an operational framework for environmental and community health.

Inspection of food outlets and their control, noise control, pest control, immunisation services, inspection of abattoir.

Education and welfare

To provide services to disadvantaged persons, the elderly, children and youth.

Maintenance of Child Care Centre, assistance to playgroup, Plantagenet Village Homes and other voluntary services.

Housing

To provide staff housing

Maintenance of three staff houses

Community amenities

Provide services required by the community.

Rubbish collection services, cemeteries, public toilets, operation of refuse sites and administration of the Town Planning Scheme.

Recreation and culture

To establish and manage infrastructure and resources to assist the social well being of the community.

Operation of community halls and pavilions, ovals, public swimming pool, libraries, art, recreation centre and various reserves. Provision of Mitchell House (Arts Centre).

Transport

To provide effective and efficient transport infrastructure and services to the community.

Construction and maintenance of streets, roads and bridges and lighting of streets.

Economic services

To promote the Shire and improve its economic wellbeing.

The development of tourism and area promotion. Regulation of building control. Provision of standpipes.

Other property and services

To monitor and control the Council's overheads operating accounts.

Private works, public works and plant overhead allocations.

11 PROGRAM INFORMATION (Continued)

(b) Income and expenses	2023/24 Budget	2022/23 Actual	2022/23 Budget
Income excluding grants, subsidies and contributions	\$	\$	\$
Governance	200	342	100
General purpose funding	8,121,743	7,786,582	7,573,035
Law, order, public safety	91,930	120,378	96,219
Health	58,000	146,911	130,020
Education and welfare	34,298	32,487	30,806
Housing	13,000	14,907	19,200
Community amenities	1,129,886	1,026,053	1,075,075
Recreation and culture	293,010	286,943	337,515
Transport	123,603	123,509	163,917
Economic services	857,559	777,469	879,952
Other property and services	161,701	401,960	384,816
	10,884,930	10,717,541	10,690,655
Operating grants, subsidies and contributions			
General purpose funding	0	3,047,159	240,337
Law, order, public safety	680,245	316,069	412,554
Education and welfare	0	1,807	0
Recreation and culture	73,393	47,454	179,766
Transport	791,207	287,969	1,878,179
Economic services	115,680	140,397	118,148
Other property and services	0	0	0
	1,660,525	3,840,855	2,828,984
Capital grants, subsidies and contributions			
Law, order, public safety	286,350	0	293,350
Community amenities	15,043	0	15,043
Recreation and culture	1,068,336	161,981	210,471
Transport	1,741,709	1,945,445	2,975,637
Economic services	30,000	38,370	70,000
Other property and services	11,500	11,500	23,000
other property and convides	3,152,938	2,157,295	3,587,501
Total Income	15,698,393	16,715,691	17,107,140
Evenese			
Expenses	(4.460.070)	(4 440 070)	(4.004.004)
Governance	(1,168,279)	(1,118,272)	(1,084,001)
General purpose funding	(385,579)	(269,956)	(287,041)
Law, order, public safety	(1,314,251)	(969,258)	(1,046,694)
Health	(333,515)	(278,584)	(273,189)
Education and welfare	(205,857)	(198,305)	(174,325)
Housing	(65,357)	(65,800)	(34,641)
Community amenities	(1,735,977)	(1,584,548)	(1,549,674)
Recreation and culture	(3,919,012)	(3,495,243)	(3,417,267)
Transport	(9,456,298)	(6,742,154)	(8,799,959)
Economic services	(1,877,841)	(1,505,978)	(1,807,827)
Other property and services	(220,580)	(315,511)	(562,820)
Total expenses	(20,682,546)	(16,543,609)	(19,037,438)
Net result for the period	(4,984,153)	172,082	(1,930,298)

12.OTHER INFORMATION

12. OTHER INFORMATION			
	2023/24	2022/23	2022/23
The net result includes as revenues	Budget	Actual	Budget
	\$	\$	\$
(a) Interest earnings			
Investments			
- Reserve accounts	140,450	153,868	15,000
- Other funds	50,000	66,535	7,500
Other interest revenue	52,000	55,157	48,040
	242,450	275,560	70,540
(b) Other revenue			
Reimbursements and recoveries	467,807	557,447	517,655
	467,807	557,447	517,655
The net result includes as expenses			
(c) Auditors remuneration	45.000	40.404	45.000
Audit services	45,320	43,161	45,000
Other services	0	0	10,000
(1) 1-(((((45,320	43,161	55,000
(d) Interest expenses (finance costs)	70.547	00.045	00.045
Borrowings (refer Note 7(a))	70,517	68,345	68,345
expense on lease liabilities (refer Note 8)	434	434	906
(a) Muita affa	70,951	68,779	69,251
(e) Write offs	400	00	400
General rate	100	66	100
	100	66	100

13. ELECTED MEMBERS REMUNERATION

B. ELECTED MEMBERS REMUNERATION	2023/24 Budget	2022/23 Actual	2022/23 Budget
Cr Chris Pavlovich	\$	\$	\$
President's allowance	32,683	34,093	34,093
Meeting attendance fees	22,415	22,080	22,080
Annual allowance for ICT expenses	2,000	2,000	2,000
	57,097	58,173	58,173
Cr Jon Oldfield			
Deputy President's allowance	8,171	8,523	8,523
Meeting attendance fees	14,475	14,260	14,260
Annual allowance for ICT expenses	2,000	2,000	2,000
	24,646	24,783	24,783
Cr Brett Bell		44.000	44.000
Meeting attendance fees	14,475	14,260	14,260
Annual allowance for ICT expenses	2,000	2,000	2,000
	16,475	16,260	16,260
Cr Ken Clements			
Meeting attendance fees	14,475	14,260	14,260
Annual allowance for ICT expenses	2,000	2,000	2,000
	16,475	16,260	16,260
Cr Sue Etherington JP			
Meeting attendance fees	14,475	14,260	14,260
Annual allowance for ICT expenses	2,000	2,000	2,000
	16,475	16,260	16,260
Cr A Fraser		4.4.000	44.000
Meeting attendance fees	14,475	14,260	14,260
Annual allowance for ICT expenses	2,000	2,000	2,000
	16,475	16,260	16,260
Cr Len Handasyde			
Meeting attendance fees	14,475	14,260	14,260
Annual allowance for ICT expenses	2,000	2,000	2,000
	16,475	16,260	16,260
Cr Marie O'Dea			
Meeting attendance fees	14,475	14,260	14,260
Annual allowance for ICT expenses	2,000	2,000	2,000
	16,475	16,260	16,260
Cr Karen Woltering			
Meeting attendance fees	14,475	14,260	14,260
Annual allowance for ICT expenses	2,000	2,000	2,000
	16,475	16,260	16,260
Total Elected Member Remuneration	197,068	196,773	196,773
		.	
President's allowance	32,683	34,093	34,093
Deputy President's allowance	8,171	8,523	8,523
Meeting attendance fees	138,215	136,156	136,156
Annual allowance for ICT expenses	18,000	18,000	18,000
	197,068	196,773	196,773

14. TRUST FUNDS

Funds held at balance date which are required by legislation to be credited to the trust fund and which are not included in the financial statements are as follows:

Detail	Balance 1 July 2023	Estimated amounts received	Estimated amounts paid	Estimated balance 30 June 2024
	\$	\$	\$	\$
Feral Pig Eradication Program	74,939	70,000	(70,000)	74,939
Contribution - Public Open Space	88,930	0	(45,000)	43,930
Other Deposits	330,291	0	0	330,291
Councillor nomination bonds	0	540	(540)	0
	494,160	70,540	(115,540)	449,160

15. FEES AND CHARGES

	2023/24 Budget	2022/23 Actual	2022/23 Budget
	\$	\$	\$
By Program:			
Governance	200	342	100
General purpose funding	35,500	33,564	38,000
Law, order, public safety	26,000	23,021	30,000
Health	58,000	143,475	125,020
Education and welfare	29,376	26,246	25,200
Community amenities	1,129,686	1,025,920	1,074,875
Recreation and culture	194,500	191,916	196,304
Transport	1,000	854	1,000
Economic services	833,600	747,513	854,567
Other property and services	14,000	2,263	16,665
	2,321,862	2,195,114	2,361,732

The Fees & Charges section of this budget details the fees and charges proposed to be imposed.



FOR THE YEAR ENDED 30TH JUNE 2024

Assets	Account Number	Job Number	2022/23 Annual Budget	2022/23 Total	2023/24 Budget
			\$	\$	
Land					
Housing					
STF HOUSE - Land (Subdivision - Martin Street)	4090109		(150,000)	(2,454)	(147,5
Total - Housing	4030103		(150,000)	(2,454)	(147,5
Total - Land			(150,000)	(2,454)	(147,5
Buildings					
Other Law, Order & Public Safety					
ESL SES - Buildings Specialised (Capital)	4050612		(286,350)	0	(286,3
New Rocky Gully BFB Shed	4050112	BC208A	0	0	(772,5
New Woogenellup BFB Shed	4050112	BC210A	0	0	(772,
Total - Other Law, Order & Public Safety			(286,350)	0	(1,831,
Community Amenities					
Kendenup Hall - Toilets - Building (Capital)	4100712	BC510	(5,693)	(5,693)	
Plantagenet District Hall - Building (Capital) - Switchboard	4110112	BC600B	(6,202)	(5,638)	
Total - Community Amenities			(11,895)	(11,331)	
Recreation And Culture					
Woogenellup Hall - Building (Capital)	4110112	BC606	(48,400)	(55,233)	
Mount Barker Swimming Pool Buildings - Building (Capital)	4110212	BC607	(181,359)	(83,638)	
Community Resource Centre - Library - Building (Capital)	4110512	BC618	(32,761)	(33,998)	
Mount Barker Historic Museum Buildings - Building (Capital)	4110614	BC619	(10,000)	0	
Frost Park Buildings - Tote Room Ceiling	4110312	BC608A	(15,000)	0	(15,
Plantagenet District Hall - Building (Capital) - Safemaster roof safety system	4110112	BC600C	(25,000)	0	(25,
Sounness Park Changerooms - Limestone Wall	4110312	BC609A	(28,500)	(356)	(28,
Mount Barker Hill Infrastructure - Ablutions	4110714	BC623A	0	0	(220,
Porongurup Hall and Toilet Upgrade	4110112	BC605	0	0	(120,
Kendenup Hall - Rectify Drainage (Contingency - To be confirmed)	4100712	BC510A	0	0	(20,
District Hall - Lesser Hall - Retaining Wall Repairs (Nominal)	4100712	BC601	0	0	(50,
Total - Recreation And Culture			(341,021)	(173,225)	(478,
Economic Services					
Mount Barker Regional Saleyards Buildings - Building (Capital)	4130414	BC802	(162,378)	(157,030)	(5,
Total - Economic Services			(162,378)	(157,030)	(5,
Other Property & Services					
Administration Building (Replace vinyl in Committee Room & Kitchen)	4140212	BC100D	(11,000)	0	(11,
Replacement Building Store (Shire Depot)	4140214	BC700A	(35,000)	0	(90,
Shire Depot - Carpenter's Workshop - Replace Roof	4140214	BC700B	0	0	(5,
Total - Other Property & Services			(46,000)	0	(106,

FOR THE YEAR ENDED 30TH JUNE 2024

Assets	Account Number	Job Number	2022/23 Annual Budget	2022/23 Total	2023/24 Budget
			\$	\$	
Plant & Equipment					
Other Law, Order & Public Safety					
ANIMAL - Plant & Equipment (Capital)	4050230		(45,000)	(47,524)	
OLOPS - Plant & Equipment (Capital)	4050330		0	(25,256)	
ESL BFB - Plant & Equipment (Capital)	4050530		(7,000)	0	(7,000
Total - Other Law, Order & Public Safety			(52,000)	(72,780)	(7,000
Community Amenities					
SAN - Plant & Equipment (Capital)	4100130		(40,055)	(34,500)	
Total - Community Amenities			(40,055)	(34,500)	
Recreation & Culture					
SWIM AREAS - Plant & Equipment (Capital)	4110230		(5,000)	(5,324)	
REC - Plant & Equipment (Capital)	4110330		(45,000)	0	(120,296
Total - Recreation & Culture			(50,000)	(5,324)	(120,296
Transport					
PLANT - Plant & Equipment (Capital)	4120330		(823,130)	(575,087)	(145,000
Total - Transport			(823,130)	(575,087)	(145,000
Economic Services					
SALEYARDS - Plant & Equipment	4130430		(11,700)	0	(65,000
OTH ECON - Plant & Equipment (Capital)	4130830		(6,000)	0	
Total - Economic Services			(17,700)	0	(65,000
Other Property & Services					
PWO - Plant & Equipment (Capital)	4140330		(222,330)	(163,580)	
Total - Other Property & Services			(222,330)	(163,580)	
Total - Plant & Equipment			(1,205,215)	(851,271)	(337,296
Furniture & Equipment					
Other Property & Services					
ADMIN - Furniture & Equipment (Capital)	4140220		(58,000)	(58,178)	(7,500
Total - Other Property & Services			(58,000)	(58,178)	(7,50
Total - Furniture & Equipment			(58,000)	(58,178)	(7,500

FOR THE YEAR ENDED 30TH JUNE 2024

Assets	Account Number	Job Number	2022/23 Annual Budget	2022/23 Total	2023/24 Budget
			\$	\$	
rastructure - Roads					
Transport					
First Avenue (BUA Gravel) - Capital	4120139	RC235B	0	0	
Second Avenue (BUA Gravel) - Capital	4120139	RC236	0	0	
Narpund Road (BUA Sealed) - Capital	4120138	RC044	(19,452)	0	(19
Carbarup Road (OBUA Sealed) - Capital	4120141	RC032	(36,947)	(856)	(36
Takalarup Road (OBUA Gravel) - Capital	4120142	RC033B	(41,780)	0	
Stirling School Road (OBUA Gravel) - Capital	4120142	RC036	0	0	
Woogenellup Road Shoulder Reconditioning (OBUA Sealed) - Capital (RRSP)	4120162	OF003A	(434,945)	(412,000)	
Road Construction - Streetscape Improvements Placeholder (Budgeting Only)	4120138	RC000A	0	0	
Lowood Road reconstruction - SL:K0.04 - 0.53 (LRCIP3)	4120161	OF001A	(234,500)	(264,028)	
Mead Street reconstruction (LRCIP3)	4120138	OF328A	(24,624)	(24,624)	
Woodlands Road SLK 5.72 - 9.38 (LRCIP3)	4120163	OF027B	(115,392)	(60,965)	(5-
Quangellup Road -Seal SLK 4.785 - 8.24 (LRCIP4)	4120162	OF062A	(280,000)	0	
Nindiup Road - Seal Full length (LRCIP4)	4120162	OF259A	(200,000)	0	
Ferry Road - Seal part (LRCIP4)	4120162	OF297A	(100,000)	0	
Carbarup Rd - SLK 5.87 - 13.8 (RRG)	4120163	RRG032A	(380,000)	(404,313)	
Spencer Road Re-seal (SLK 16.66 to 19.08) (RRG)	4120149	RRG008A	(95,000)	(125,657)	
Boyup Road Reseal (SLK 9.18 to 13.90)	4120149	RRG045A1	(115,000)	(87,510)	
Todd Rd SLK 0 - 3.3 - Gravel (R2R)	4120146	R2R073B	(49,839)	(58,929)	
Narrikup Rd - Gravel SLK 3.65 - 7.3 (R2R)	4120146	R2R148B	(69,059)	(68,707)	
Pavlovich Rd SLK 0 - 4.75 - Gravel (R2R)	4120146	R2R140B	(140,306)	(140,024)	
Harvey Rd SLK 1.2 - 4.8 - Gravel (RTR)	4120146	R2R060B	(148,100)	(102,219)	
Horne Road Resheet SLK 0 - 1.60 (R2R)	4120146	R2R345B	(60,000)	(39,787)	
View Range Road SLK 3.75 to 8.15 (R2R)	4120146	R2R085B	(70,000)	(97,411)	
Duthie Road SLK 0 to 2.20 (R2R)	4120146	R2R163B	(30,000)	(34,424)	
Siding Rd SLK 0.21 to 0.55 (R2R)	4120146	R2R331B	(7,800)	(7,795)	
Palmdale Rd SLK 4.32 - 8.42 (CRF)	4120138	OF035B	(185,000)	(190,643)	
Knight Road SLK 2.5 - 8.99 (LRCIP3)	4120163	OF054B	(150,000)	(162,314)	
Yellanup Road - SLK 19.51 - 24 (Council)	4120142	RC007B	(116,667)	0	(11
Arbour Street SLK 0.24 - 0.49 - Sealed (Council)	4120138	RC202A	(44,840)	(27,819)	· ·
Bateman Street SLK 0 - 0.25 - Sealed (Council)	4120138	RC204A	(6,325)	(8,596)	
Arbour Street SLK 0.77 - 1.22 - Gravel (Council)	4120139	RC202B	(20,808)	(28,534)	
First Avenue SLK 1.2 - 1.39 - Sealed (Council)	4120138	RC235A	(25,490)	(55,898)	
Ingoldby Street SLK 0.95 - 1.35 - Sealed (Council)	4120138	RC052A	(9,752)	(12,023)	
Ormond Road SLK 1.24 - 1.49 - Sealed (Council)	4120138	RC028A	(4,600)	(7,355)	
Langton Rd SLK 0.82 - 2.35 - Sealed (Council)	4120138	RC272A	(66,590)	(53,687)	
Warburton Road SLK 1.9 - 2.1 - Sealed (Council)	4120138	RC096A	(8,160)	(8,510)	
Takalarup Road SLK 0 - 2.8 - Sealed (Council)	4120133	RC033A	(114,240)	(86)	(15
Knight Rd SLK 2.5 - 8.99 - Gravel (Council)	4120141	RC054B	(114,240)	(80)	(13
Surrey Downs Road SLK 0 - 0.13 - Sealed (Council)	4120142	RC120A	(7,254)	(7,499)	
Chorkerup Road SLK 5.02 - 11.98 - Gravel & Culvert (Council)	4120141	RC018B	(258,480)	(136,947)	(12
	4120142				
The Springs Road SLK 1.19 - 6.38 - Gravel (Council)		RC066B	(181,750)	(86,932)	(9
Healy Rd SLK 2.26 - 5.91 - Gravel (Council)	4120142	RC057B	(164,000)	(108,063)	
Sixth Avenue - Reconstruction	4120139	RC240B	(18,000)	(15,963)	/1
Lowood Road north - Median Islands	4120140	RC001A	(18,000)	0	(1
Langton Road - Flush Kerbing	4120140	RC272B	(14,000)	0	(1
Red Gum Pass Road - SLK4.33 - 7.59 - Reseal (RRG)	4120149	RRG012A	0	0	(13
Martagallup Road - SLK 5.0 - 10.65 - Reseal (RRG)	4120149	RRG013A	0	0	(15
Carbarup Rd - SLK TBD - Reseal (RRG)	4120149	RRG032A1	0	0	(35
Palmdale Road - SLK 8.42 - 11.5 - Resheet (RRG)	4120150	RRG035B	0	0	(12
Barrow Road - SLK3.75 - 13.46 - Gravel Overlay (R2R)	4120146	R2R053B	0	0	(25
Mitchell Street - SLK 0.0 - 2.35 - Additional Width (R2R)	4120144	R2R263A	0	0	(7
Newman Road - SLK 0.0 - 0.468 - Widen, Sheet & Construct (R2R)	4120144	R2R267A	0	0	(13
Memorial Road - Resurface (R2R)	4120144	R2R317A	0	0	(12
Chauvel Road - SLK 0.49 - 2.23 - Reseal (Council)	4120141	RC076A	0	0	(7
Knights Rd SLK 8.99 - 14.69 - Gravel Resheet (Council)	4120142	RC054B2	0	0	(15
Total - Transport			(4,048,700)	(2,840,119)	(2,223

FOR THE YEAR ENDED 30TH JUNE 2024

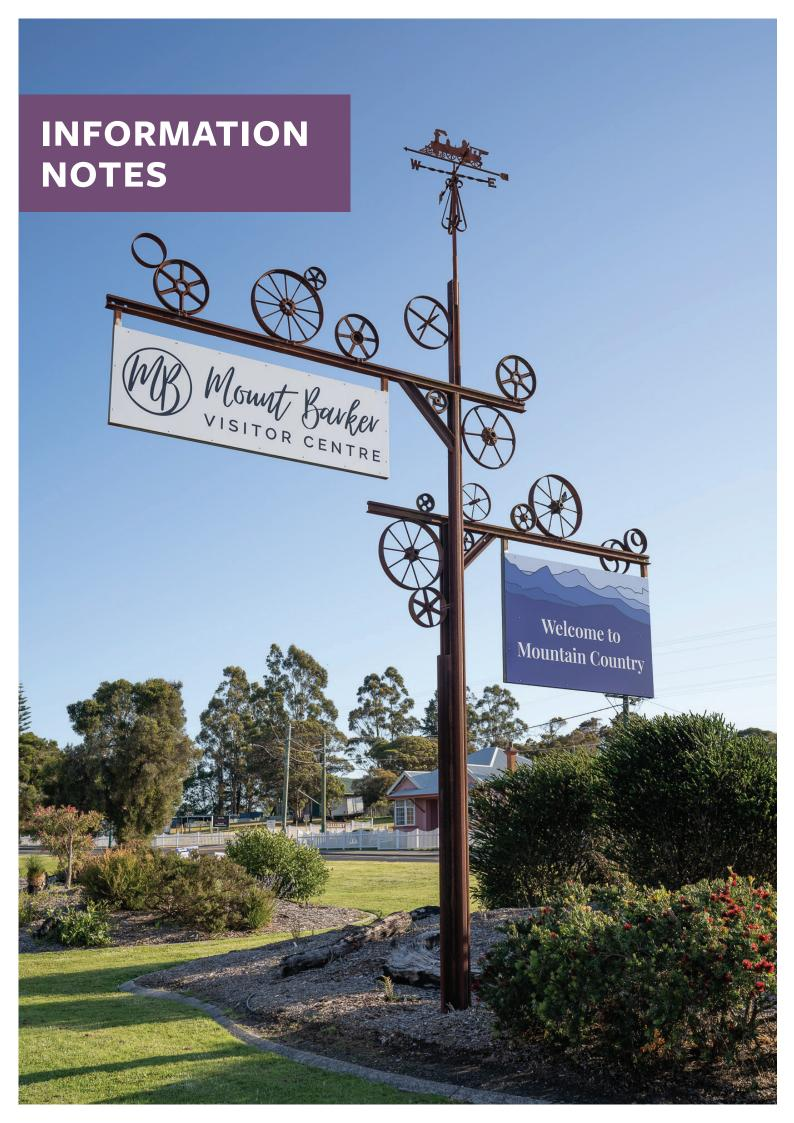
Assets	Account Number	Job Number	2022/23 Annual Budget	2022/23 Total	2023/24 Budget
			\$	\$	
nfrastructure - Drainage					
Transport					
Drainage Construction General (Budgeting Only)	4120165	DC000	0	0	(170,0
Lowood Road (BUA) - Drainage Capital	4120165	DC001	(35,779)	0	(35,7
Narpund Road (BUA) - Drainage Capital	4120165	DC044	(52,547)	0	(52,5
Drainage - Yellanup Road - SLK 23.36 (LRCIP3)	4120166	OFDC007A	(43,315)	0	(43,3
Drainage - Takalarup Road - SLK 11.48 (LRCIP3)	4120166	OFDC033B	(26,135)	0	(26,1
Drainage - Syred Road - SLK 9.49 (LRCIP3)	4120166	OFDC034B	(28,375)	0	(28,3
Drainage - Woogenellup Road - SLK 34.62 (LRCIP3)	4120166	OFDC055A	0	0	
Drainage - St Werburghs Road - SLK 4.21 (LRCIP3)	4120166	OFDC112A	(25,765)	0	(25,7
Rocky Gully-Frankland Road SLK5.66 - Repair Culvert	4120166	DC260A	(65,000)	(12,103)	(52,8
Total - Transport			(276,916)	(12,103)	(434,8
otal - Infrastructure - Drainage			(276,916)	(12,103)	(434,8
nfrastructure - Footpaths					
Transport					
Footpath Renewal - Mount Barker Road, Mount Barker (LRCIP3)	4120170	OFFC019	(22,127)	(32,628)	
Footpath Renewal - Ormond Road, Mount Barker (LRCIP3)	4120170	OFFC028	(55,428)	(43,839)	
Footpath Renewal - Nunarrup Street, Mount Barker (LRCIP3)	4120170	OFFC031	(30,388)	(38,517)	
Footpath Renewal - Narpund / Osborne Road, Mount Barker (LRCIP3)	4120170	OFFC044	(17,261)	(16,589)	
Footpath Renewal - Ingoldby Street, Mount Barker (LRCIP3)	4120170	OFFC052	(30,832)	(1,280)	(29,5
Mead Street Footpath Upgrade (LRCIP3)	4120170	OFFC328	(34,860)	(35,106)	
Montem Street (Menston St to Marmion St) - Verge treatment	4120170	FC029A	(5,000)	0	
Margaret Street (Menston St to 12 Margaret) - Verge treatment	4120170	FC092A	(2,200)	0	
Mount Barker Road (Marion St to Montem St) - Verge treatment	4120170	FC019A	(2,200)	0	
Narpund Road (Hassell St to Lot 569) - Verge treatment	4120170	FC044A	(2,200)	0	
Eaton Avenue (Langton St to Marion St) - Verge treatment	4120170	FC070A	(2,200)	0	
Lord Street (Muir St to Langton Rd) - Verge treatment	4120170	FC023A	(2,400)	0	
Hassell Street (Nunnarup St to Booth Street) - Verge treatment	4120170	FC039A	(6,500)	0	
Bonnyup Street (full length) - Verge treatment	4120170	FC217A	(2,500)	0	
Langton Road (Eaton Ave to Lot 212) - Verge treatment	4120170	FC272A	(11,750)	0	
Parsons Street (Deane St - Fellowes St) - Pathway renewal (south) and Verge					
treatment (north)	4120170	FC087A	(39,586)	(35,469)	
Deane Street (Ormond St - Oatlands Rd) - Path renewal / verge treatment	4120170	FC040A	0	0	
Menston Street (Montem St - House #27) - Reseal pathway	4120170	FC071A	(19,310)	(1,159)	(18,1
Hassell Street (Oatlands Rd to Athelton St) - New shared path	4120170	FC039B	(65,210)	(62,782)	
Ingoldby Street - Reseal Footpath from Bunker St to End of Seal	4120170	FC052A	0	(6,670)	
Menston Street (Mondurup St - Margaret St) - 25mm asphalt	4120170	FC071B	0	0	(16,5
Total - Transport			(351,952)	(274,040)	(64,2

FOR THE YEAR ENDED 30TH JUNE 2024

Assets	Account Number	Job Number	2022/23 Annual Budget	2022/23 Total	2023/24 Budget
			\$	\$	
nfrastructure - Other					
Other Law, Order & Public Services					
Porongurup BFB - Carpark Reseal	4050190	OC207B	0	(3,996)	
Total - Other Law, Order & Public Services			0	(3,996)	
Community Amenities	4400700	00500	(4.402)	0	
Mount Barker Cemetery (West) Infrastructure - Signage	4100790	OC506	(1,482)	0	
Kendenup Cemetery Infrastructure - Signage	4100790	OC507	(6,109)	(6,109)	/20
Bus Shelter - Albany Highway - Kendenup Turnoff	4100790	OC640F	0	0	(20,
Shire Administration Office - Electic Vehicle Charger	4100790	OC509A	(7.501)	(6.100)	(22,
Total - Community Amenities Recreation & Culture			(7,591)	(6,109)	(42,
Sounness Park - Seal carpark and construct pathway adj Hockey Pitch	4110390	OC609A	(26,000)	(27,259)	
Mount Barker Hill Infrastructure - Carpark	4110390	OC623B	(350,000)	(27,239)	(110,
O'Neill Road Trail - Stage 1A (LRCIP3)	4110390	OFTR114C	(35,100)	(56,351)	(110)
Swimming pool retaining wall and earthworks - Stage 1B (LRCIP3)	4110390	GE607C	(190,516)	(169,830)	
Centenary Park - Carpark Seal and Replace Bollards	4110790	OC646A	(46,000)	(17,195)	(5
District Hall - Carpark Reseal	4110190	OC600A	(40,000)	(27,608)	(3
Swimming Pool - 4 shade sails over tiered seating	4110290	OC607C	0	0	(15
Mount Barker Hill Infrastructure - Shelter	4110390	OC623F	0	0	(40
Swimming Pool - Stage 1B Construction (excl CSRFF)	4110290	OC607D	0	0	(2,900
Swimming Pool - Stage 1B Construction (CSRFF)	4110290	GE607E	0	0	(750
Swimming Pool - Stage 1B Construction (Bendigo Bank)	4110290	GE607F	0	0	(100
Wilson Park Infrastructure - Exercise Equipment	4110390	OC615A	0	0	(36
Total - Recreation & Culture			(647,616)	(298,244)	(3,956
Transport					
Shire Depot Infrastructure	4120190	OC700	(20,000)	(15,506)	
Total - Transport			(20,000)	(15,506)	
Economic Services SALEYARDS - Outloading Ramp Bugle Modification	4130490	OC802A	(18,865)	(18,161)	
SALEYARDS - Bitumen Repairs	4130490	OC802A	(5,000)	(10,101)	/15
SALEYARDS - Waste Water Treatment System Modifications	4130490	OC802D	(50,000)	0	(15
SALEYARDS - Replace Aleis panel scanners	4130490	OC802F	(18,918)	0	
Saleyards - Three pens adjacent to ramp 7	4130490	OC802H	(30,000)	(21,400)	
Saleyards - Soft Floor Mats	4130490	OC802H	(36,500)	(35,827)	
Saleyards - Cover for Sea Container	4130490	OC802K	(30,300)	(55,627)	(6
Saleyards - Renew 10 metre light pole at receivals	4130490	OC802K	0	0	(16
Lighting of Public Open Spaces & Buildings (LRCIP3)	4130290	OFTOU03	(55,000)	(54,474)	(10
Total - Economic Services			(214,283)	(129,862)	(37
otal - Infrastructure - Other			(889,490)	(453,717)	(4,036
nfrastructure - Parks & Ovals					
ntrastructure - Parks & Ovals Recreation And Culture					
Wilson Park - Youth Precinct Redevelopment	4110370	PC615A	(150,000)	0	(150,
Wilson Park - Youth Precinct Redevelopment Narrikup Playground	4110370	PC653	(150,000)	(799)	(150,
Frost Park - Dam Extension (Community Water Supply Program)	4110370	PC608A1	(113,000)	(118,145)	(24,
Total - Recreation And Culture	41103/0	LOUGAI	(288,337)	(118,944)	(174
Economic Services			(200,337)	(220,544)	(2,7)
Albany Hwy Infrastructure - Train Mural Wall (To be confirmed)	4130290	OC640G	0	0	(50,
	30230		0	0	(50,
Total - Economic Services					

FOR THE YEAR ENDED 30TH JUNE 2024

Assets	Account Number	Job Number	2022/23 Annual Budget	2022/23 Total	2023/24 Budget
			\$	\$	
Grand Total			(8,116,254)	(4,952,412)	(9,896,548)
Summary by Balance Sheet Category					
Land Held For Resale - Current			0	0	0
Land Held For Resale - Non Current			0	0	0
Land - Freehold			(150,000)	(2,454)	(147,546)
Buildings - Specialised			(640,266)	(184,556)	(2,100,494)
Buildings - Non Specialised			(207,378)	(157,030)	(320,399)
Furniture & Equipment			(58,000)	(58,178)	(7,500)
Plant & Equipment			(1,205,215)	(851,271)	(337,296)
Infrastructure - Roads			(4,048,700)	(2,840,119)	(2,223,355)
Infrastructure - Drainage			(276,916)	(12,103)	(434,813)
Infrastructure - Bridges			0	0	0
Infrastructure - Footpaths and Cycleways			(351,952)	(274,040)	(64,203)
Infrastructure - Parks & Ovals			(288,337)	(118,944)	(174,538)
Infrastructure - Aerodromes			0	0	0
Infrastructure - Sewerage			0	0	0
Infrastructure - Other			(889,490)	(453,717)	(4,086,405)
			(8,116,254)	(4,952,412)	(9,896,548)



17. TRADING UNDERTAKINGS MOUNT BARKER REGIONAL SALEYARDS

As required under Financial Management Regulation 27 (i), the Shire of Plantagenet is to disclose projected income and expenditure for any trading undertakings. The Mount Barker Regional Saleyards is owned and operated by the Shire of Plantagenet. The following budget is based on a throughput of 55,000 cattle.

The Saleyards is being undertaken on a self sustaining basis, with no impact on rates. It is now the Council's practice to transfer any surplus funds from this trading undertaking into reserve accounts to fund capital projects and unexpected deficits.

		2022/2023 Budget	2022/2023 Actual	2023/2024 Budget
Operating Ex				
2130400	SALEYARDS - Employee Costs	\$ (340,550)	(326,417)	(339,500)
2130404	SALEYARDS - Training & Development	\$ (5,000)	\$ -	\$ (5,000)
2130405	SALEYARDS - Recruitment	\$ -	\$ (135)	\$ -
2130407	SALEYARDS - Protective Clothing	\$ (2,000)	\$ -	\$ (2,000)
2130408	SALEYARDS - Other Employee Expenses	\$ (9,000)	\$ (5,284)	\$ (5,548)
2130409	SALEYARDS - Travel & Accommodation	\$ (1,500)	\$ (2,642)	\$ (3,000)
2130410	SALEYARDS - Motor Vehicle Expenses	\$ (8,000)	\$ (10,748)	\$ (10,000)
2130415	SALEYARDS - Printing and Stationery	\$ (2,500)	\$ (1,414)	\$ (2,000)
2130420	SALEYARDS - Communication Expenses	\$ (7,000)	\$ (6,867)	\$ (7,000)
2130421	SALEYARDS - Information Systems	\$ (10,000)	\$ (698)	\$ (5,000)
2130422	SALEYARDS - Security	\$ -	\$ -	\$ -
2130430	SALEYARDS - Insurance Expenses (Other than Buildings)	\$ (38,500)	\$ (41,507)	\$ (43,844)
2130440	SALEYARDS - Advertising & Promotion	\$ (14,000)	\$ (12,375)	\$ (14,000)
2130441	SALEYARDS - Subscriptions & Memberships	\$ (3,000)	\$ (3,099)	\$ (3,500)
2130452	SALEYARDS - Consultants	\$ (20,000)	\$ (8,311)	\$ (10,000)
2130465	SALEYARDS - Maintenance/Operations	\$ (115,000)	\$ (121,170)	\$ (120,000)
2130470	SALEYARDS - Loan 95 Interest Repayments	\$ (2,745)	\$ (3,175)	\$ (3,000)
2130486	SALEYARDS - Expensed Minor Asset Purchases	\$ (30,000)	\$ -	\$ (8,500)
2130487	SALEYARDS - Other Expenses	\$ (10,000)	\$ (16,751)	\$ (15,000)
2130489	SALEYARDS - Building Maintenance	\$ (5,000)	\$ (3,039)	\$ (5,500)
2130491	SALEYARDS - Loss on Disposal of Assets	\$ -	\$ -	\$ -
2130492	SALEYARDS - Depreciation	\$ (201,281)	\$ (185,588)	\$ (187,444)
2130499	SALEYARDS - Administration Allocated	\$ (98,632)	\$ (108,661)	\$ (88,172)
Total Operat	ing Expenditure	\$ (923,708)	\$ (857,882)	\$ (878,008)
Operating In	come			
3130400	SALEYARDS - Contributions & Donations	\$ 72,000	\$ 65,085	\$ 68,448
3130420	SALEYARDS - Fees & Charges	\$ 717,100	\$ 618,231	\$ 681,600
3130435	SALEYARDS - Other Income	\$ 12,000	\$ 8,263	\$ 12,000
3130490	SALEYARDS - Profit on Disposal of Assets	\$ -	\$ -	\$ 191
Total Operat	•	\$ 801,100	\$ 691,579	\$ 762,239
Net Operatin	g Profit / (loss)	\$ (122,608)	\$ (166,302)	\$ (115,769)
•	g Profit / (loss) - Excluding Dep'n (Transferred to Reserve)	\$ (23,976)	19,286	\$ 71,675

Detailed capital projects for the Saleyards are listed on page 83 of this budget.

18. COMMUNITY GRANTS

Category	y Recipient	Details		2023/24 Budget		022/23 Budget		GL Account
1. Regior	nal Events							
	Mt Barker Wildflower Photo Cttee	Frost Park building hire costs (in kind)	\$	2,600	\$	2,340	2130240	TOUR - Public Relations & Area Promotion
	Porongurup Promotions Ass'n	Cash (\$2,500) and in-kind traffic mgm't support (\$1,500)	\$	4,000	\$	4,500	2130240	TOUR - Public Relations & Area Promotion
	Mountains and Murals Mt Barker Inc				\$	5,000		
	Wine Show of WA	Wine Show of WA - Cash (\$2,210) Changerooms in-kind (\$840)	\$	3,050	\$	2,500	2130240	TOUR - Public Relations & Area Promotion
	Mt Barker Campdraft Club	Annual Mt Barker campdraft event	\$	1,000			2130240	TOUR - Public Relations & Area Promotion
2. Local I	Events							
	Rotary Club of Mount Barker	Australia Day Breakfast / Senior's Lunch - Frost Pavilion Hire	\$	1,500	\$	1,200	2110718	OTH CUL - Community Grants Scheme
	Mitchell House Arts Centre	Plantagenet Art Prize - Frost Pavilion Hire	\$	1,200	\$	3,850	2110718	OTH CUL - Community Grants Scheme
3. Comm	unity Group Project							
	Kendenup Tennis Club	Contribution to installation of court lighting	\$	5,000		10,000	2110718	OTH CUL - Community Grants Scheme
	Mount Barker CWA				\$	1,000		
	Plantagenet Village Homes	Contribution towards CCTV	\$	4,188		5,088	2110718	OTH CUL - Community Grants Scheme
	Rocky Gully CWA	Renovation of Rocky Gully CWA building	\$	3,500		5,000	2110718	OTH CUL - Community Grants Scheme
	Plantagenet Players	Contribution towards table linen	\$	500	\$	1,000	2110718	OTH CUL - Community Grants Scheme
4. Comm	unity Group Operating & Other support							
	Anglican Op Shop	Waste Disposal	\$	416	,	416	2110718	OTH CUL - Community Grants Scheme
	Forest Hill-Denbarker Community Hall				\$	1,809		
	Mount Barker Speedway Club				\$	1,500		
	Mt Barker Toy Library	Operating costs	\$	500	,	1,500	2110718	OTH CUL - Community Grants Scheme
	Mt Barker Turf Club	To assist with cost of maintaining racetrack	\$	2,000	\$	5,000	2110718	OTH CUL - Community Grants Scheme
	Woogenellup Progress Association	Equipment upgrade	\$	600			2110718	OTH CUL - Community Grants Scheme
	Plantagenet News	Contribution towards printer	\$	2,000			2110718	OTH CUL - Community Grants Scheme
	Youthcare Mount Barker	Contribution towards Chaplain Service	\$	6,000		6,000	2110718	OTH CUL - Community Grants Scheme
	HorsePower Plantagenet (RDA)				\$	600		
	Plantagenet Scouts				\$	1,000		
	Mount Barker Golf Club	Upgrade bowls umpiring equipment	\$	1,000	\$	1,500	2110718	OTH CUL - Community Grants Scheme
6. Endors	sed Community Service Organisations							
	Mount Barker Tourism	Funding to support Visitor Centre wages & utilities	\$	32,000		28,840	2130211	TOUR - Visitor Centre Contribution
	Plantagenet Historical Society	Contribution to operations	\$	22,000	\$	20,000	2110665	Mount Barker Historic Museum Grounds
	Plantagenet Sporting Club	Contribution to operations (\$10,000), CCTV (\$2,100)	\$	12,100			2110718	OTH CUL - Community Grants Scheme
	Empowering Plantagenet Seniors	Building maintenance items	\$	3,000	\$	5,000	2110718	OTH CUL - Community Grants Scheme
TOTAL			\$	108,154	e	114,643		
IUIAL			Ф	100,154	P	114,043		

19. NON RATEABLE AND EXEMPT PROPERTIES

In accordance with Section 6.26 of the Local Government Act 1995, the following properties listed on the Landgate valuation schedule are either exempt or declared as non-rateable for 2023/24.

Valuation No. GRV	Reason	Owner	23/2024 Iluation
783975	Exempt	Shire of Plantagenet	\$ 1,470
783192	Exempt	Shire of Plantagenet	\$ 1,770
7055	Exempt	State Land Services	\$ 2,100
783871	Exempt	Shire Of Plantagenet	\$ 4,600
783889	Exempt	Shire Of Plantagenet	\$ 5,300
783407	Exempt	RSL of Australia (WA Branch)	\$ 6,000
783457	Exempt	Shire Of Plantagenet	\$ 6,900
783862	Exempt	Country Womens Association	\$ 7,280
783764	Exempt	Australian Red Cross Society	\$ 7,800
783863	Exempt	Seventh - Day Adventist Church	\$ 8,040
783627	Exempt	Southern Aboriginal Corporation	\$ 8,216
783859	Exempt	Uniting Church	\$ 8,577
1663788	Non Rateable	Mount Barker Hospital (Vacant Land)	\$ 9,000
783207	Exempt	Sacred Heart Parish	\$ 9,360
784011	Exempt	Southern Aboriginal Corporation	\$ 10,192
1253930	Exempt	Southern Aboriginal Corporation	\$ 10,400
783369	Exempt	Southern Aboriginal Corporation	\$ 10,920
1403062	Exempt	Sacred Heart Parish	\$ 12,050
783765	Exempt	Mt Barker St John's Ambulance	\$ 12,480
7832789	Exempt	Aboriginal Lands Trust	\$ 13,780
1638125	Non Rateable	Jehovahs Witness Congregations	\$ 14,040
783208	Exempt	Sacred Heart Parish	\$ 14,300
1833948	Exempt	Shire Of Plantagenet	\$ 15,500
1403067	Exempt	All Saints Anglican Church	\$ 16,792
783301	Exempt	Shire Of Plantagenet	\$ 17,500
1096457	Non Rateable	Shire Of Plantagenet	\$ 42,000
783317	Exempt	Plantagenet Village Homes	\$ 83,512
783162	Exempt	Plantagenet Village Homes	\$ 120,432
			\$ 480,311
UV			
16277	Non Rateable	Friends of Porongurup Range	\$ 516,000
			\$ 516,000

20. ROAD CONSTRUCTION PROGRAM

			PROJ	ECT DESCRIPTION				BUD	GET			
PROGRAM	JOB NO.	ROAD NAME	LOCALITY	SECTION	DESCRIPTION OF WORK	R2R	RRG	COMMODITY	OTHER	CARRIED FORWARD	COUNCIL	TOT. BUDG
	RRG012A	Red Gum Pass Road	Kendenup	SLK4.33 - 7.59	Shoulder and edge maintenance, reseal with 10mm stone		135,000					135
lanianal Daad Craun	RRG013A	Martagallup Road	Kendenup	SLK 5.0 - 10.65	Reseal 10mm; renew shoulder and edge		158,490					15
egional Road Group	RRG032A1	Carbarup Rd	Kendenup	SLK TBD	Cement stabilise failing sections to 300mm; widen to 7m; 10mm seal		352,688					35
	RRG035B	Palmdale Road	Takalarup	SLK 8.42 - 11.5	Resheet to 150mm with drainage and shoulder maintenance		123,713					1:
					TOTAL REGIONAL ROAD GROUP	0	769,891	0	0	0	0	7
	R2R053B	Barrow Road	Mount Barker	SLK3.75 - 13.46	Gravel overlay failing sections to 100mm; vegetation and culvert maintenance	255,000						2
Danda ta Danassas	R2R263A	Mitchell Street	Mount Barker	SLK 0.0 - 2.35	Add additional width for dual use path	79,128						
Roads to Recovery	R2R267A	Newman Road	Narrikup	SLK 0.0 - 0.468	Widen, replace culverts; sheet and construct, 14mm primer	134,784						
	R2R317A	Memorial Road	Mount Barker	Albany Highway to Lowood Road	Resurface	126,720						
					TOTAL ROADS TO RECOVERY	595,632	0	0	0	0	0	
LRCIP3	OF027B	Woodlands Road (LRCIP3)	Porongurup	SLK 5.72 - 9.38	Upgrade drainage and road surface TOTAL OTHER				54,427			
	RC044	Narpund Road	Mount Barker	SLK 0.00 to 0.50	Reseal, kerb and improve drainage on north side of road			·	54,427	19,452		
	RC032	Carbarup Road - Pre-Construction	Kendenup		Preconstruction Activity - future works (resumptions, planning etc)					36,091		
	RC007B	Yellanup Road	Narrikup	SLK 19.51 - 24	Stabilize rutting, reshape shoulders and drains. Reseal with 14 & 10mm stone, upgrade to type 5 standard					116,667		
	RC033A	Takalarup Road	Takalarup	SLK 0 - 2.8	Clean drains and reform shoulders, reseal full width with 10m stone					155,934		
Council	RC033A RC018B	Takalarup Road Chorkerup Road	Takalarup Narrikup	SLK 0 - 2.8 SLK 5.02 - 8.61	Clean drains and reform shoulders, reseal full width with 10m stone 100mm Gravel resheet to failing areas, vegetation and drainage maintenance					155,934 121,533		
Council		· ·	· ·									
Council	RC018B	Chorkerup Road	Narrikup	SLK 5.02 - 8.61	100mm Gravel resheet to failing areas, vegetation and drainage maintenance					121,533 94,818 18,000		
Council	RC018B RC066B RC001A RC272B	Chorkerup Road The Springs Road	Narrikup Denbarker	SLK 5.02 - 8.61 SLK 1.19 - 6.38	100mm Gravel resheet to failing areas, vegetation and drainage maintenance Vegetation and drainage maintenance with a 100mm gravel resheet to failing sections Median Islands Flush Kerbing					121,533 94,818		
Council	RC018B RC066B RC001A	Chorkerup Road The Springs Road Lowood Road north	Narrikup Denbarker Mount Barker	SLK 5.02 - 8.61	100mm Gravel resheet to failing areas, vegetation and drainage maintenance Vegetation and drainage maintenance with a 100mm gravel resheet to failing sections Median Islands					121,533 94,818 18,000		
Council	RC018B RC066B RC001A RC272B	Chorkerup Road The Springs Road Lowood Road north Langton Road	Narrikup Denbarker Mount Barker Mount Barker	SLK 5.02 - 8.61 SLK 1.19 - 6.38	100mm Gravel resheet to failing areas, vegetation and drainage maintenance Vegetation and drainage maintenance with a 100mm gravel resheet to failing sections Median Islands Flush Kerbing					121,533 94,818 18,000		

21. EQUIPMENT PURCHASES & DISPOSALS

			Budget	Budget	Budget	Purchase	Net Book	Profit on	Loss on	Proceeds of Sale
	Plant No.	Rego	Price	Trade in	Net Cost	GL Plant Description (Disposal)	Value	Sale	Sale	GL
			\$	\$	\$		\$	\$	\$	
FURNITURE & EQUIPMENT Economic Services										
Saleyards Irrigator			(15,000)	0	(15,000)	4130430	0	0	0	
			(15,000)	0	(15,000)		0	0	0	
Other Property & Services					_					
Letter and rates notice folding machine	N/A	N/A	(7,500) (7,500)	0		4140220	0	0	0	
			(7,300)	U	U		U	U	U	
Sub-total Furniture & Equipment			(22,500)	0	(15,000)		0	0	0	
PLANT & EQUIPMENT (MOBILE)										
Law, Order & Public Safety Holden Colorado Ute (Ranger) - purch 2022/23	LV40	PL12802	0	17,000	17,000	4050230 Holden RG Colorado 4x4 Cab Auto 2.8L TD	15,669	1,331	0	5050250
Holderi Colorado Ote (Ranger) - purch 2022/23	LV40	PL12002	0	17,000	17,000		15,669	1,331	0	3030230
Recreation & Culture				,	,		-,	,		
Turf Vertimower			(40,296)	0						
Toro GM360 4WD Mower with cab			(80,000)	12,000	(68,000)		6,107	5,893	0	5110350
Transport			(120,296)	12,000	(108,296)		6,107	5,893	0	
Isuzu NPR 250/300 Crew Cab - purch 2022/23	T5	PL012	0	35,000	35,000	4120330 Isuzu NPR 250/300 Crew Cab	19,261	15,739	0	5120350
Isuzu Truck NPR 300 Tipper (Small)	T4	PL011	(145,000)	25,000	(120,000)	• • • • • • • • • • • • • • • • • • • •	21,136	3,864	0	5120350
			(145,000)	60,000	(85,000)		40,397	19,603	0	
Economic Services										
Holden Colorado Dual Cab Ute (Saleyards manager)			(50,000)	12,500	(37,500)	4130430 Holden Colorado Dual Cab Ute	12,309	191	0	5130450
			(50,000)	12,500	(37,500)		12,309	191	0	
Other Property & Services										
Volkswagen Tiguan Wagon (EMWS)	LV46 LV27	PL12783 PL12801	0	23,000 17,000	23,000	9 9	16,630	6,370 1,331	0	5140350 5140250
Holden Colorado Ute (Bldg Mtce) - purch 2022/23	LVZI	FL12001	0	40,000	17,000 40,000		15,669 32,299	7,701	0	3140230
				,						
Sub-total Plant & Equipment			(315,296)	141,500	(173,796)		106,781	34,719	0	
TOTAL ASSETS			(337,796)	141,500	(188,796)		106,781	34,719	0	
						·				



SHIRE OF PLANTAGENET SCHEDULE 03 - GENERAL PURPOSE FUNDING Budget for Period Ended 30 June 2024

		202	2/23	202	2/23	2023	3/24
RATES		Revised	Budget	YTD /	Actual	Bud	get
GL# JO)B#	Revenue \$	Expenditure \$	Revenue \$	Expenditure \$	Revenue \$	Expenditui \$
OPERATING I	EXPENDITURE	•	•	•	•	-	•
2030100	RATES - Employee Costs		75,082		48,130		84,8
2030104	RATES - Training & Development		2,000		5,529		4,0
2030108	RATES - Other Employee Expenses		2,195		1,247		2,4
2030112	RATES - Valuation Expenses		32,000		32,450		77,0
2030113	RATES - Title/Company Searches		750		743		7
2030114	RATES - Debt Collection Expenses		30,000		28,084		30,0
2030115	RATES - Printing and Stationery		5,000		4,232		5,0
2030116	RATES - Postage and Freight		2,100		2,100		2,1
2030118	RATES - Rates Write Off		100		67		1
2030121	RATES - Information Technology		1,000		252		-
2030185	RATES - Legal Expenses (non recoverable)		2,000		-		2,0
2030187	RATES - Other Expenses		1,000		520		1,0
2030199	RATES - Administration Allocated		109,886		121,060		150,1
OPERATING I	REVENUE						
3030120	RATES - Instalment Admin Fee Received	12,500		13,312		13,000	
3030121	RATES - Account Enquiry Charges	25,000		19,571		22,000	
3030122	RATES - Reimbursement of Debt Collection Costs (ex GST)	24,000		25,848		24,000	
3030130	RATES - Rates Levied	7,439,995		7,446,583		7,818,093	
3030135	RATES - Other Income	-		4,000		-	
3030145	RATES - Penalty Interest - Rate Debtors	28,000		33,138		30,000	
3030146	RATES - Instalment Interest Received	20,000		22,019		22,000	
3030147	RATES - Pensioner Deferred Interest Received	40		1,100		1,200	
SUB-TOTAL 1	TO PROGRAMME SUMMARY	7,549,535	263,113	7,565,572	244,414	7,930,293	359,4
CAPITAL EXP	PENDITURE						
CAPITAL REV	<u>VENUE</u>						
SUB-TOTAL 1	TO PROGRAMME SUMMARY	-	-	-	-		
TOTAL - RAT	ES	7,549,535	263,113	7,565,572	244,414	7,930,293	359,

SHIRE OF PLANTAGENET SCHEDULE 03 - GENERAL PURPOSE FUNDING

		202	2/23	202	2/23	202	3/24
OTHER GEN	IERAL PURPOSE FUNDING	Revised	Budget	YTD /	Actual	Bu	dget
GL# JO	0B#	Revenue	Expenditure	Revenue	Expenditure	Revenue	Expenditure
		\$	\$	\$	\$	\$	\$
OPERATING E	<u>XPENDITURE</u>						
2030211	GEN PUR - Bank Fees & Charges		20,000		20,964		21,000
2030214	GEN PUR - Rounding		-		1		-
2030299	GEN PUR - Administration Allocated		3,928		4,577		5,163
OPERATING R	EVENUE						
3030209	GEN PUR - Financial Assistance Grant - General	82,148		1,720,935		-	
3030210	GEN PUR - Financial Assistance Grant - Roads	158,189		1,326,224		-	
3030221	GEN PUR - Charges - Sale of Electoral Rolls, Minutes, Local	500		681		500	
3030235	GEN PUR - Other Income	500		1,026		500	
3030245	GEN PUR - Interest Earned - Reserve Funds	60,000		153,868		140,450	
3030246	GEN PUR - Interest Earned - Municipal Funds	40,000		66,495		50,000	
SUB-TOTAL TO	O PROGRAMME SUMMARY	341,337	23,928	3,269,229	25,542	191,450	26,163
CAPITAL EXPI	ENDITURE						
4030281	GEN PUR - Transfers to Reserve		60,000		153,868		140,450
CAPITAL REVI	<u>ENUE</u>						
SUB-TOTAL TO	O PROGRAMME SUMMARY		60,000	•	153,868		140,450
TOTAL - OTHE	R GENERAL PURPOSE FUNDING	341.337	83.928	3,269,229	179,410	191,450	166,613

SHIRE OF PLANTAGENET SCHEDULE 04 - GOVERNANCE Budget for Period Ended 30 June 2024

		202	22/23	202	22/23	20	23/24
MEMBERS (OF COUNCIL	Revise	d Budget	YTD	Actual	Ви	dget
GL# JOI	B#	Revenue	Expenditure	Revenue	Expenditure	Revenue	Expenditure
		\$	\$	\$	\$	\$	\$
OPERATING E	<u>XPENDITURE</u>						
2040104	MEMBERS - Training & Development		30,000		6,488		30,00
2040109	MEMBERS - Members Travel and Accommodation		3,000		83		3,00
2040111	MEMBERS - Mayors/Presidents Allowance		34,093		34,093		32,68
2040112	MEMBERS - Deputy Mayors/Presidents Allowance		8,523		8,523		8,17
2040113	MEMBERS - Members Sitting Fees		136,156		136,160		138,21
2040114	MEMBERS - Communications Allowance		18,000		18,000		18,00
2040115	MEMBERS - Printing and Stationery		500		-		50
2040116	MEMBERS - Election Expenses		-		-		35,00
2040120	MEMBERS - Communication Expenses		750		1,756		75
2040129	MEMBERS - Donations to Community Groups		2,000		839		2,00
2040130	MEMBERS - Insurance Expenses (Other than Buildings)		4,000		3,691		4,00
2040140	MEMBERS - Advertising & Promotion		1,500		104		1,00
2040141	MEMBERS - Subscriptions & Publications		1,500		545		50
2040187	MEMBERS - Other Expenses		1,000		59		1,00
2040199	MEMBERS - Administration Allocated		176,256		194,178		197,77
OPERATING R	EVENUE						
3040101	MEMBERS - Reimbursements	-		-		-	
SUB-TOTAL		-	417,278	-	404,519		472,59
CAPITAL EXPE	<u>ENDITURE</u>						
CAPITAL REVE	<u>ENUE</u>						
SUB-TOTAL		-	-		-		
TOTAL - MEME	BERS OF COUNCIL	-	417,278	•	404,519		472,5

SHIRE OF PLANTAGENET SCHEDULE 04 - GOVERNANCE Budget for Period Ended 30 June 2024

		202	22/23	202	2/23	202	3/24
OTHER GOV	VERNANCE	Revise	d Budget	YTD.	Actual	Budget	
GL# JO	B#	Revenue \$	Expenditure \$	Revenue \$	Expenditure \$	Revenue \$	Expenditure \$
OPERATING E	XPENDITURE	*	*		*	*	<u> </u>
2040204	OTH GOV - Training & Development		-		728		_
2040211	OTH GOV - Civic Functions, Refreshments & Receptions		25,000		9,699		25,00
2040220	OTH GOV - Communication Expenses		-		235		· -
2040222	OTH GOV - Security		-		638		-
2040223	OTH GOV - LGIS Risk Expenditure		-		16,138		11,00
2040240	OTH GOV - Advertising & Promotion		1,000		962		1,00
2040241	OTH GOV - Subscriptions & Memberships		36,000		45,351		50,00
2040252	OTH GOV - Other Consultancy		-		2,600		-
2040265	OTH GOV - Maintenance/Operations		-		2,828		50
2040270	OTH GOV - Loan 90 Interest Repayments		38,650		38,324		25,85
2040286	OTH GOV - Expensed Minor Asset Purchases		2,000		11		2,00
2040287	OTH GOV - Other Expenses		1,000		700		1,00
2040299	OTH GOV - Administration Allocated		540,573		595,540		579,33
OPERATING R	REVENUE						
3040220	OTH GOV - Fees & Charges	-		106		100	
3040235	OTH GOV - Other Income	100		235		100	
SUB-TOTAL		100	644,223	342	713,753	200	695,68
CAPITAL EXP	FNDITURE						
4040282	OTH GOV - Loan 90 Principal Repayments		196,648		196,648		208,26
CAPITAL REV	<u>ENUE</u>						
SUB-TOTAL		-	196,648	-	196,648		208,26
TOTAL - OTHE	ER GOVERNANCE	100	840,871	342	910,401	200	903,94

SHIRE OF PLANTAGENET SCHEDULE 05 - LAW, ORDER, PUBLIC SAFETY Budget for Period Ended 30 June 2024

FIRE PRE GL#	:VENTION						
GL#	EVENTION	Revise	d Budget	YTD	Actual	Bud	dget
	JOB#	Revenue \$	Expenditure \$	Revenue \$	Expenditure \$	Revenue \$	Expenditure \$
OPERATIN	G EXPENDITURE	Ψ	ų ,	Ψ	ų į	Ą	Ψ
2050100	FIRE - Employee Costs		124,439		132,880		129,19
2050104	FIRE - Training & Development		1,000		-		1,00
2050101	FIRE - Other Employee Expenses		2,937		1,902		3,05
2050110	FIRE - Motor Vehicle Expenses		9,000		20,260		15,00
2050110	FIRE - Fire Prevention/Burning/Control (recoverable)		3,000		20,200		10,00
2000112	GEFIR01 Difes Mitigation Activity Fund - Grant Expenditure		73.765		48,806		24,95
	GEFIR02 Dies - Mitigation Activity Fund Grant Maf2022-23 R2 - Grant Expenditur	ro	295,000		40,000		295,00
	GEFIR05 Dep'T Of Communities - Volunteering Wa Grant (Ses) - Grant Expenditu		5,000		3,227		1,77
	GEFIRO3 Dep 1 Of Communities - Volunteering wa Grant (Ses) - Grant Expendition - Fuel Reduction Mondurup Reserve - Grant Expendition		5,000		3,221		6,50
		illule	25 514		20 274		
0050440	FIR04 Bushfire Risk Mitigation Co-Ordinator		25,514		38,271		53,57
2050113	FIRE - Fire Prevention and Planning		30,000		9,253		30,00
2050114	FIRE - Firebreak Installations (recoverable)		15,000		1,645		15,00
2050115	FIRE - Printing and Stationery		2,000		1,923		2,00
2050140	FIRE - Advertising & Promotion		2,000		1,440		2,00
2050150	FIRE - Contract Services				366		-
2050165	FIRE - Maintenance/Operations		1,000		64		1,00
2050175	FIRE - Lease Interest Repayments		600		472		60
2050186	FIRE - Expensed Minor Asset Purchases		1,000		-		1,00
2050187	FIRE - Other Expenses		7,000		7,391		5,00
2050189	FIRE - Building Maintenance		-		239		-
2050191	FIRE - Loss on Disposal of Assets		-		-		-
2050192	FIRE - Depreciation		256,662		187,166		187,16
2050199	FIRE - Administration Allocated		56,765		62,537		65,12
OPERATIN	G REVENUE						
3050101	FIRE - Reimbursements	62,219		90,211		64,599	
3050110	FIRE - Grants Jobs	, ,				_	
	GIFIR01 Dfes - Mitigation Activity Fund Grant	182,410		48,806		133.604	
	GIFIR02 Dres - Mitigation Activity Fund Grant Mar 2022-23 R2 - Grant Income	295,000		-		295,000	
	GIFIR05 Dep'T Of Communities - Volunteering Wa Grant (Ses) - Grant Income	5,000		3,227		1,773	
	GIFIR07 Water Corporation - Fuel Reduction Mondurup Reserve - Grant Income	-				6.500	
3050120	FIRE - Charges - Fire Prevention	3,000		1,645		3,000	
3050140	FIRE - Fines & Penalties	5,000		4,504		5,000	
SUB-TOTA		552,629	908,682	148,394	517,842	509,476	838,95
JOB-IOIA	_	332,029	300,002	140,334	317,042	303,470	030,50
	EXPENDITURE						
4050185	FIRE - Lease Principal Repayments		12,600		12,792		12,67
4050190	FIRE - Infrastructure Other (Capital) Jobs						-
	OC207B Porongurup Bfb - Carpark Reseal		-		3,996		-
CAPITAL R	<u>REVENUE</u>						
SUB-TOTA	L	-	12,600		16,789		12,67
TOTAL - FI	RE PREVENTION	552,629	921,282	148,394	534,631	509,476	851,63

SHIRE OF PLANTAGENET SCHEDULE 05 - LAW, ORDER, PUBLIC SAFETY

	ANIMAL CONTROL		2/23	202	2/23	202	23/24
ANIMAL CO	NTROL	Revised	l Budget	YTD /	Actual	Bu	dget
GL# JOE	3#	Revenue	Expenditure	Revenue	Expenditure	Revenue	Expenditure
		\$	\$	\$	\$	\$	\$
OPERATING EX	<u>XPENDITURE</u>						
2050200	ANIMAL - Employee Costs		109,637		89,840		114,459
2050203	ANIMAL - Uniforms		500		149		500
2050204	ANIMAL - Training & Development		3,000		-		2,000
2050207	ANIMAL - Protective Clothing		-		186		-
2050208	ANIMAL - Other Employee Expenses		3,883		3,107		4,044
2050210	ANIMAL - Motor Vehicle Expenses		10,000		13,034		13,000
2050215	ANIMAL - Printing and Stationery		500		-		-
2050221	ANIMAL - Information Technology		-		116		-
2050286	ANIMAL - Expensed Minor Asset Purchases		1,000		809		1,000
2050287	ANIMAL - Other Expenses		3,000		1,394		3,000
2050288	ANIMAL - Animal Pound Operations		2,000		-		2,000
2050289	ANIMAL - Animal Pound Maintenance		1,000		657		1,000
2050291	ANIMAL - Loss on Disposal of Assets		3,415		-		´-
2050292	ANIMAL - Depreciation		1,759		3,114		3,114
2050299	ANIMAL - Administration Allocated		24,298		26,769		31,767
OPERATING R	EVENUE						
3050220	ANIMAL - Pound Fees	2,000		1,556		2,000	
3050221	ANIMAL - Animal Registration Fees	18,000		14,306		15,000	
3050240	ANIMAL - Fines & Penalties	1,500		200		500	
3050290	ANIMAL - Profit on Disposal of Assets	-		-		1,331	
SUB-TOTAL		21,500	163,992	16,063	139,174	18,831	175,884
		,	, , , , ,	.,	,		.,
CAPITAL EXPE	NDITURE						
4050230	ANIMAL - Plant & Equipment (Capital)		45,000		47,524		-
CAPITAL REVE	ENUE						
5050250	ANIMAL - Proceeds on Disposal of Assets	17,000		-		17,000	
5050251	ANIMAL - Realisation on Disposal of Assets	(17,000)		-		(17,000)	
SUB-TOTAL		-	45,000	-	47,524	-	-
TOTAL - ANIMA	AL CONTROL	24 500	200 002	46.000	106 600	40 024	475 004
IUIAL - ANIMA	AL CONTROL	21,500	208,992	16,063	186,698	18,831	175,884

SHIRE OF PLANTAGENET SCHEDULE 05 - LAW, ORDER, PUBLIC SAFETY

		202	2/23	202	2/23	2023	3/24
OTHER LAV	V, ORDER & PUBLIC SAFETY	Revised	Budget	YTD /	Actual	Bud	get
GL# JO	B#	Revenue	Expenditure	Revenue	Expenditure	Revenue	Expenditure
		\$	\$	\$	\$	\$	\$
OPERATING E	XPENDITURE						
2050300	OLOPS - Employee Costs		22,167		8,060		23,2
2050311	OLOPS - CCTV Maintenance		5,000		3,312		5,0
2050353	OLOPS - Impounded Vehicle Expenses		1,000		2,212		2,0
2050354	OLOPS - Fines Enforcement Charges		1,000		1,009		1,0
2050386	OLOPS - Expensed Minor Asset Purchases		3,000		1,800		2,0
2050387	OLOPS - Other Expenses		2,000		1,926		2,0
2050392	OLOPS - Depreciation		22,729		21,797		21,7
2050399	OLOPS - Administration Allocated		7,871		8,671		10,0
OPERATING R	REVENUE						
3050320	OLOPS - Fees & Charges	500		809		500	
SUB-TOTAL		500	64,766	809	48,787	500	67,0
CAPITAL EXPI	ENDITURE						
4050330	OLOPS - Plant & Equipment (Capital)		-		25,256		
CAPITAL REV	ENUE						
SUB-TOTAL		-	-	•	25,256	-	
	ER LAW, ORDER & PUBLIC SAFETY	500	64.766	809	74,043	500	67,

SHIRE OF PLANTAGENET SCHEDULE 05 - LAW, ORDER, PUBLIC SAFETY

		202	2/23	20	022/23	2023	3/24
EMERGENC	Y SERVICES LEVY - BUSH FIRE BRIGADE	Revised	Revised Budget YTD Actual Bu Revenue Expenditure \$ \$ \$ \$ \$ \$ \$ \$ \$	Bud	get		
GL# JO	B#	Revenue \$			•		Expenditur \$
OPERATING E	<u>XPENDITURE</u>	·			·	•	
2050507	ESL BFB - L5 Clothing & Accessories		20,000		28,243		25,00
2050530	ESL BFB - L8 Insurance Expenses		92,109		82,542		82,00
2050565	ESL BFB - L2 Maintenance Plant & Equipment		8,000		2,208		2,00
2050566	ESL BFB - L3 Maintenance Vehicles/Trailers/Boats		60,000		89,135		65,47
2050569	ESL BFB - L9 Plant & Equipment \$1,500 to \$5,000 per item		1,362		8,861		8,00
2050586	ESL BFB - L1 Plant & Equipment < \$1,500 per item		2,000		5,284		5,00
2050587	ESL BFB - L7 Other Goods and Services		10,000		3,161		3,00
2050588	ESL BFB - L6 Utilities, Rates & Taxes		7,000		6,900		6,00
2050589	ESL BFB - L4 Maintenance Land & Buildings		8,000		12,804		12,00
OPERATING R	<u>EVENUE</u>						
3050500	ESL BFB - Contribution	-		7,146		-	
3050502	ESL BFB - Admin Fee/Commission	4,000		4,000		4,000	
3050510	ESL BFB - Operating Grant	208,171		232,150		208,471	
3050515	ESL BFB - Capital Grant	7,000		-		7,000	
SUB-TOTAL		219,171	208,471	243,296	239,136	219,471	208,47
CAPITAL EXP	<u>ENDITURE</u>						
4050514	ESL BFB - Buildings Non Specialised (Capital) Jobs						
	08A New Rocky Gully Bfb Shed		-		-		772,50
BC2	10A New Woogenellup Bfb Shed		-		-		772,50
4050530	ESL BFB - Plant & Equipment (Capital)		7,000		-		7,00
CAPITAL REVI	<u>ENUE</u>						
5050555	ESL BFB - New Loan Borrowings	-		-		1,500,000	
SUB-TOTAL		-	7,000	-	-	1,500,000	1,552,00
TOTAL - EMER	RGENCY SERVICES LEVY - BUSH FIRE BRIGADE	219,171	215,471	243,296	239,136	1,719,471	1,760,4

SHIRE OF PLANTAGENET SCHEDULE 05 - LAW, ORDER, PUBLIC SAFETY Budget for Period Ended 30 June 2024

		202	2/23	202	2/23	202	23/24
EMERGENCY SER	VICES LEVY - STATE EMERGENCY SERVICES	Revised	d Budget	YTD /	Actual	tual Budg	dget
GL# JOB#		Revenue	Expenditure	Revenue	Expenditure	Revenue	Expenditure
		\$	\$	\$	\$	\$	\$
OPERATING EXPENDI	<u>TURE</u>						
2050630 ESI	SES - L8 Insurances		4,000		2,987		3,000
2050665 ESI	SES - L2 Maintenance Plant & Equipment		3,000		2,133		2,000
2050666 ESI	SES - L3 Maintenance Vehicles/Trailers/Boats		2,000		1,020		1,000
2050669 ESI	SES - L9 Plant & Equipment \$1,500 to \$5,000 per item		13,897		9,209		9,000
2050686 ESI	SES - L1 Plant & Equipment <\$1,500 per item		1,000		517		1,000
2050687 ESI	_ SES - L7 Other Goods and Services		-		6,567		5,897
2050688 ESI	SES - L6 Utilities, Rates & Taxes		-		589		500
2050689 ESI	_ SES - L4 Maintenance Land & Buildings		-		1,295		1,50
OPERATING REVENU	-						
	_ SES - Operating Grant	21,973		27,886			
3050615 ESI	_ SES - Capital Grant	286,350		-		286,350	
SUB-TOTAL		308,323	23,897	27,886	24,318	310,247	23,89
CAPITAL EXPENDITUI	RE						
4050612 ESI	SES - Buildings Specialised (Capital)		286,350		-		286,35
CAPITAL REVENUE							
SUB-TOTAL		-	286,350	-	-	-	286,35
TOTAL FMEDO-::0:	ACEDINATA LENY ATATE EMPROPHISMA AFRICA	000 000	040.04=	07.000	04010	040.04=	040.0
IUIAL - EMERGENCY	SERVICES LEVY - STATE EMERGENCY SERVICES	308,323	310,247	27,886	24,318	310,247	310,24

SHIRE OF PLANTAGENET SCHEDULE 07 - HEALTH

		202	2/23	20	22/23	20	23/24
PREVENTA	TIVE SERVICES - INSPECTION/ADMIN	Revised	l Budget	YTD	Actual	Вι	ıdget
GL# JO	B#	Revenue \$	Expenditure \$	Revenue \$	Expenditure \$	Revenue \$	Expenditure \$
OPERATING E	XPENDITURE					· ·	
2070400	HEALTH - Employee Costs		119,821		91,851		133,000
2070404	HEALTH - Training & Development		2,000		-		2,000
2070408	HEALTH - Other Employee Expenses		3,357		2,394		3,740
2070409	HEALTH - Travel & Accommodation		1,000		-		1,000
2070412	HEALTH - Analytical Expenses		1,500		-		1,500
2070440	HEALTH - Advertising & Promotion		500		-		500
2070450	HEALTH - Contract Services		-		68,873		80,500
2070452	HEALTH - Consultants		1,000		-		-
2070487	HEALTH - Other Expenses		4,000		1,213		2,00
2070499	HEALTH - Administration Allocated		44,635		49,172		43,63
OPERATING R	EVENUE						
3070420	HEALTH - Health Regulatory Fees & Charges	16,000		24,007		22,000	
3070421	HEALTH - Health Regulatory Licenses	-		288		-	
3070422	HEALTH - Health Officer Services Charged Out	5,000		3,435		-	
3070440	HEALTH - Health Regulatory Fines & Penalties	-		3,011		-	
SUB-TOTAL		21,000	177,813	30,742	213,502	22,000	267,88
CAPITAL EXP	<u>ENDITURE</u>						
CAPITAL REV	<u>ENUE</u>						
SUB-TOTAL		-	-		-		-
TOTAL - PREV	ENTATIVE SERVICES - INSPECTION/ADMIN	21.000	177,813	30,742	213,502	22,000	267,88

SHIRE OF PLANTAGENET SCHEDULE 07 - HEALTH Budget for Period Ended 30 June 2024

		2022/23		202	2/23	202	3/24
PREVENTATIVE SERVICES - OTHER	Rev	rised Budget		YTD A	Actual	Bu	dget
GL# JOB#	Revenu \$	e Expendi	ture Re	evenue \$	Expenditure	Revenue \$	Expenditure
OPERATING EXPENDITURE	Þ	•		3	Þ	ð	Þ
	obs						
W300 Dr Christopher Bourke Medical Centre	ODS	5	.000		3,382		5.000
2070670 PREV OTH - Loan 97 Interest Repayments			,024		6,318		3,526
	obs	'	,021		0,010		0,020
BO300 Dr Christopher Bourke Medical Centre - Building Operations		4	.500		4,353		4,500
BO301 Kendenup First Responders - Shed - Building Operations			100		87		100
1 1 0 1	obs						
BM300 Dr Christopher Bourke Medical Centre - Building Maintenance		12	,000		1,387		2,000
BM301 Kendenup First Responders - Shed - Building Maintenance			-		-		-
2070692 PREV OTH - Depreciation		39	,802		37,787		37,787
2070699 PREV OTH - Administration Allocated		10	,683		11,768		12,720
OPERATING REVENUE							
3070620 PREV OTH - Fees & Charges	109,	020		116,169		36,000	
SUB-TOTAL	109,	020 76	,109	116,169	65,082	36,000	65,633
CAPITAL EXPENDITURE							
4070612 PREV OTH - Buildings Specialised (Capital)	obs						
BC300 Dr Christopher Bourke Medical Centre - Building (Capital)			-		-		-
· · · · · · · · · · · · · · · · · · ·	obs						
4070681 PREV OTH - Transfers to Reserve			,020		-		36,000
4070682 PREV OTH - Loan 97 Principal Repayments		40	,718		40,717		41,216
CAPITAL REVENUE							
SUB-TOTAL		- 149	,738	•	40,717		77,216
TOTAL - PREVENTATIVE SERVICES - OTHER	109,	020 225	,847	116,169	105,799	36,000	142,848
The state of the s	100,		,	,100	.00,100	00,000	.42,040

	202	22/23	202	2/23	202	23/24
OTHER EDUCATION	Revise	d Budget	YTD .	Actual	Budget	
GL# JOB#	Revenue \$	Expenditure \$	Revenue \$	Expenditure \$	Revenue \$	Expenditure \$
OPERATING EXPENDITURE	· ·					
2080287 OTHER ED - Other Expenses		20,160		19,177		23,501
2080292 OTHER ED - Depreciation		4,553		4,516		4,516
2080299 OTHER ED - Administration Allocated		1,145		1,260		1,792
OPERATING REVENUE						
3080220 OTHER ED - Fees & Charges	25,200		26,246		29,376	
SUB-TOTAL	25,200	25,858	26,246	24,953	29,376	29,809
CAPITAL EXPENDITURE						
CAPITAL REVENUE						
SUB-TOTAL	-	-	-	-	•	•
TOTAL - OTHER EDUCATION	25,200	25,858	26,246	24,953	29,376	29,809

			20:	22/23	20	22/23	202	23/24
CARE OF	FAMILIES AND CHILDREN		Revise	d Budget	udget YTD		Bu	dget
GL#	JOB#		Revenue \$	Expenditure \$	Revenue \$	Expenditure \$	Revenue \$	Expenditure \$
OPERATIN	<u>G EXPENDITURE</u>		•	·	· ·		·	
2080365	FAMILIES - Maintenance/Operations	Jobs						
	W400 Mount Barker Child Care Centre			-		-		_
2080388	FAMILIES - Building Operations	Jobs						
	BO400 Mount Barker Child Care Centre - Building Operations			1,500		1,689		2,000
2080389	FAMILIES - Building Maintenance	Jobs						
	BM400 Mount Barker Child Care Centre - Building Maintenance			1,000		4,284		11,000
2080392	FAMILIES - Depreciation			18,015		17,868		17,868
2080399	FAMILIES - Administration Allocated			5,500		6,060		9,13
OPERATIN	<u>G REVENUE</u>							
SUB-TOTA	L			26,015	-	29,901	•	40,00
CAPITAL E	XPENDITURE							
CAPITAL R	EVENUE							
SUB-TOTA	L			-		-		-
	ARE OF FAMILIES AND CHILDREN	-		26,015		29,901		40,00

		202	2/23	202	2/23	202	23/24
AGED & DISABLED - OTHER		Revised	Budget	YTD /	Actual	Bu	dget
GL# JOB#		Revenue \$	Expenditure \$	Revenue \$	Expenditure \$	Revenue \$	Expenditure \$
OPERATING EXPENDITURE						·	
2080653 AGED OTHER - Events	Jobs						
AGED000 Aged Programs - General Expenditure			6,000		3,924		6,000
GEAGED01 Grant Expenditure - Senior'S Week (Council On The Aging)			850		842		-
2080670 AGED OTHER - Loan 96 Interest Repayments			5,606		6,552		4,922
2080699 AGED OTHER - Administration Allocated			28,977		31,923		38,635
OPERATING REVENUE							
3080610 AGED OTHER - Grant Funding	Jobs						
GIAGED01 Grant Income - Senior'S Week (Council On The Aging)		850		850		_	
3080630 AGED OTHER - Self Supporting Loan Interest Received		5,606		6,241		4,922	
SUB-TOTAL		6,456	41,433	7,091	43,241	4,922	49,55
CAPITAL EXPENDITURE							
4080682 AGED OTHER - Loan 96 Principal Repayments			41,015		40,845		41,698
CAPITAL REVENUE							
5080658 AGED OTHER - Self Supporting Loan Principal Received		41,015		41,015		41,698	
SUB-TOTAL		41,015	41,015	41,015	40,845	41,698	41,69
TOTAL - AGED & DISABLED - OTHER		47,471	82,448	48.106	84.086	46.621	91,25

			20	22/23	202	2/23	20	023/24
OTHER WE	ELFARE		Revise	d Budget	YTD	Actual	В	udget
GL#	JOB#		Revenue	Expenditure	Revenue	Expenditure	Revenue	Expenditure
			\$	\$	\$	\$	\$	\$
OPERATING	<u>EXPENDITURE</u>							
2080711	WELFARE - Disability Access Inclusion Plan (DAIP)			5,000		-		5,000
2080712	WELFARE - Youth Services			15,000		11,201		15,000
2080752	WELFARE - Consultants			40,000		41,219		10,000
2080746	WELFARE - Projects, Programs & Activities	Jobs						-
	WELF00 Welfare - Projects (Shire Funded)			2,000		_		2,000
(GEWELF01 Grant Expenditure - International Day Of People With Disability 2022			_		957		-
2080788	WELFARE - Building Operations	Jobs						
	BO401 Men'S Shed Buildings - Building Operations			1,000		1,205		1,500
2080789	WELFARE - Building Maintenance	Jobs						
	BM401 Men'S Shed Buildings - Building Maintenance			500		185		500
2080792	WELFARE - Depreciation			11,896		11,799		11,799
2080799	WELFARE - Administration Allocated			30,538		33,644		40,687
OPERATING	REVENUE							
	GIWELF01 Grant Income - International Day Of People With Disability 202		-		957		-	
SUB-TOTAL				105,934	957	100,210	-	86,486
CAPITAL EXI	PENDITURE							
CAPITAL RE	VENILE							
MATHAL KE	<u>YENOL</u>							
SUB-TOTAL				-	-	-		-
TOTAL - OTH	HER WELFARE			105,934	957	100,210	-	86,486

SHIRE OF PLANTAGENET SCHEDULE 09 - HOUSING Budget for Period Ended 30 June 2024

	Revised Revenue \$	Budget Expenditure	YTD Revenue \$	Actual Expenditure	Bu Revenue	dget Expenditure
		• .		·	Revenue	Expenditure
	\$	\$	¢			
			Ψ	\$	\$	\$
intenance/Operations Jobs						
Mount Barker - Ceo House Grounds		15,000		17,726		15,000
Mount Barker - Staff House Grounds		2,000		501		1,000
House Grounds		2,000		3,539		2,000
Iding Operations Jobs						
Mount Barker - Ceo House - Building Operations		7,000		7,396		10,000
Mount Barker - Staff House - Building Operations		1,500		1,486		2,000
House - Building Operations		1,500		1,197		1,500
Iding Maintenance Jobs		,,,,,		, ,		,,,,,
Mount Barker - Ceo House - Building Maintenance		10,000		3,185		2,000
Mount Barker - Staff House - Building Maintenance		1.000		175		10.000
House - Building Maintenance		5,000		4,799		10,000
preciation		37,409		37,103		37,103
		,		, ,		(35,500)
ministration Allocated		· · /		,		10,254
				.,		,
ff Rental Reimbursements	19,200		14,907		13,000	
	19,200	62,682	14,907	65,800	13,000	65,357
nd (Subdivision - Martin Street)		150,000		2,454		147,546
,				.		
	-	150,000	-	2,454	•	147,546
ıt	ff Housing Costs Recovered ninistration Allocated ff Rental Reimbursements	ff Housing Costs Recovered ninistration Allocated ff Rental Reimbursements 19,200 19,200	ff Housing Costs Recovered ninistration Allocated (26,000) 6,273 ff Rental Reimbursements 19,200 19,200 62,682	ff Housing Costs Recovered ninistration Allocated (26,000) 6,273 ff Rental Reimbursements 19,200 14,907 19,200 62,682 14,907	ff Housing Costs Recovered ninistration Allocated (26,000) (18,217) (6,910) ff Rental Reimbursements 19,200 14,907 19,200 62,682 14,907 65,800	ff Housing Costs Recovered ninistration Allocated (26,000) (18,217) (6,910) ff Rental Reimbursements 19,200 14,907 13,000 19,200 62,682 14,907 65,800 13,000 d (Subdivision - Martin Street) 150,000 2,454

SHIRE OF PLANTAGENET SCHEDULE 10 - COMMUNITY AMENITIES

Revenue \$ \$ \$ \$ \$ \$ \$ \$ \$ \$ \$ \$ \$ \$ \$ \$ \$ \$ \$	Revenue S	SANITATION - (GL # JOB #	OFNEDAL		2022/23		2/23		23/24
\$ \$ \$ \$ \$ \$ \$ \$ \$ \$ \$ \$ \$ \$ \$ \$ \$ \$ \$	\$ \$ \$ \$ \$ \$ \$ \$ \$ \$ \$ \$ \$ \$ \$ \$ \$ \$ \$	GL# JOB#		Revis	sed Budget	YTD	Actual	Bu	dget
Employee Costs Informs Irraining & Development Protective Clothing Other Employee Expenses Irravel & Accommodation Vaste Collection Vaste Collection Vaste Collection Vaste Disposal Vaste Recycling Printing and Stationery Seneral Tip Maintenance Purchase of Bins (Sulo and Other) Communication Expenses Consultants Maintenance/Operations Valor Fattion Jup Transfer Station Sullding Operations Valor Respenses Valor Station Buildings - Building Operations Sullding Maintenance Varpansfer Station Buildings - Building Maintenance Varpansfer Station Buildings - Building Maintenance Valor Transfer Station Buildings - Building Maintenance Valor Transfer Station Buildings - Building Operations Valor	221,644 258,713 500						•	Revenue \$	Expenditure \$
Employee Costs Juliforms Fraining & Development Fraining & Development Protective Clothing Pother Employee Expenses Fravel & Accommodation Vaste Collection Vaste Collection Vaste Disposal Vaste Recycling Printing and Stationery Purchase of Bins (Sulo and Other) Communication Expenses John Indianance Purchase of Bins (Sulo and Other) Communication Expenses John Indianance/Operations Maintenance/Operations Maintenance/Operations Maintenance/Operations July Transfer Station Sully Tip Site Suliding Operations Road Refuse Disposal Facility Buildings - Building Operations Use Transfer Station Buildings - Building Operations Sully Transfer Station Buildings - Building Maintenance Sullding Maintenance Road Refuse Disposal Facility Buildings - Building Maintenance Sully Transfer Station Buildings - Building Maintenance	Soo	OPERATING EXPE	NDITURE		Ψ	Ψ	Ψ	Ψ	Ψ
Juliforms 500 Training & Development 2,000 Protective Clothing 2,000 Dither Employee Expenses 6,464 Travel & Accommodation 1,000 Waste Collection 96,718 Waste Disposal - Parinting and Stationery 2,000 Pointing and Stationery 2,000 Pointing and Stationery 2,000 Pointing and Stationery 3,000 Pointing Alexander 3,000 Pointing Alexander 3,000 Pointing Alexander 3,000 Pointing First 4,000	Soo	2100100	SAN - Employee Costs		221.644		258.713		266,47
Training & Development Protective Clothing Protective Clothing 2,000 Protective Clothing 2,000 Protective Clothing 2,000 Protective Clothing 2,000 Protective Clothing 3,000 Protective Cloed Sexpenses 5,404 Protective Cloed Sexpenses 6,464 Fravel & Accommodation Protective Cloed Sexpenses 5,400 Protective Cloed Sexpenses 6,464 Fravel & Accommodation Protective Cloed Sexpenses 7,1000 Protective Cloed Sexpenses 8,148,390 Protective Cloed Sexpenses 9,148,390 Protective Cloed Sexpenses 1,500 Pro	2,000 273 2,000 501 6,464 4,300 1,000 - 96,718 83,662 - 46 148,390 145,591 2,000 1,225 3,000 34,856 - 250 1,500 4,495 80,000 74,414 Jobs 190,000 164,530 12,000 6,806 40,000 39,378 15,000 10,217 10,000 8,727 - 1,300 4,000 1,196 Jobs 1,000 2,185 1,000 2,185 1,000 2,185 1,000 2,185 1,000 2,185 1,000 30	2100103	SAN - Uniforms		, .		, ,		50
Protective Clothing Other Employee Expenses Cravel & Accommodation Waste Collection Waste Collection Waste Disposal Printing and Stationery General Tip Maintenance Purchase of Birs (Sulo and Other) Communication Expenses Consultants Maintenance/Operations Road Refuse Site Ilup Transfer Station Gully Tip Site Sulding Operations Sulding Suldings - Building Operations Sulding Maintenance Sulding Maintenance Sulding Maintenance Sulding Sation Buildings - Building Maintenance Sulding Maintenance Suldings - Building Maintenance Sulding Transfer Station Buildings - Building Maintenance Sulding Maintenance Sulding Sation Buildings - Building Maintenance Sulding Transfer Station Buildings - Building Maintenance Sulding Maintenance	2,000 501 6,464 4,300 1,000 - 96,718 83,662 - 46 148,390 145,591 2,000 34,856 - 250 1,500 4,495 80,000 74,414 Jobs 190,000 164,530 12,000 6,806 40,000 39,378 15,000 10,217 10,000 8,727 - 1,300 4,000 1,196 Jobs 100 255 perations 100 223 perations 100 223 perations 100 30 Jobs Jobs Jobs	2100104					_		2,00
Other Employee Expenses Travel & Accommodation Vaste Collection Vaste Collection Vaste Disposal Vaste Recycling Printing and Stationery Seneral Tip Maintenance Purchase of Bins (Sulo and Other) Communication Expenses Consultants Consultants Vasie Refuse Site Variet Refuse Site Variet Station Variet Statio	6,464	2100107	• .		, ,				2,00
Travel & Accommodation Waste Collection Waste Disposal Vaste Recycling Printing and Stationery General Tip Maintenance Purchase of Bins (Sulo and Other) Communication Expenses Consultants Alaintenance/Operations Road Refuse Site Ilup Transfer Station Jurup Transfer Station Suilding Operations Waste Disposal Facility Buildings - Building Operations Jobs Road Refuse Disposal Facility Buildings - Building Maintenance Sully Transfer Station Buildings - Building Maintenance Sully Transfer Station Buildings - Building Maintenance Surp Transfer Station Buildings - Building Maintenance Sully Transfer Station Buildings - Building Maintenance	1,000 -	2100107	•		, ,				4,38
Waste Collection Waste Disposal Waste Recycling Waste Recycling Printing and Stationery Seneral Tip Maintenance Purchase of Bins (Sulo and Other) Communication Expenses Consultants Maintenance/Operations Maintenance/Operations Waste Refuse Site Usp Transfer Station Sully Tip Site Expenses Suliding Operations Wailing Operations Wailing Operations Wailing Operations Suliding Se Building Operations Suliding Maintenance Suliding Maintenance Road Refuse Disposal Facility Buildings - Building Maintenance Suliding Maintenance Suliding Maintenance Suliding Se Building Maintenance Suliding Maintenance Sulidings - Building Maintenance Suliding Transfer Station Buildings - Building Maintenance Sully Transfer Station Buildings - Building Maintenance	96,718	2100100					4,000		1,00
Vaste Disposal Vaste Recycling Vaste Recycling 148,390 Printing and Stationery 2,000 General Tip Maintenance Purchase of Bins (Sulo and Other) Communication Expenses 1,500 Consultants 8,000 Maintenance/Operations 9,000 Maintenance/Operations 12,000 Multip Transfer Station 12,000 Multip Transfer Station 15,000	148,390	2100103	SAN - Waste Collection				83 662		88,68
Waste Recycling Printing and Stationery Seneral Tip Maintenance Purchase of Bins (Sulo and Other) Communication Expenses Consultants Maintenance/Operations Road Refuse Site Ilup Transfer Station Jobs Wilding Operations Wilding Operations Wilding Operations Wilding Operations Jobs Wilding Operations Wilding Operations Wilding Operations Wilding Operations Wilding Transfer Station Buildings - Building Operations Wilding Transfer Station Buildings - Building Operations Wilding Maintenance Wildin	148,390	2100111	SAN - Waste Disposal		'		· '		-
Printing and Stationery Seneral Tip Maintenance Purchase of Bins (Sulo and Other) Communication Expenses Consultants Asintenance/Operations Road Refuse Site Ilup Transfer Station Jury Fefuse Site Ilup Transfer Station Jury Fefuse Site Ilup Transfer Station Jup Refuse Site Ilup Transfer Station Jup Refuse Site Ilup Transfer Station Jup Refuse Site July Tip Site Sulding Operations Jobs Road Refuse Disposal Facility Buildings - Building Operations Jup Transfer Station Buildings - Building Maintenance Jobs Road Refuse Disposal Facility Buildings - Building Maintenance Jup Transfer Station Buildings - Building Maintenance	2,000	2100112	- Programme and the second sec						154,32
Seneral Tip Maintenance Purchase of Bins (Sulo and Other) Communication Expenses Consultants Maintenance/Operations Maintenance/Operations Maintenance/Operations Maintenance/Operations Maintenance/Operations Maintenance/Operations Maintenance/Operations Mode Refuse Site I190,000 Ilup Transfer Station Ilup Transfer Station Ilup Transfer Station Gully Tip Site Suilding Operations Mode Refuse Disposal Facility Buildings - Building Operations Ilup Transfer Station Buildings - Building Maintenance	3,000 34,856 - 250 1,500 4,495 80,000 74,414	2100115					,		2,00
Purchase of Bins (Sulo and Other) Communication Expenses Consultants Maintenance/Operations Maintenance/Operations Maintenance/Operations Maintenance/Operations Maintenance/Operations Maintenance/Operations Maintenance Site Up Transfer Station Up Refuse Site Up Transfer Station Up Refuse Site Up Transfer Station Buildings - Building Operations Up Transfer Station Buildings - Building Maintenance	Jobs 190,000 164,530 190,000 6,806 40,000 39,378 15,000 10,217 10,000 8,727 - 1,300 4,000 1,196 Jobs Jobs	2100117	,				, ,		36,93
Communication Expenses Consultants Consultants Consultants Consultants Road Refuse Site In 190,000 Illup Transfer Station Illup Transfer Station Sullding Perfuses Suilding Operations Suilding Maintenance Suilding Maintenance Suilding Maintenance Suilding Maintenance Suildings - Building Maintenance Suildings - Building Maintenance Suildings - Suilding Maintenance Suilding Fauston Buildings - Suilding Maintenance	1,500	2100117							50,93
Consultants Maintenance/Operations Maintenance/Operations Maintenance/Operations Maintenance/Operations Road Refuse Site Ilup Transfer Station Jup Refuse Site Adoption Jup Farisfer Station Sully Tip Site Expensed Minor Asset Purchases Other Expenses Which Expenses Whiding Operations Road Refuse Disposal Facility Buildings - Building Operations Jup Transfer Station Buildings - Building Maintenance Jobs Road Refuse Disposal Facility Buildings - Building Maintenance Jobs Road Refuse Disposal Facility Buildings - Building Maintenance Jobs Road Refuse Disposal Facility Buildings - Building Maintenance Jobs Road Refuse Disposal Facility Buildings - Building Maintenance Jobs Jobs Road Refuse Disposal Facility Buildings - Building Maintenance Jobs Jobs Road Refuse Disposal Facility Buildings - Building Maintenance Jobs Jobs Road Refuse Disposal Facility Buildings - Building Maintenance Jobs Jobs Road Refuse Disposal Facility Buildings - Building Maintenance Jobs Jobs Road Refuse Disposal Facility Buildings - Building Maintenance Jobs Jobs Road Refuse Disposal Facility Buildings - Building Maintenance Jobs Jobs Road Refuse Disposal Facility Buildings - Building Maintenance Jobs Jobs Road Refuse Disposal Facility Buildings - Building Maintenance Jobs Jobs Road Refuse Disposal Facility Buildings - Building Maintenance Jobs Jobs Road Refuse Disposal Facility Buildings - Building Maintenance Jobs Jobs Road Refuse Disposal Facility Buildings - Building Maintenance Jobs Jobs Road Refuse Disposal Facility Buildings - Building Maintenance Jobs Jobs Road Refuse Disposal Facility Buildings - Building Maintenance Jobs Jobs Road Refuse Disposal Facility Buildings - Building Maintenance Job	Solution	2100110	,						1,50
Maintenance/Operations Road Refuse Site Ilup Transfer Station Iury Pransfer Station Buildings - Building Operations Iury Pransfer Station Buildings - Building Maintenance	Jobs 190,000 164,530 12,000 6,806 40,000 39,378 15,000 10,217 10,000 8,727 - 1,300 4,000 1,196 Jobs Jobs		•				· '		,
Road Refuse Site 190,000 lup Transfer Station 12,000 lup Refuse Site 40,000 lurup Transfer Station 15,000 surp Transfer Station 15,000 surp Transfer Station 15,000 surp Transfer Station 15,000 surp Transfer Station 15,000 lup Transfer Station 15,000 lup Transfer Station Suilding Operations Independent Ind	190,000	2100152	SAN - Consultants		80,000		74,414		93,33
llup Transfer Station aup Refuse Site aurup Transfer Station Sully Trip Site Expensed Minor Asset Purchases Other Expenses Building Operations Road Refuse Disposal Facility Buildings - Building Oper Ilup Transfer Station Buildings - Building Operations aurup Transfer Station Buildings - Building Operations aurup Transfer Station Buildings - Building Operations Sullding Maintenance Road Refuse Disposal Facility Building Operations aurup Transfer Station Buildings - Building Operations Jobs Road Refuse Disposal Facility Building Operations Jobs Building Maintenance Suilding Maintenance aurup Transfer Station Buildings - Building Maintenance aurup Transfer Station Buildings - Building Maintenance aurup Transfer Station Buildings - Building Maintenance Soully Transfer Station Buildings - Building Maintenance	12,000 6,806 40,000 39,378 15,000 10,217 10,000 8,727 -	2100165	•	obs	400.000		404 500		400.40
trup Refuse Site trup Transfer Station Gully Tip Site trup Transfer Station Gully Tip Site trup Transfer Station Gully Tip Site trup Transfer Station Street Sepanses Road Refuse Disposal Facility Buildings - Building Oper Ilup Transfer Station Buildings - Building Operations trup Transfer Station Buildings - Building Operations trup Transfer Station Buildings - Building Operations trup Transfer Station Buildings - Building Operations Gully Transfer Station Buildings - Building Operations trup Transfer Station Buildings - Building Operations Unup Transfer Station Buildings - Building Operations Unup Transfer Station Buildings - Building Maintenance Tool Transfer Station Buildings - Building Maintenance Unup Transfer Station Buildings - Building Maintenance Sully Transfer Station Buildings - Building Maintenance	40,000 39,378 15,000 10,217 10,000 8,727 -								169,46
urup Transfer Station Gully Tip Site Expensed Minor Asset Purchases	15,000 10,217 10,000 8,727 -		· · · · · · · · · · · · · · · · · · ·						7,01
Sully Tip Site Expensed Minor Asset Purchases - Other Expenses Suilding Operations Suilding Operations Sullding Operations Sullding Operations Sullding Station Buildings - Building Operations Surp Transfer Station Buildings - Building Operations Sullding Maintenance Sullding Maintenance Sullding Maintenance Sup Transfer Station Buildings - Building Maintenance	10,000 8,727 - 1,300 4,000 1,196 1		Kendenup Refuse Site						40,55
Expensed Minor Asset Purchases Other Expenses A,000 Suilding Operations Road Refuse Disposal Facility Buildings - Building Oper Ilup Transfer Station Buildings - Building Operations Iup Transfer Station Buildings - Building Operations Iup Transfer Station Buildings - Building Operations Iup Transfer Station Buildings - Building Operations Suilding Maintenance Road Refuse Disposal Facility Buildings - Building Maintenance Iup Transfer Station Buildings - Building Maintenance	1,300		Porongurup Transfer Station						10,52
Other Expenses Building Operations Road Refuse Disposal Facility Buildings - Building Oper Ilup Transfer Station Buildings - Building Operations Inup Transfer Station Buildings - Building Operations Building Maintenance Ilup Transfer Station Buildings - Building Maintenance Ilup Transfer Station Buildings - Building Maintenance Inup Transfer Station Buildings - Building Maintenance	4,000		Rocky Gully Tip Site		10,000				8,98
Building Operations Road Refuse Disposal Facility Buildings - Building Operations Road Refuse Disposal Facility Buildings - Building Operations Road Refuse Station Buildings - Building Operations Road Refuse Station Buildings - Building Operations Road Refuse Disposal Facility Building Operations Road Refuse Disposal Facility Buildings - Building Maintenance Soulty Transfer Station Buildings - Building Maintenance Soulty Transfer Station Buildings - Building Maintenance Soulty Transfer Station Buildings - Building Maintenance	Jobs Luilding Oper 1,000 2,185 255 2	2100186	SAN - Expensed Minor Asset Purchases		-		· '		2,00
Road Refuse Disposal Facility Buildings - Building Oper Ilup Transfer Station Buildings - Building Operations Ilup Transfer Station Buildings - Building Operations Inup Building Maintenance Ilup Transfer Station Buildings - Building Maintenance Ilup Transfer Station Buildings - Building Maintenance Inup Transfer Station Buildings - Building Maintenance	duilding Oper berations 1,000 2,185 perations 100 255 perations 100 83 operations 100 223 operations 100 30 Jobs building Maint sintenance 500 - sintenance 500 - laintenance 500 380 daintenance 500 - faintenance 500 -	2100187	SAN - Other Expenses		4,000		1,196		2,50
Ilup Transfer Station Buildings - Building Operations 100 Jup Transfer Station Buildings - Building Operations 100 Jury Transfer Station Buildings - Building Operations 100 Gully Transfer Station Buildings - Building Operations 100 Building Maintenance Jobs Road Refuse Disposal Facility Buildings - Building Maintenance 1,500 Ilup Transfer Station Buildings - Building Maintenance 500 Jury Transfer Station Buildings - Building Maintenance 500	Decations 100 255 Decations 100 83 Decations 100 223 Decations 100 30 Decations 100 30 Decations 1,500 1,766 Decations 1,500 - 1,766 Decations 1,500 - 1,766 Decations 1,500 - 1,766 Decations 1,500 1,766 Decations 1,766	2100188	3 - 1 - 3 - 1	obs					
Transfer Station Buildings - Building Operations urup Transfer Station Buildings - Building Operations 30ully Transfer Station Buildings - Building Operations 30ully Transfer Station Buildings - Building Operations 30ulding Maintenance 40ung Maintenance 40ung Transfer Station Buildings - Building Maintenance 40ung Transfer Station Buildings - Building Maintenance 40urup Transfer Station Buildings - Building Maintenance 50urup Transfer Station Buildings - Building Maintenance	Perations 100 83 100 223 100 223 100		O'Neill Road Refuse Disposal Facility Buildings - Building Oper		1,000		2,185		2,00
urup Transfer Station Buildings - Building Operations 3ully Transfer Station Buildings - Building Operations 3ullding Maintenance 3ully Transfer Station Buildings - Building Maintenance 3ulup Transfer Station Buildings - Building Maintenance 3ulup Transfer Station Buildings - Building Maintenance 3urup Transfer Station Buildings - Building Maintenance 3urup Transfer Station Buildings - Building Maintenance 3ully Transfer Station Buildings - Building Maintenance 3ully Transfer Station Buildings - Building Maintenance 3ully Transfer Station Buildings - Building Maintenance	Departions 100 223 230 245 255	BO501	Kamballup Transfer Station Buildings - Building Operations		100		255		50
Sully Transfer Station Buildings - Building Operations Building Maintenance Road Refuse Disposal Facility Buildings - Building Maintenance Jobs Ilup Transfer Station Buildings - Building Maintenance Jobs Jobs 1,500 Jup Transfer Station Buildings - Building Maintenance Jobs Jobs	Descriptions 100 30 30 30 30 30 30 3	BO502	Kendenup Transfer Station Buildings - Building Operations		100		83		10
Building Maintenance Road Refuse Disposal Facility Buildings - Building Maintenance Ilup Transfer Station Buildings - Building Maintenance sup Transfer Station Buildings - Building Maintenance urup Transfer Station Buildings - Building Maintenance 500 Gully Transfer Station Buildings - Building Maintenance 500 Gully Transfer Station Buildings - Building Maintenance 500	Jobs Lidding Main 1,500 1,766	BO503	Porongurup Transfer Station Buildings - Building Operations		100		223		20
Road Refuse Disposal Facility Buildings - Building Main! 1,500 Ilup Transfer Station Buildings - Building Maintenance 500 sup Transfer Station Buildings - Building Maintenance 500 urup Transfer Station Buildings - Building Maintenance 500 Gully Transfer Station Buildings - Building Maintenance 500	duilding Main' 1,500 1,766 sintenance 500 - intenance 500 - laintenance 500 380 daintenance 500 - 50,016 26,547	BO504	Rocky Gully Transfer Station Buildings - Building Operations		100		30		10
Ilup Transfer Station Buildings - Building Maintenance 500 sup Transfer Station Buildings - Building Maintenance 500 urup Transfer Station Buildings - Building Maintenance 500 Gully Transfer Station Buildings - Building Maintenance 500	Sintenance S00 Comparison	2100189	SAN - Building Maintenance J	obs					
tup Transfer Station Buildings - Building Maintenance 500 urup Transfer Station Buildings - Building Maintenance 500 Gully Transfer Station Buildings - Building Maintenance 500	intenance 500 - laintenance 500 380 faintenance 500 - 50,016 26,547	BM500	O'Neill Road Refuse Disposal Facility Buildings - Building Main		1,500		1,766		1,50
urup Transfer Station Buildings - Building Maintenance 500 Gully Transfer Station Buildings - Building Maintenance 500	Iaintenance 500 380 Aaintenance 500 - 50,016 26,547	BM501	Kamballup Transfer Station Buildings - Building Maintenance		500		_		50
Gully Transfer Station Buildings - Building Maintenance 500	Maintenance 500 - 50,016 26,547	BM502	Kendenup Transfer Station Buildings - Building Maintenance		500		_		50
	50,016 26,547	BM503	Porongurup Transfer Station Buildings - Building Maintenance		500		380		50
Depreciation 50,016		BM504	Rocky Gully Transfer Station Buildings - Building Maintenance		500		-		50
	93,277 102,759	2100192	SAN - Depreciation		50,016		26,547		26,86
		2100199	SAN - Administration Allocated		93,277		102,759		110,58
		OPERATING REVI	-NIIF						
Omestic Refuse Collection Charges 472 680	472.680 475.014		SAN - Domestic Refuse Collection Charges	472 68	30	475 014		509 481	
			SAN - Waste Management Fee	,		,			
	210,200		SAN - Domestic Tipping Fees	210,30				224,010	
, ,	_ 1116		SAN - Other Income	80,00	00	11,517		50,000	
Domestic Tipping Fees -	- 1,116 80,000 11,517	SUB-TOTAL		763,58	30 984,409	697,946	974,860	784,057	1,038,54
Administration A		BM502 BM503	Kendenup Transfer St. Porongurup Transfer St. Rocky Gully Transfer St. SAN - Depreciation SAN - Administration A ENUE SAN - Domestic Refus SAN - Waste Manager SAN - Domestic Tippir	ation Buildings - Building Maintenance Station Buildings - Building Maintenance Station Buildings - Building Maintenance Milocated Le Collection Charges The Collection Charges	ation Buildings - Building Maintenance Station Buildings - Building Maintenance Station Buildings - Building Maintenance Allocated Le Collection Charges	### ation Buildings - Building Maintenance Station Buildings - Building Maintenance 500	### ation Buildings - Building Maintenance Station Buildings - Building Maintenance 500	Company	Addition Buildings - Building Maintenance 500 380 50
vasie wananement EBP 270 400 270 400 27	210,900 210,298		ŭ	210,90	JU			224,576	
, ,	- 1,116	3100135	SAN - Other Income	80,00	00	11,517		50,000	
Domestic Tipping Fees -		SUB-TOTAL		763 58	80 984 409	697 946	974 860	784 057	1 038 54

SHIRE OF PLANTAGENET SCHEDULE 10 - COMMUNITY AMENITIES Budget for Period Ended 30 June 2024

			202	2/23	202	2/23	202	3/24
SANITA	TION - OTHER		Revised	l Budget	YTD A	Actual	Bud	dget
GL#	JOB#		Revenue \$	Expenditure \$	Revenue \$	Expenditure \$	Revenue \$	Expenditure \$
OPERATI	ING EXPENDITURE							
2100211	SAN OTH - Waste Collection			55,000		62,524		64,400
2100265	SAN OTH - Maintenance/Operations	Jobs						
	W520 Mount Barker - Public Bins And Rubbish Pickups			32,000		41,052		42,284
	W521 Kendenup - Public Bins And Rubbish Pickups			1,000		-		500
	W522 Narrikup - Public Bins And Rubbish Pickups			500		277		500
	W524 Rocky Gully - Public Bins And Rubbish Pickups			-		736		1,000
2100287	SAN OTH - Other Expenses			-		15		-
2100292	SAN OTH - Depreciation			3,018		2,993		-
2100299	SAN OTH - Administration Allocated			15,393		16,958		10,953
OPERATI	ING REVENUE							
3100200	SAN OTH - Commercial Collection Charges		139,195		138,710		148,148	
3100220			42,000		28,354		30,000	
3100231	SAN OTH - Commercial Tipping Fees		45,000		78,268		82,181	
SUB-TOT	AL		226,195	106,911	245,332	124,556	260,329	119,63
CAPITAL	EXPENDITURE							
CAPITAL	REVENUE							
SUB-TOT	AL		-	-	-	-		-
TOTAL - S	SANITATION - OTHER		226,195.00	106,910.99	245,331.68	124,555.57	260,329.21	119,636.3

SHIRE OF PLANTAGENET SCHEDULE 10 - COMMUNITY AMENITIES Budget for Period Ended 30 June 2024

		202	2/23	202	2/23	2023/24		
TOWN PLAN	NNING & REGIONAL DEVELOPMENT	Revised	Budget	YTD /	Actual	Bud	dget	
GL# JO	B#	Revenue	Expenditure	Revenue	Expenditure	Revenue	Expenditure	
		\$	\$	\$	\$	\$	\$	
OPERATING E	XPENDITURE							
2100600	PLAN - Employee Costs		113,569		141,079		149,007	
2100604	PLAN - Training & Development		2,000		4,596		2,000	
2100605	PLAN - Recruitment		-		1,675		-	
2100608	PLAN - Other Employee Expenses		3,183		3,182		4,297	
2100610	PLAN - Motor Vehicle Expenses		-		4,405		5,000	
2100640	PLAN - Advertising & Promotion		2,000		302		2,000	
2100641	PLAN - Subscriptions & Memberships		-		799		1,000	
2100652	PLAN - Consultants		30,000		-		30,000	
2100686	PLAN - Expensed Minor Asset Purchases		1,000		-		1,000	
2100687	PLAN - Other Expenses		500		-		500	
2100699	PLAN - Administration Allocated		114,135		125,739		130,122	
OPERATING R	REVENUE							
3100620	PLAN - Planning Application Fees	30,000		30,730		30,000		
3100623	PLAN - Fees & Charges	100		327		300		
3100635	PLAN - Other Income	200		133		200		
SUB-TOTAL		30,300	266,387	31,190	281,777	30,500	324,920	
CAPITAL EXP	<u>ENDITURE</u>							
CAPITAL REV	<u>ENUE</u>							
SUB-TOTAL		-	-		-			
TOTAL - TOWI	N PLANNING & REGIONAL DEVELOPMENT	30,300	266,387	31,190	281,777	30,500	324,92	

SHIRE OF PLANTAGENET SCHEDULE 10 - COMMUNITY AMENITIES Budget for Period Ended 30 June 2024

OTHER COMMUNITY AMENITIES			2/23		2/23		23/24
		Revised	Budget	YTD	Actual	Bu	dget
GL#	JOB#	Revenue \$	Expenditure \$	Revenue \$	Expenditure \$	Revenue \$	Expenditure \$
OPERATING	<u>EXPENDITURE</u>				·		
2100766	COM AMEN - Cemetery Maintenance/Operations Jobs						
	BM505 Mount Barker Cemetery East Buildings - Building Maintenance		1,000		39		1,00
	BM506 Mount Barker Cemetery West Pavilion - Building Maintenance		1,000		20		1,50
	BO505 Mount Barker Cemetery East Buildings - Building Operations		1,000		503		1,00
	BO506 Mount Barker Cemetery West Pavilion - Building Operations		1,500		1,467		1,50
	W505 Mount Barker Cemetery (East)		23,000		22,845		23,00
	W506 Mount Barker Cemetery (West)		60,000		41,317		60,00
	W507 Kendenup Cemetery		20,000		17,339		20,00
	W508 Rocky Gully Cemetery		9,000		6,380		10,00
2100767			3,000		0,300		10,00
2100767	COM AMEN - Other Community Amenity Maintenance Jobs		0.500		0.007		0.50
	W515 Rocky Gully - Muir Hwy Roadside		2,500		2,987		2,50
0400=00	W517 Mount Barker Visitor Centre Dump Point		1,000		390		1,00
2100788	COM AMEN - Public Conveniences Operations Jobs						
	BO509 Shire Administration Office - Public Toilets - Building Operations		7,000		6,636		7,00
	BO510 Kendenup Hall - Toilets - Building Operations		6,000		6,299		6,00
	BO511 Porongurup Hall - Toilets - Building Operations		500		128		50
	BO512 Woogenellup Hall - Toilets - Building Operations		500		275		50
	BO513 Mount Barker Railway Station - Toilet Block - Building Operations		6,000		6,313		7,00
	BO514 Wilson Park - Toilet Block - Building Operations		6,000		6,256		7,00
	BO515 Rocky Gully - Public Toilets (Muir Highway) - Building Operations		7,500		8,735		8,00
	BO516 Rocky Gully Hall Site - Toilets - Building Operations		1,000		0,700		1,00
2100789	COM AMEN - Public Conveniences Maintenance Jobs		1,000		ı		1,00
2100703			1 000		1 474		2.00
	BM509 Shire Administration Office - Public Toilets - Building Maintenance		1,000		1,474		2,00
	BM510 Kendenup Hall - Toilets - Building Maintenance		500		1,825		2,00
	BM511 Porongurup Hall - Toilets - Building Maintenance		2,000		144		2,00
	BM512 Woogenellup Hall - Toilets - Building Maintenance		0		0		1,00
	BM513 Mount Barker Railway Station - Toilet Block - Building Maintenance		500		4,912		4,60
	BM514 Wilson Park - Toilet Block - Building Maintenance		500		2,493		2,50
	BM515 Rocky Gully - Public Toilets (Muir Highway) - Building Maintenance		500		436		1,25
	BM516 Rocky Gully Hall Site - Toilets - Building Maintenance		500		0		50
2100792	COM AMEN - Depreciation		39,553		18,134		19,04
2100799	COM AMEN - Administration Allocated		41,763		46,010		59,48
PERATING	REVENUE						
3100710	COM AMEN - Grants Jobs						
	GI510 Capital Grant - Lrcip - Kendenup Town Hall Toilets	15,043		0		15,043	
3100720	COM AMEN - Cemetery Fees (Burial)	55,000		51,586		55,000	
3100720	OOM AMEN - Outlietery I ees (Bullar)	33,000		31,300		33,000	
SUB-TOTAL		70,043	241,316	51,586	203,356	70,043	252,87
APITAL EXI	PENDITURE_						
4100712	COM AMEN - Buildings Specialised (Capital) Jobs						
	BC515 Rocky Gully - Public Toilets (Muir Highway) - Building (Capital)		0		0		
	BC510 Kendenup Hall - Toilets - Building (Capital)		5,693		5,693		
4100714	COM AMEN - Buildings Non Specialised (Capital) Jobs		5,555		0,000		
4100730	COM AMEN - Plant & Equipment (Capital)		0		0		
4100730	COM AMEN - Traint & Equipment (Capital)		83,000		0		
			03,000		U		
4100790	COM AMEN - Infrastructure Other (Capital) OCEOGRAPHICA Computers (West) Infrastructure Circums		4 400				
	OC506 Mount Barker Cemetery (West) Infrastructure - Signage		1,482		0		
	OC507 Kendenup Cemetery Infrastructure - Signage		6,109		6,109		
	OC509A Shire Administration Office - Electic Vehicle Charger OC640F Bus Shelter - Albany Highway - Kendenup Turnoff		0		0		22,00 20,00
CAPITAL RE	, , , , ,						20,00
	TENOE						
	L						
SUB-TOTAL		0	96,284	0	11,803	0	42,00

SHIRE OF PLANTAGENET SCHEDULE 11 - RECREATION & CULTURE Budget for Period Ended 30 June 2024

		202	2/23		2/23		23/24
PUBLIC HA	ALLS AND CIVIC CENTRES	Revised	Budget	YTD	Actual	Bu	dget
GL#	JOB#	Revenue \$	Expenditure \$	Revenue \$	Expenditure \$	Revenue \$	Expenditur \$
OPERATING	EXPENDITURE	Ψ	Ψ	Ψ	Ψ	Ψ	۳
2110165	HALLS - Maintenance/Operations Jobs						
21.0.00	W600 Plantagenet District Hall Grounds		17,000		15,091		18,00
	W604A Narrikup Hall Grounds		,		1.130		2,50
	W606 Woogenellup Hall Grounds		_		1,379		1,00
	W616 Rocky Gully Hall Site Grounds		_		633		1,0
2110188	HALLS - Town Halls and Public Bldg Operations Jobs		-		000		
2110100	BO600 Plantagenet District Hall - Main Hall (Plantagenet Players) - Building Operations		12,000		13,238		13,0
	BO602 Plantagenet District Hall - Former Hacc Building (Pl News) - Building Operations		1,500		421		1,5
	BO603 Kendenup Hall - Building Operations		4.000		4,896		4,0
			9.000		9,373		
	BO604 Narrikup Hall (& Garage) - Building Operations		1.000				9,0
	BO605 Porongurup Hall - Building Operations		,		1,311		1,5
0440400	BO606 Woogenellup Hall - Building Operations		1,000		1,170		1,5
2110189	HALLS - Town Halls and Public Bldg Maintenance Jobs		5.000		4.050		- 0
	BM600 Plantagenet District Hall - Main Hall (Plantagenet Players) - Building Maintenance	9	5,000		1,258		5,0
	BM601 Plantagenet District Hall - Lesser Hall (Eps) - Building Maintenance		15,000		875		15,0
	BM602 Plantagenet District Hall - Former Hacc Building (Pl News) - Building Maintenance	е	1,000		586		1,0
	BM603 Kendenup Hall - Building Maintenance		2,500		6,253		
	BM604 Narrikup Hall (& Garage) - Building Maintenance		2,500		1,354		3,
	BM605 Porongurup Hall - Building Maintenance		2,500		543		2,
	BM606 Woogenellup Hall - Building Maintenance		1,000		758		1,0
2110192	HALLS - Depreciation		186,689		172,575		174,7
2110199	HALLS - Administration Allocated		40,096		44,173		61,6
OPERATING		40,400		54.000			
3110101	HALLS - Reimbursements	48,400		54,983		-	
3110121	HALLS - Local Hall Hire	2,000		2,746		2,000	
SUB-TOTAL		50,400	301,785	57,729	277,017	2,000	316,3
CAPITAL EXI	PENDITURE						
4110112	HALLS - Buildings Specialised (Capital) Jobs		-		-		
	BC510A Kendenup Hall - Rectify Drainage (Contingency - To Be Confirmed)		-		-		20,0
	BC600B Plantagenet District Hall - Building (Capital) - Switchboard		6,202		5,638		
	BC600C Plantagenet District Hall - Building (Capital) - Safemaster Roof Safety System		25,000		-		25,0
	BC601 District Hall - Lesser Hall - Retaining Wall Repairs (Nominal)		-		-		50,0
	BC605 Porongurup Hall And Toilet Upgrade		-		-		120,0
	BC606 Woogenellup Hall - Building (Capital)		48,400		55,233		
4110114	HALLS - Buildings Non Specialised (Capital) Jobs						
4110190	HALLS - Infrastructure Other (Capital) Jobs						-
	OC600A District Hall - Carpark Reseal		-		27,608		
CAPITAL RE	<u>VENUE</u>						
SUB-TOTAL		•	79,602	-	88,479		215,0
TOTAL DUD	ILIC HALLS AND CIVIC CENTRES	50.400	381,387	57,729	365,496	2,000	531,3

SHIRE OF PLANTAGENET SCHEDULE 11 - RECREATION & CULTURE Budget for Period Ended 30 June 2024

				22/23		22/23	2023/24		
	G AREAS AND BEACHES			d Budget		Actual		dget	
GL#	JOB#		Revenue \$	Expenditure \$	Revenue \$	Expenditure \$	Revenue \$	Expenditur \$	
	G EXPENDITURE		,					· ·	
2110200	SWIM AREAS - Salaries			185,378		184,423		193,9	
2110203	SWIM AREAS - Uniforms			-		732		7	
2110204	SWIM AREAS - Training & Conferences			3,000		2,296		3,0	
2110207	SWIM AREAS - Protective Clothing			1,000		-		-	
2110208	SWIM AREAS - Other Employee Expenses			5,470		206		5,6	
2110209	SWIM AREAS - Travel & Accommodation			500		458		1,0	
2110215	SWIM AREAS - Printing and Stationery			100		-		1	
2110221	SWIM AREAS - Information Technology			-		2,428		1,0	
2110222	SWIM AREAS - Security			-		157			
2110241	SWIM AREAS - Subscriptions & Memberships			-		96			
2110251	SWIM AREAS - Kiosk Expenses			15,000		14,124		15,0	
2110252	SWIM AREAS - Consultants			50,000		7,867		42,	
2110265	SWIM AREAS - Grounds Maintenance/Operations	Jobs		,		,		,	
	W607 Mount Barker Swimming Pool			2,500		14,449		5,0	
2110270	SWIM AREAS - Loan 99 Interest Repayments			18,030		17,956		16,	
2110286	SWIM AREAS - Expensed Minor Asset Purchases			10,000		4,161		5,	
2110287	SWIM AREAS - Other Expenses			5,000		8,021		5,	
2110288	SWIM AREAS - Building Operations	Jobs		0,000		0,021		0,	
2110200	BO607 Mount Barker Swimming Pool Buildings - Building Operations	0003		50,000		53,693		55,	
2110289	SWIM AREAS - Building Maintenance	Jobs		30,000		30,030		00,	
2110203	BM607 Mount Barker Swimming Pool Buildings - Building Maintenance	0003		5,000		4,942		5,	
2110290	Dividor Would Darker Swiffinning Foor Buildings - Building Waintenance			3,000		4,342		5,	
2110230	GE607B Demolish Swimming Pool Buildings - Stage 1B (Lrcip3)					_			
2110292	SWIM AREAS - Depreciation			133,417		134,176		135,	
2110292	SWIM AREAS - Depreciation SWIM AREAS - Administration Allocated			74,950		82,569		104,	
3110210	SWIM AREAS - Grants GI607B Grant Income - Demolish Swimming Pool Buildings - Stage 1B (L	Jobs							
			400 540				404.450		
	GI607C Grant Income - Swimming Pool Retaining Wall - Stage 1B (Lrcip)		190,516		69,060		121,456		
	GI607E Swimming Pool - Stage 1B Construction (Csrff) - Grant Income		-		-		750,000 100,000		
2440220	GI607F Swimming Pool - Stage 1B Construction (Bendigo Bank) - Grant		40.000		24 200				
3110220	SWIM AREAS - Admissions		40,000		34,298		40,000		
3110221	SWIM AREAS - Kiosk Income		20,000		22,893		20,000		
3110235	SWIM AREAS - Other Income		500		-		500		
SUB-TOTAL	<u>.</u>	F	251,016	559,344	126,251	532,754	1,031,956	593,	
	XPENDITURE								
4110212	SWIM AREAS - Buildings Specialised (Capital)	Jobs				-			
	BC607 Mount Barker Swimming Pool Buildings - Building (Capital)			181,359		83,638			
4110230	SWIM AREAS - Plant & Equipment (Capital)			5,000		5,324			
4110281	SWIM AREAS - Transfers to Reserve			340,000		340,000			
4110282	SWIM AREAS - Loan 99 Principal Repayments			42,195		42,195		43,	
4110290	SWIM AREAS - Infrastructure Other (Capital)	Jobs		-		-			
	GE607C Swimming Pool Retaining Wall And Earthworks - Stage 1B (Lrcip3)			190,516		169,830			
	OC607C Swimming Pool - 4 Shade Sails Over Tiered Seating			-		-		15,	
	OC607D Swimming Pool - Stage 1B Construction (Excl Csrff)			-		-		2,900,	
	GE607E Swimming Pool - Stage 1B Construction (Csrff)			-		-		750,	
	GE607F Swimming Pool - Stage 1B Construction (Bendigo Bank)			-		-		100,	
CAPITAL RE	<u>EVENUE</u>								
5110255	SWIM AREAS - New Loan Borrowings		-		-		1,700,000		
5110281	SWIM AREAS - Transfers from Reserve		-		-		1,200,000		
CUD TOTAL	_			759,071		640,987	2,900,000	3,808,	
SUB-TOTAL									

SHIRE OF PLANTAGENET SCHEDULE 11 - RECREATION & CULTURE Budget for Period Ended 30 June 2024

THED D	ECDEATIO	ON AND SPORT		22/23 d Budget		22/23 Actual		23/24
GL#	JOB#		Revenue	d Budget Expenditure	Revenue	Actual Expenditure	Revenue	Expenditu
OL #	00B#		\$	\$	\$	\$	\$	\$
	3 EXPENDIT							
2110308		REC - Other Employee Expenses		-		3,288		
2110320		REC - Communication Expenses		- 11 000		218		10.0
2110341 2110344		REC - Subscriptions & Memberships REC - Other Grant Expenditure		11,000		10,000		16,0
2110344	GEREC01	REC - Other Grant Expenditure Jobs Aust Sports Commission - Speedway Club Super Sedan Race - Grant Expenditure		_		6,300		
2110360	OLINLOUT	REC - Recreation Grounds Maintenance/Operations Jobs				0,000		
20000	W611	Kendenup Community Grounds		1,500		9,806		9,
		Community Resource Centre Ground		2,000		43		2,
2110363		REC - Other Recreation Clubs Maintenance/Operations Jobs		,,,,,				·
	W610	Mount Barker Tennis Club		-		171		
	W614	Works - Mount Barker Recreation Centre (Grounds, Driveway, Carpark)		-		850		1,
	W624	Mount Barker Speedway		1,000		1,065		1,
2110364		REC - Trails & Tracks Maintenance/Operations Jobs						
		Trail Maintenance - O'Neill Road Trail		-		24		2,
0440005	T623	Trail And Pathway Maintenance - Mount Barker Hill		-		770		2,
2110365	14/000	REC - Parks & Gardens Maintenance/Operations Jobs		45.000		0.470		40
		Kendenup Hall Park		15,000		8,178		12,
		Wilson Park		60,000		60,457		60,
		Centenary Park (And War Memorial)		13,000		32,540		25,
		Memorial/Rsl Park Turner Park Net Head See W654		25,000		25,782		25
		Turner Park - Not Used See W654 Mount Barker Pailway Station		5,000 15,000		10 100		10
2110355	VVXUU	Mount Barker Railway Station		15,000		12,138		12
2110366	\N/C00 A	REC - Oval Maintenance/Operations Freet Park - General		40.000		30 000		20
		Frost Park - General Frost Park - Race Track		40,000 1,000		30,896 5,369		30
		Frost Park - Race Track Frost Park - In Field		35,000		5,369 47,766		40
		Sounness Park - General		35,000 65,000		47,766 55,669		55
		Sounness Park - Football		55,000		53,456		65
		Sounness Park - Cricket/Soccer		55,000		42,112		45
		Sounness Park - Tennis		5,000		6,430		7
		Sounness Park - Hockey		15,000		18,405		15
		Narrikup Sporting Oval		12,000		12,624		13
		Narrikup Combined Sports Club		1,000		227		1
		Kendenup Community Grounds		5,000		9,151		5
2110367	******	REC - Sundry Dry Parks/Reserves Maintenance/Operations Jobs		0,000		3,101		
2110007	W623	Mount Barker Hill		1,000		968		1
		Kendenup Laneways		3,000		10,480		10.
		Albany Hwy (Verges & Truck Bays)		10,000		19,834		20.
		Albany Hwy (Medians & Roundabout)		20,000		61,772		60
		Albany Hwy (Entry Statements)		4,000		5,788		5,
		Albany Highway - Footpaths		3,000		3,808		11.
		Archery Club Oval		4,000		4,199		4
		Apex Park		3,000		9,423		5
		Bonnyup Park		3,000		13,733		5
		Government Dam		1,000		1,368		1
	W654	Turner Park - Hannan Way Narrikup Park		2,500		4,246		6
	W655	Rocky Gully Recreation Ground		1,000		_		1
		Other Reserves		10,000		10,425		10
	W659	Viv Skinner Park		3,000		3,969		4
	W660	Webster Street Park		2,000		1,190		2
	OFW661	Ingoldby Street Pos (Developer Contributions In Trust)		46,990		3,660		43
2110368		REC - Playground Equipment Mtce Jobs						
		Kendenup Hall Playground		-		300		
		Narrikup Hall Playground		5,000		5,546		5
	W609F	Sounness Park - Playground		-		1,256		2
		Wilson Park - Nature Playground		-		-		2
		Wilson Park - Skatepark And Basketball Court		-		137		1
		Beau Johnson Playground Rocky Gully		2,500		2,743		5
		Bonnyup Park - Playground		-		-		2
		Kendenup Nature Playground - Hassell Avenue		1,000		12,768		5
		Kendenup - Skatepark And Basketball Court - Hassell Avenue		-		182		2
		Kendenup Bulldozer		6,000		6,287		2
	W653	Narrikup Playground						
2110370		REC - Loan 94 Interest Repayments		1,633		1,665		_
2110371		REC - Loan100 Interest Repayments (Golf Club Green)		2,983		1,410		2
2110372		REC - Loan101 Interest Repayments (Gscore Trails)		-				13
2110387		REC - Other Expenses		5,000		4,581		5
2110388		REC - Building Operations Jobs						
		Frost Park Buildings - Building Operations		28,000		30,461		28
		Sounness Park Buildings - Building Operations		33,000		34,838		33
		Mount Barker Tennis Club Buildings - Building Operations		500		559		
		Kendenup Community Grounds Buildings - Building Operations		3,000		4,085		3,
		Narrikup Oval - Combined Sports Club Building - Building Operations		500		579		1,
		Wilson Park Buildings - Building Operations		500		366		
		Rocky Gully Hall Site Buildings - Building Operations		500		-		
	BO617	Kendenup Country Club Buildings - Building Operations		2,500		2,363		2

		NI AND ADADT	ſ		2/23		2/23		23/24
		ON AND SPORT	-		d Budget		Actual		dget
GL#	JOB#			Revenue	Expenditure	Revenue	Expenditure	Revenue	Expenditur
2110389		REC - Building Maintenance	Jobs	\$	\$	\$	\$	\$	\$
2110303	DM609	Frost Park Buildings - Building Maintenance	3005		10.000		6,619		21,73
					1,111		28.676		
		Sounness Park Buildings - Building Maintenance			7,500		171		25,75
		Mount Barker Tennis Club Buildings - Building Maintenance			500		262		10,0
		Kendenup Community Grounds Buildings - Building Maintenance			2,000		745		2,0
		Narrikup Oval - Combined Sports Club Building - Building Maintenance			1,000		-		1,0
		Wilson Park Buildings - Building Maintenance			-		52		-
	BM616	Rocky Gully Hall Site Buildings - Building Maintenance			-		633		-
2110392		REC - Depreciation			546,709		522,983		525,5
2110399		REC - Administration Allocated			144,227		158,891		200,5
OPERATIN	G REVENUE								
3110300		REC - Contributions & Donations		-		-		79,330	
3110301		REC - Reimbursements		10,000		14,055		10,000	
3110310		REC - Grants	Jobs	,		,		,	
	GI608A1	Grant Income - Dep'T Of Water - Community Water Supply Prograr		75,371		75,371		_	
		Wilson Park Infrastructure - Exercise Equipment - Grant Income						30,000	
		Grant Income - O'Neill Road Trail - Stage 1A (Lrcip3)		35,100		17,550		17,550	
		Aust Sports Commission - Speedway Club Super Sedan Race - Gr		55,100		6,300		17,550	
3110320	GINECUI	REC - Fees & Charges		4,000		3,764		4,000	
		REC - Oval/Reserve Hire				,			
3110322				10,000		8,810		7,500	
3110330		REC - Self Supporting Loan Interest Received (MB Bowls Club - Lc		-		1,410		2,594	
3110335		REC - Other Income	Jobs					5 000	
3110390		REC - Profit on Disposal of Assets		-		-		5,893	
SUB-TOTA	L			134,471	1,359,542	127,261	1,437,582	156,867	1,540,3
	XPENDITUR								
4110312		REC - Buildings Specialised (Capital)	Jobs						
		Frost Park Buildings - Tote Room Ceiling			15,000		-		15,0
		Sounness Park Changerooms - Limestone Wall			28,500		356		28,1
	BC623A	Mount Barker Hill Infrastructure - Ablutions			-		-		220,0
4110330		REC - Plant & Equipment (Capital)			45,000		-		120,2
4110370		REC - Infrastructure Parks & Gardens (Capital)	Jobs						
	PC608A1	Frost Park - Dam Extension (Community Water Supply Program)			113,000		118,145		_
	PC615A	Wilson Park - Youth Precinct Redevelopment			150,000				150,0
		Narrikup Playground			25,337		799		24,5
4110381	2.30	REC - Transfers to Reserve			18.000		18.000		20,0
4110382		REC - Loan 94 Principal Repayments			43.646		43,646		20,0
4110383		REC - Loan 100 Principal Repayments (Bowling Club)			8,880		8,744		9.1
4110383		REC - Loan 101 Principal Repayments (Gscore Trails)			16,627		0,744		29,5
			Jobs		10,027		-		29,0
4110390	000004	REC - Infrastructure Other (Capital)	JUDS		00,000		07.050		
		Sounness Park - Seal Carpark And Construct Pathway Adj Hockey Pitch			26,000		27,259		
		Wilson Park Infrastructure - Exercise Equipment			-		-		36,0
		Mount Barker Hill Infrastructure - Carpark			350,000		-		110,0
		Mount Barker Hill Infrastructure - Shelter							40,0
	OFTR114C	O'Neill Road Trail - Stage 1A (Lrcip3)			35,100		56,351		-
CAPITAL R	EVENUE								
5110350		REC - Proceeds on Disposal of Assets		-		-		12,000	
5110351		REC - Realisation on Disposal of Assets		-		-		(12,000)	
5110355		REC - New Loan Borrowings		350,000		-		350,000	
5110358		REC - Self Supporting Loan Principal Received		-		-		9,132	
SUB-TOTAL	L			350,000	875,091	•	273,301	359,132	802,6

		202	2/23	202	22/23	202	3/24
LIBRARIE	S	Revised	l Budget	YTD.	Actual	Bu	dget
GL#	JOB#	Revenue	Expenditure	Revenue	Expenditure	Revenue	Expenditu
		\$	\$	\$	\$	\$	\$
	<u>S EXPENDITURE</u>						
2110500	LIBRARY - Employee Costs		166,931		155,624		159,9
2110504	LIBRARY - Training & Development		7,000		3,870		5,00
2110508	LIBRARY - Other Employee Expenses		4,522		3,247		3,5
2110509	LIBRARY - Travel & Accommodation		-		794		1,0
2110511	LIBRARY - Office Equipment Maintenance		2,000		676		2,0
2110512	LIBRARY - Book Purchases		2,000		1,640		2,0
2110514	LIBRARY - Local History		2,000		-		2,0
2110515	LIBRARY - Printing and Stationery		3,000		3,552		3,0
2110516	LIBRARY - Postage and Freight		1,000		764		5,0
2110517	LIBRARY - Event Catering		1,000		379		1,0
2110520	LIBRARY - Communication Expenses		2,500		2,166		2,5
2110521	LIBRARY - Information Technology		13,000		9,443		10,0
2110525	LIBRARY - Programs & Events	Jobs	10,000		- 0,110		10,0
2110323	LIBOOD Library Programs - General Expenditure	3005	6,000		5,323		6,0
	the state of the s						0,0
	GELIB02 Children'S Book Week - Contributions Expenditure		- 700		1,133		_
	GELIB03 Get Connected Program - Contributions Expenditure		766		-		7
	GELIB05 State Library - Better Beginnings Family Literacy - Grant Expenditure		-				14,0
	GELIB06 Scitech - National Science Week - Grant Expenditure		-		2,264		
	GELIB07 Grant Expense - Hearing Voices Of Plantagenet		1,860		2,171		
	GELIB08 Grant Expense - 3D For Me		1,410		-		1,4
	GELIB09 State Library - Service Wa App - Grant Expenditure		-		-		3,0
	GELIB10 State Library - Travel Grant 2022/2023 - Grant Expense		-		-		4,1
2110540	LIBRARY - Advertising & Promotion		1,000		1,139		1,5
2110541	LIBRARY - Subscriptions & Memberships		500		268		
2110560	LIBRARY - General Office Expenses		1,000		1,955		2,0
2110575	LIBRARY - Lease Interest Repayments		100		5		_,
2110576	LIBRARY - Expensed Minor Asset Purchases		8,500		5,433		3,0
	·						,
2110587	LIBRARY - Other Expenses	laha	15,000		9,661		15,0
2110588	LIBRARY - Building Operations	Jobs	05.000		40.050		40.0
0440=00	BO618 Community Resource Centre - Library - Building Operations		35,000		40,056		40,0
2110589	LIBRARY - Building Maintenance	Jobs					
	BM618 Community Resource Centre - Library - Building Maintenance		7,000		1,678		5,0
2110592	LIBRARY - Depreciation		8,245		8,178		8,1
2110599	LIBRARY - Administration Allocated		64,991		71,601		73,9
ODEDATING	DEVENUE						
<u>OPERATING</u> 3110500		Jobs					
3110500	LIBRARY - Contributions & Donations	Jobs		4.000			
	GILIB02 Children'S Book Week - Contributions Income	-		1,030		-	
	GILIB03 Get Online Week - Contributions Income	766		-		766	
	GILIB05 State Library - Better Beginnings Family Literacy - Grant Income	-		-		14,055	
	GILIB06 Scitech - National Science Week - Grant Income	-		2,264		-	
	GILIB07 Grant Income - Hearing Voices Of Plantagenet	1,860		1,860		-	
	GILIB08 Grant Income - 3D For Me	1,410		-		1,410	
	GILIB09 State Library - Service Wa App - Grant Income	_		-		3,000	
	GILIB10 State Library - Travel Grant 2022/2023 - Grant Income	_		_		4,162	
3110510	LIBRARY - Grant - Regional Library Services	4,000		_		4,000	
3110520	LIBRARY - Fees & Charges	3,500		4.771		4,000	
3110540	LIBRARY - Fines & Penalties	-		166		-	
SUB-TOTAL	-	11,536	356,326	10,091	333,019	31,393	375,4
CADITAL EV	VDENDITUDE						
4110512	KPENDITURE LIBRARY - Buildings Specialised (Capital)	Jobs					
1110012	BC618 Community Resource Centre - Library - Building (Capital)		32,761		33,998		
CAPITAL RE	FVENUE						
/\L			22.764		22 000		
CIID TOTAL		-	32,761	-	33,998		
SUB-TOTAL	•						

			20:	22/23	202	22/23	20	23/24
HERITA	GE		Revise	d Budget	YTD	Actual	В	ıdget
GL#	JOB#		Revenue	Expenditure	Revenue	Expenditure	Revenue	Expenditure
			\$	\$	\$	\$	\$	\$
OPERATII	NG EXPE	NDITURE						
2110665		HERITAGE - Maintenance/Operations Jobs						
	W619	Mount Barker Historic Museum Grounds		35,000		28,299		32,000
2110688		HERITAGE - Building Operations Jobs						
	BO619	Mount Barker Historic Museum Buildings - Building Operations		10,000		9,648		10,000
	BO620	Mount Barker Railway Station - Ag Centre Building - Building Operation	าร	8,000		10,172		10,000
2110689		HERITAGE - Building Maintenance Jobs						
	BM619	Mount Barker Historic Museum Buildings - Building Maintenance		5,000		7,390		46,350
	BM620	Mount Barker Railway Station - Ag Centre Building - Building Maintena	nce	2,000		220		2,000
2110692		HERITAGE - Depreciation		72,958		69,999		69,999
2110699		HERITAGE - Administration Allocated		12,830		14,133		20,882
OPERATII	NG REVE	NUE						
SUB-TOT/	AL		-	145,788	-	139,861	•	191,23°
CARITAL	EVDEND	TUDE						
CAPITAL	EXPEND							
4110614	DCC10	HERITAGE - Buildings Non Specialised (Capital) Mayore Parker Historia Mayore Pulldings (Capital)		10,000				
	BC019	Mount Barker Historic Museum Buildings - Building (Capital)		10,000		_		-
CAPITAL	DEVENII	=						
CAPITAL	KEVENU	=						
SUB-TOT/	AL		•	10,000	-	-	-	-
TOTAL L	IERITAG	E T		155,788		139.861	_	191,23

			202	2/23	202	2/23	202	23/24
OTHER CU	JLTURE		Revised	l Budget	YTD	Actual	Bu	dget
GL#	JOB#		Revenue \$	Expenditure \$	Revenue \$	Expenditure \$	Revenue \$	Expenditure \$
OPERATING	<u>EXPENDITURE</u>			·				
2110717	OTH CUL - Community Activities			4,000		2,070		4,00
2110718	OTH CUL - Community Grants Scheme			46,463		54,712		43,50
2110723	OTH CUL - Artwork Storage			2,000		2,250		2,00
2110725	OTH CUL - Festival & Events			10,000		2,964		10,00
2110740	OTH CUL - Advertising & Promotion			1,000		634		1,00
2110743	OTH CUL - Other Festival Events			-		3,212		10,00
2110744	OTH CUL - Other Grant Expenditure	Jobs						
	GECUL01 Every Club - Contributions Expenditure			_		6,000		6.00
2110752	OTH CUL - Consultants			20,000		4,083		20,00
2110746	OTH CUL - Projects, Programs & Activities			17,000		10,014		17,00
2110765		Jobs		, , , , , ,		.,.		,
	W622 Mitchell House - Arts Centre Grounds			1.000		3,257		1,00
2110770	OTH CUL - Loan Interest Repayments (MB Bowls Club - Loai			115		352		2
2110787	OTH CUL - Other Expenses			5,000		300		5,00
2110788	OTH CUL - Building Operations	Jobs		.,				.,
	BO621 Community Resource Centre - Main Building - Building Operations			4.000		3.856		4.00
	BO622 Mitchell House - Arts Centre - Building Operations			1,500		1,751		1,50
	BO625 West Plantagenet Pony Club Buildings - Building Operations			,		144		-
2110789	OTH CUL - Building Maintenance	Jobs						
	BM621 Community Resource Centre - Main Building - Building Maintenance			10.000		7.229		10.00
	BM622 Mitchell House - Arts Centre - Building Maintenance			1.000		231		6,75
	BM624 Mount Barker Speedway Buildings - Building Maintenance			200		358		5(
2110792	OTH CUL - Depreciation			139,111		134,883		136,38
2110799	OTH CUL - Administration Allocated			70,831		78,033		113,37
OPERATING	REVENUE							
3110700		Jobs						
	GICUL01 Every Club - Contributions Income		_		6.000		6.000	
3110701	OTH CUL - Reimbursements		12,000		18,251		12,000	
3110730	OTH CUL - Self Supporting Loan Interest Received (MB Bowl		115		92		23	
3110735	OTH CUL - Other Income		-		100		-	
SUB-TOTAL			12,115	333,220	24,444	316,331	18,023	392,03
CADITAL EV	PENDITURE		,		,		,	
4110714		Jobs						
4110714	OTH CUL - Buildings Non Specialised (Capital) OTH CUL - Transfers to Reserve	3005		40,000		40,000		90,00
4110781	OTH CUL - Transfers to Reserve OTH CUL - Loan Principal Repayments (MB Bowls Club - Loa			23,379		23,379		90,00
4110702	OC646A Centenary Park - Carpark Seal And Replace Bollards			46,000		17,195		5,80
CAPITAL RE	VENUE							
5110758	OTH CUL - Self Supporting Loan Principal Received		23,379		32,123		11,724	
SUB-TOTAL			23,379	109,379	32,123	80,574	11,724	107,52
TOTAL OT	HER CULTURE	_	35,494	442,599	56,566	396,905	29,747	499,50

		202	2/23	202	2/23	202	3/24
RECREA	TION CENTRE	Revised	Budget	YTD.	Actual	Bud	dget
GL#	JOB#	Revenue	Expenditure	Revenue	Expenditure	Revenue	Expenditur
		\$	\$	\$	\$	\$	\$
OPERATIN	<u>G EXPENDITURE</u>						
2110800	REC CENTRE - Employee Costs		214,025		220,395		228,505
2110803	REC CENTRE - Uniforms		1,500		482		1,500
2110804	REC CENTRE - Training & Development		4,000		830		4,000
2110805	REC CENTRE - Recruitment		-		1,026		1,000
2110808	REC CENTRE - Other Employee Expenses		5,329		418		43
2110821	REC CENTRE - Information Technology		1,000		_		1,000
2110820	REC CENTRE - Communication Expenses		2,000		2.703		3,000
2110825	REC CENTRE - Programs & Events		10,000		1,203		5,000
2110886	REC CENTRE - Expensed Minor Asset Purchases		10,000		7,787		10,000
2110887	REC CENTRE - Other Expenses		20,000		26,186		20,000
2110888	REC CENTRE - Building Operations Jobs		20,000		20,100		20,000
2110000	BO614 Mount Barker Recreation Centre - Building Operations		20.000		18,723		20.000
2110889	REC CENTRE - Building Maintenance Jobs		20,000		10,120		20,000
2110003	BM614 Mount Barker Recreation Centre - Building Maintenance		10.000		5.493		10.000
2110890	REC CENTRE - Building Construction Projects (not capitalise Jobs		10,000		0,400		10,000
2110030	GERC614A Mount Barker Recreation Centre - Change Facility (Lrcip3)		135,000		53,148		101,852
	RC614B Mount Barker Recreation Centre - Change Facility		15,000		13,143		101,002
	RC614C Mount Barker Recreation Centre - Storage Facility RC614C Mount Barker Recreation Centre - Resurface Basketball Courts		9,000		8.452		_
0440000					-, -		4.000
2110892	REC CENTRE - Depreciation		1,062		1,362		1,362
2110899	REC CENTRE - Administration Allocated		88,346		97,329		110,752
OPERATIN	G REVENUE						
3110801	REC CENTRE - Reimbursements	65,000		4,226		65,000	
3110810	REC CENTRE - Grants Jobs	,		•		· -	
	GIRC614A Mount Barker Recreation Centre - Change Facility (Lrcip3) - C	70,000		30,000		40,000	
3110820	REC CENTRE - Fees & Charges	110,000		108,668		110,000	
3110821	REC CENTRE - Kiosk Income	7,000		5,800		7,000	
3110835	REC CENTRE - Other Income	5,000		1,909		2,500	
		057.000	5 4 0 0 0 0	450.000	450.000	204 522	540.40
SUB-TOTA	L	257,000	546,262	150,602	458,680	224,500	518,406
CAPITAL E	<u>XPENDITURE</u>						
CAPITAL R	EVENUE						
SUB-TOTA	L	-	-	-	-		-
TOTAL - RI	ECREATION CENTRE	257.000	546.262	150.602	458,680	224,500	518.40

ONSTR	CUCTION - STREETS, ROADS, BRIDGES & DEPOTS			2/23 I Budget		22/23 Actual		23/24 idget
GL#	JOB#		Revenue	Expenditure	Revenue	Expenditure	Revenue	Expendit
DEDATIA	IO EVENINTUE		\$	\$	\$	\$	\$	\$
PERAIIN	IG EXPENDITURE							
	IG REVENUE							
3120110	ROADC - Regional Road Group Grants (MRWA)	Jobs	00.000		00.000			
	GIRRG008A Rrg Grant Income - Spencer Road Re-Seal (Sik 16.66 To 19.08)		63,333		63,333		-	
	GIRRG015 Regional Road Group - Sturdee Road - Grant Income GIRRG045A Regional Road Group - Boyup Road - Grant Income		28,728 19,946		58,340			
	GIRRG045A1 Rrg Grant Income - Boyup Road Reseal (Slk 9.18 To 13.90)		76,667		- 30,340		18,327	
	GIRRG032A Regional Road Group - Carbarup Rd - Slk 5.87 - 13.8 - Grant Income		253,333		253,333		-	
	GIRRG012A Red Gum Pass Road - Slk4.33 - 7.59 - Reseal (Rrg) - Grant Income		-		-		90,000	
	GIRRG013A Martagallup Road - Slk 5.0 - 10.65 - Reseal (Rrg) - Grant Income		-		-		105,660	
	GIRRG032A1 Regional Road Group - Carbarup Rd - Slk Tbd - Grant Income		-		-		235,125	
3120111	GIRRG035B Palmdale Road - Slk 8.42 - 11.5 - Resheet (Rrg) - Grant Income ROADC - Roads to Recovery Grant	Jobs	-		-		82,475	
0120111	GIR2R005A Roads To Recovery - Hassell Avenue - Grant Income	3008	26,997		_			
	GIR2R111A Roads To Recovery - Pardelup Road - Grant Income		4,451		_		_	
	GIR2R235B Roads To Recovery - First Avenue - Grant Income		11,151		-		-	
	GIR2R261 Roads To Recovery - Oatlands Road - Grant Income		20,290		-		-	
	GIR2R286 Roads To Recovery - Lloyd Street - Grant Income		6,695		-		-	
	GIR2R287 Roads To Recovery - Corbould Street - Grant Income		4,898		44.000		-	
	GIR2R300 Roads To Recovery - Scott Road - Grant Income GIR2R073B Rtr - Todd Rd Slk 0 - 3.31 - Grant Income		42,000		14,206 53,811		-	
	GIR2R148B Rtr - Narrikup Rd Slk 3.65 - 7.3 - Grant Income		69,059		68,363			
	GIR2R140B Rtr - Pavlovich Rd Slk 0 - 4.75 - Grant Income		140,306		140,024			
	GIR2R060B Rtr - Harvey Rd Slk 1.2 - 4.8 - Grant Income		148,100		102,219		45,881	
	GIR2R085B Roads To Recovery - View Range Road - Grant Income		70,000		87,767		-	
	GIR2R345B Roads To Recovery - Home Road - Grant Income		60,000		24,547		-	
	GIR2R163B Roads To Recovery - Duthie Road - Grant Income		30,000		31,505		-	
	GIR2R331B R2R - Siding Rd - Slk 0.21 To 0.55 - Grant Income GIR2R053B Barrow Road - Slk3.75 - 13.46 - Gravel Overlay (R2R) - Grant Income		7,800		7,174		255,000	
	GIR2R263A Mitchell Street - SIk 0.0 - 2.35 - Additional Width (R2R) - Grant Income						79,128	
	GIR2R267A Newman Road - Slk 0.0 - 0.468 - Widen, Sheet & Construct (R2R) - Grant Inco		_		_		134,784	
	GIR2R317A Memorial Avenue - Resurface (R2R) - Grant Income		-		_		126,720	
3120112	ROADC - Black Spot Grant		-		-		-	
3120113	ROADC - Other Grants - Roads/Streets	Jobs						
	GIOF001A Grant Income Lowood Road Reconstruction Slk 0.04 - 0.53 (Lrcip3)		234,500		117,250		117,250	
	GI003A Regional Road Safety Grant - Woogenellup Road		434,945		412,000		-	
	GI063B Capital Grant - Lrcip (Wilson Road) GI0F328A Grant Income - Mead Street Reconstruction (Lrcip3)		24,624		39,629 24,624		- 0	
	GIOF328B Grant Income - Swimming Pool Footpath And Paving (Lrcip3)		70,000		-		35,106	
	GICRF Capital Grant - Commodity Route Funding		66,814		177,293		-	
	GIOF062A Grant Income - Quangellup Road - Seal (Lrcip4)		280,000		-		-	
	GIOF259A Grant Income - Nindiup Road - Seal Full Length (Lrcip4)		200,000		-		-	
	GIOF297A Grant Income - Ferry Road - Seal Part (Lrcip4)		100,000		-		40.045	
	GIOFDC007A Grant Income - Drainage - Yellanup Road - Slk 9.48 & 23.36 GIOFDC033B Grant Income - Drainage - Takalarup Road - Slk 11.48		43,315 26,135		-		43,315 26,135	
	GIOFDC033B Grant Income - Drainage - Takalarup Road - Sik 11.46 GIOFDC034B Grant Income - Drainage - Syred Road - Sik 9.49		28,375				28,375	
	GIOFDC054B Grant Income - Drainage - Woogenellup Road - Slk 34.62		-				-	
	GIOFDC112A Grant Income - Drainage - St Werburghs Road - Slk 4.21		25,765		_		25,765	
	GIOF035B Crf - Palmdale Rd Slk 4.32 - 8.42 - Grant Income		123,333		123,333		0	
	GIOF027B Grant Income - Woodlands Road Slk 5.72 - 9.38 (Lrcip3)		115,392		57,714		57,678	
1400444	GIOF054B Lrcip Grant Income - Knight Road Slk 2.5 - 8.99		140,000		-		140,000	
3120114	ROADC - Other Grants - Footpaths GIFC039B Hassell Street Shared Path - Grant Income (Wabn)	Jobs	34,860 24,700		27,965			
	GIOFFC019 Mount Barker Road Footpath - Grant Income (Wabii)		24,700		12,375		12,375	
	GIOFFC028 Ormond Road Footpath - Grant Income (Ercip3)		57,860		28,930		28,930	
	GIOFFC031 Nunarrup Street Footpath - Grant Income (Lrcip3)		27,130		13,565		13,565	
	GIOFFC044 Narpund / Osborne Rd Footpath - Grant Income (Lrcip3)		9,730		4,865		4,865	
	GIOFFC052 Ingoldby Street Footpath - Grant Income (Lrcip3)		36,530		1,280		35,250	
3120115	ROADC - Other Grants - Depots		-		-		-	
3120116 3120117	ROADC - Other Grants - Bridges ROADC - Other Grants - Aboriginal Roads		-		-		-	
3120117	ROADC - Other Grants - Aboriginal Roads ROADC - Other Grants - Flood Damage		-		_			
3120130	ROADC - Other Contributions & Donations - Roads/Streets		-		_		-	
3120133	ROADC - Other Contributions & Donations - Depots		-		_		-	
3120136	ROADC - Other Reimbursements - Roads/Streets		-		-		-	
3120137	ROADC - Other Reimbursements - Footpaths		-		-		-	
3120138	ROADC - Other Reimbursements - Depots		-		-		-	
UB-TOTA	и	-	3,212,511	-	1,945,445		1,741,709	
UD-1U1P	NL		3,212,317		1,545,445	<u> </u>	1,741,709	

CONSTRI	UCTION - STREETS, ROADS, BRIDGES & DEPOTS	ſ		22/23 d Budget		22/23 Actual		23/24 udget
GL#	JOB#	-	Revenue	Expenditure	Revenue	Expenditure	Revenue	Expenditu
OL#	00D#		\$	\$	\$	\$	\$	\$
	XPENDITURE							
4120114	ROADC - Buildings Non Specialised (Capital)	Jobs						
4120130 4120139	ROADC - Plant & Equipment (Capital) ROADC - Roads Built Up Area - Gravel - Council Funded	loho		-		-		-
4120139	RC052B Ingoldby Street (Bua Gravel) - Capital	Jobs		_		_		_
	RC202B Arbour Street Slk 0.77 - 1.22 - Gravel (Council)			20,808		28,534		_
	RC235B First Avenue (Bua Gravel) - Capital					-		
	RC236 Second Avenue (Bua Gravel) - Capital			_		_		
	RC240B Sixth Avenue - Reconstruction			-		15,963		
	RC245 Newman Street (Bua Gravel) - Capital			-		-		
4120138	ROADC - Roads Built Up Area - Sealed - Council Funded	Jobs						
	RC000A Road Construction - Streetscape Improvements Placeholder (Budgeting Only) RC001 Lowood Road (Bua Sealed) - Capital			-		_		
	RC001A Lowood Road North - Median Islands			18,000				18,
	RC028A Ormond Road Slk 1.24 - 1.49 - Sealed (Council)			4,600		7,355		,
	RC044 Narpund Road (Bua Sealed) - Capital			19,452		- '-		19,
	RC052A Ingoldby Street Slk 0.95 - 1.35 - Sealed (Council)			9,752		12,023		
	RC096A Warburton Road Slk 1.9 - 2.1 - Sealed (Council)			8,160		8,510		
	RC202A Arbour Street Slk 0.24 - 0.49 - Sealed (Council)			44,840		27,819		
	RC204A Bateman Street Slk 0 - 0.25 - Sealed (Council)			6,325		8,596		
	RC235A First Avenue Slk 1.2 - 1.39 - Sealed (Council)			25,490		55,898		
	RC272A Langton Rd Slk 0.82 - 2.35 - Sealed (Council) RC272B Langton Road - Flush Kerbing			66,590 14,000		53,687		14,
4120141	ROADC - Roads Outside BUA - Sealed - Council Funded	Jobs		14,000		_		14,
7120171	RC032 Carbarup Road (Obua Sealed) - Capital	0003		36,947		856		36,
	RC033A Takalarup Road Slk 0 - 2.8 - Sealed (Council)			114,240		86		155,
	RC076A Chauvel Road - Slk 0.49 - 2.23 - Reseal (Council)					_		76,
	RC120A Surrey Downs Road Slk 0 - 0.13 - Sealed (Council)			7,254		7,499		
4120142	ROADC - Roads Outside BUA - Gravel - Council Funded	Jobs						
	RC007B Yellanup Road - Slk 19.51 - 24 (Council)			116,667				116,6
	RC018B Chorkerup Road Slk 5.02 - 11.98 - Gravel & Culvert (Council)			258,480		136,947		121,
	RC033B Takalarup Road (Obua Gravel) - Capital			41,780		-		
	RC036 Stirling School Road (Obua Gravel) - Capital RC054B Knight Rd Slk 2.5 - 8.99 - Gravel (Council)			-		-		
	RC054B2 Knights Rd Slk 8.99 - 14.69 - Gravel Resheet (Council)			_				150,
	RC057B Healy Rd Slk 2.26 - 5.91 - Gravel (Council)			164,000		108,063		130,
	RC066B The Springs Road Slk 1.19 - 6.38 - Gravel (Council)			181,750		86,932		94,
4120143	ROADC - Roads Outside BUA - Formed - Council Funded	Jobs						
4120144	ROADC - Roads Built Up Area - Roads to Recovery	Jobs						
	R2R263A Mitchell Street - Slk 0.0 - 2.35 - Additional Width (R2R)			-		-		79,
	R2R267A Newman Road - Slk 0.0 - 0.468 - Widen, Sheet & Construct (R2R)			-		-		134,
4120146	R2R317A Memorial Road - Resurface (R2R)	laha		-		-		126,
4120140	ROADC - Roads Outside BUA - Gravel - Roads to Recovery R2R053B Barrow Road - Slk3.75 - 13.46 - Gravel Overlay (R2R)	Jobs						255,
	R2R060B Harvey Rd Slk 1.2 - 4.8 - Gravel (Rtr)			148,100		102,219		200,
	R2R073B Todd Rd Slk 0 - 3.3 - Gravel (R2R)			49,839		58,929		
	R2R085B View Range Road Slk 3.75 To 8.15 (R2R)			70,000		97,411		
	R2R140B Pavlovich Rd Slk 0 - 4.75 - Gravel (R2R)			140,306		140,024		
	R2R148B Narrikup Rd - Gravel Slk 3.65 - 7.3 (R2R)			69,059		68,707		
	R2R163B Duthie Road Slk 0 To 2.20 (R2R)			30,000		34,424		
	R2R331B Siding Rd Slk 0.21 To 0.55 (R2R)			7,800		7,795		
4400447	R2R345B Horne Road Resheet Slk 0 - 1.60 (R2R)			60,000		39,787		
4120147 4120148	ROADC - Roads Outside BUA - Formed - Roads to Recovery ROADC - Roads Built Up Area - Regional Road Group	Jobs Jobs						
4120146	ROADC - Roads Built up Alea - Regional Road Group ROADC - Roads Outside BUA - Sealed - Regional Road Group	Jobs						
4120143	RRG008A Spencer Road Re-Seal (Slk 16.66 To 19.08) (Rrg)	3003		95,000		125,657		
	RRG012A Red Gum Pass Road - Slk4.33 - 7.59 - Reseal (Rrg)			-		-		135,
	RRG013A Martagallup Road - Slk 5.0 - 10.65 - Reseal (Rrg)			_		_		158,
	RRG032A Carbarup Rd - Slk 5.87 - 13.8 (Rrg)			380,000		404,313		
	RRG032A1 Carbarup Rd - Slk Tbd - Reseal (Rrg)			-		-		352,
	RRG045A1 Boyup Road Reseal (Slk 9.18 To 13.90)			115,000		87,510		
4120150	ROADC - Roads Outside BUA - Gravel - Regional Road Group	Jobs						400
4120151	RRG035B Palmdale Road - Slk 8.42 - 11.5 - Resheet (Rrg) ROADC - Roads Outside BUA - Formed - Regional Road Group	Jobs		_		_		123,
4120151	ROADC - Roads Built Up Area - Black Spot	Jobs						
4120153	ROADC - Roads Dulli Op Alea - Black Spot	Jobs						
4120154	ROADC - Roads Outside BUA - Gravel - Black Spot	Jobs						
4120155	ROADC - Roads Outside BUA - Formed - Black Spot	Jobs						
4120156	ROADC - Roads Built Up Area - Sealed - Flood Damage	Jobs						
4120157	ROADC - Roads Outside BUA - Sealed - Flood Damage	Jobs						
4120158	ROADC - Roads Outside BUA - Gravel - Flood Damage	Jobs						
4120159	ROADC - Roads Outside BUA - Formed - Flood Damage	Jobs						
4120161	ROADC - Roads Built Up Area - Other Funding	Jobs		224 502		004.000		
	OF001A Lowood Road Reconstruction - SI:K0.04 - 0.53 (Lrcip3)			234,500		264,028		
4120162	OF328A Mead Street Reconstruction (Lrcip3) ROADC - Roads Outside BUA - Sealed - Other Funding	Jobs		24,624		24,624		
7120102	OF003A Woogenellup Road Shoulder Reconditioning (Obua Sealed) - Capital (Rrsp)	บบมธ		434,945		412,000		
	OF062A Quangellup Road -Seal SIk 4.785 - 8.24 (Lrcip4)			280,000		- 12,000		
	OF259A Nindiup Road - Seal Full Length (Lrcip4)			200,000		_		
						1		

		20/	22/23	20	22/23	20.	23/24
CONSTRU	ICTION - STREETS, ROADS, BRIDGES & DEPOTS	Revise	d Budget	YTD	Actual	Bu	ıdget
GL#	JOB#	Revenue \$	Expenditure \$	Revenue \$	Expenditure \$	Revenue \$	Expenditu \$
4120163	ROADC - Roads Outside BUA - Gravel - Other Funding Jobs	•	•	•	¥	· ·	· ·
	OF027B Woodlands Road Slk 5.72 - 9.38 (Lrcip3)		115,392		60,965		54,4
	OF035B Palmdale Rd Slk 4.32 - 8.42 (Crf)		185.000		190,643		
	OF054B Knight Road Slk 2.5 - 8.99 (Lrcip3)		150,000		162,314		
4120164	ROADC - Roads Outside BUA - Formed - Other Funding Jobs		100,000		102,014		
4120165	ROADC - Drainage Built Up Area (Capital) Jobs						
4120103	DC000 Drainage Construction General (Budgeting Only)	'	_				170,
			35,779		_		
	DC001 Lowood Road (Bua) - Drainage Capital				-		35,
4400400	DC044 Narpund Road (Bua) - Drainage Capital		52,547		-		52,
4120166	ROADC - Drainage Outside BUA (Capital)	•					
	DC260 Rocky Gully-Frankland Road (Obua Sealed) - Drainage Capital						_
	DC260A Rocky Gully-Frankland Road Slk5.66 - Repair Culvert		65,000		12,103		52,
	OFDC007A Drainage - Yellanup Road - Slk 23.36 (Lrcip3)		43,315		-		43,
	OFDC033B Drainage - Takalarup Road - Slk 11.48 (Lrcip3)		26,135		_		26,
	OFDC034B Drainage - Syred Road - Slk 9.49 (Lrcip3)		28,375		_		28,
	OFDC055A Drainage - Woogenellup Road - Slk 34.62 (Lrcip3)		_		_		
	OFDC112A Drainage - St Werburghs Road - Slk 4.21 (Lrcip3)		25,765		_		25.
4120167	ROADC - Bridges (Capital)		,				,
4120170	ROADC - Footpaths & Cycleways (Capital) Jobs						
4120170	FC019A Mount Barker Road (Marion St To Montem St) - Verge Treatment	`	2,200				
	FC023A Lord Street (Muir St To Langton Rd) - Verge Treatment		2,400				
	·				_		
	FC029A Montem Street (Menston St To Marmion St) - Verge Treatment		5,000		-		
	FC039A Hassell Street (Nunnarup St To Booth Street) - Verge Treatment		6,500				
	FC039B Hassell Street (Oatlands Rd To Athelton St) - New Shared Path		65,210		62,782		
	FC040A Deane Street (Ormond St - Oatlands Rd) - Path Renewal / Verge Treatment		-		-		
	FC044A Narpund Road (Hassell St To Lot 569) - Verge Treatment		2,200		-		
	FC052A Ingoldby Street - Reseal Footpath From Bunker St To End Of Seal		-		6,670		
	FC070A Eaton Avenue (Langton St To Marion St) - Verge Treatment		2,200		_		
	FC071A Menston Street (Montem St - House #27) - Reseal Pathway		19,310		1,159		18,
	FC071B Menston Street (Mondurup St - Margaret St) - 25Mm Asphalt		_		_		16.
	FC087A Parsons Street (Deane St - Fellowes St) - Pathway Renewal (South) And Verge Treatment (N	orth)	39,586		35,469		
	FC092A Margaret Street (Menston St To 12 Margaret) - Verge Treatment	1	2.200		_ ·		
	FC217A Bonnyup Street (Full Length) - Verge Treatment		2,500		_		
	FC272A Langton Road (Eaton Ave To Lot 212) - Verge Treatment		11,750		_		
	OFFC019 Footpath Renewal - Mount Barker Road, Mount Barker (Lrcip3)		22,127		32.628		
	OFFC028 Footpath Renewal - Ormond Road, Mount Barker (Lrcip3)		55,428		43,839		
	OFFC031 Footpath Renewal - Nunarrup Street, Mount Barker (Lrcip3)		30,388		38,517		
	OFFC044 Footpath Renewal - Narpund / Osborne Road, Mount Barker (Lrcip3)		17,261		16,589		
	OFFC052 Footpath Renewal - Ingoldby Street, Mount Barker (Lrcip3)		30,832		1,280		29
	OFFC328 Mead Street Footpath Upgrade (Lrcip3)		34,860		35,106		
4120175	ROADC - Aerodromes (Capital)		-		-		
4120180	ROADC - Infrastructure Sewerage (Capital)		-		-		
4120181	ROADC - Transfers to Reserve		94,000		94,000		212
4120182	ROADC - Loan Principal Repayments		-		-		
4120190	ROADC - Infrastructure Other (Capital) Jobs						
	OC700 Shire Depot Infrastructure		20,000		15,506		
CADITAL DE	·		.,,,,,,,,,,,,,,,,,,,,,,,,,,,,,,,,,,,,,,				
CAPITAL RE							
5120150	ROADC - Proceeds on Disposal of Assets	-		-		-	
5120151	ROADC - Realisation on Disposal of Assets	-		-		-	
5120155	ROADC - New Loan Borrowings	-		-		-	
5120181	ROADC - Transfers from Reserve	187,000		-		225,000	
SUB-TOTAL		187,000	4,791,567	-	3,235,767	225,000	2,934
	NSTRUCTION - STREETS, ROADS, BRIDGES & DEPOTS	3,399,511	4,791,567	1,945,445	3,235,767	1,966,709	2,934

IAINTEN	ANCE - STREETS ROADS RPINGES & DEDOTS		22/23 d Budget		22/23 Actual		23/24 udget
	ANCE - STREETS, ROADS, BRIDGES & DEPOTS JOB #	Revenue	d Budget Expenditure	Revenue	Actual Expenditure	Revenue	idget Expenditu
0 2 "		\$	\$	\$	\$	\$	\$
PERATING 2120211	B EXPENDITURE ROADM - Road Maintenance Built Up Area - Sealed - Council Funded Jobs						
2120211	DM000 Drainage Maintenance General (Budgeting Only)		36,300		_		36,3
	DM001 Lowood Road (Bua) - Drainage Maintenance		-		773		
	DM002 Muir Street (Bua) - Drainage Maintenance		-		623		
	DM004 Mcdonald Avenue (Bua) - Drainage Maintenance		-		7,926		
	DM029 Montem Street (Bua) - Drainage Maintenance		-		102		
	DM030 Marmion Street (Bua) - Drainage Maintenance DM039 Hassell Street (Bua) - Drainage Maintenance		_		2,353 199		
	DM043 Booth Street (Bua) - Drainage Maintenance				163		
	DM044 Narpund Road (Bua) - Drainage Maintenance		_		4,480		
	DM052 Ingoldby Street (Bua) - Drainage Maintenance		_		1,981		
	DM068 Mondurup Street (Bua) - Drainage Maintenance		-		1,046		
	DM069 Marion Street (Bua) - Drainage Maintenance		-		171		
	DM070 Eaton Avenue (Bua) - Drainage Maintenance		-		306 1 577		
	DM071 Menston Street (Bua) - Drainage Maintenance DM090 Bunker Street (Bua) - Drainage Maintenance		_		1,577 1,067		
	DM092 Margaret Street (Bua) - Drainage Maintenance				2,502		
	DM093 Austin Street (Bua) - Drainage Maintenance		_		963		
	DM094 Pennifold Street (Bua) - Drainage Maintenance		_		807		
	DM095 Martin Street (Bua) - Drainage Maintenance		_		8,236		
	DM096 Warburton Road (Bua) - Drainage Maintenance		-		1,637		
	DM201 Westfield Street (Bua) - Drainage Maintenance		-		86		
	DM202 Arbour Street (Bua) - Drainage Maintenance		-		1,515		
	DM203 Brierley Street (Bua) - Drainage Maintenance		-		938		
	DM227 Hannan Way (Bua) - Drainage Maintenance DM228 Williamson Avenue (Bua) - Drainage Maintenance		_		519		
	DM232 Taylor Road (Bua) - Drainage Maintenance				8,290		
	DM235 First Avenue (Bua) - Drainage Maintenance		_		1,142		
	DM236 Second Avenue (Bua) - Drainage Maintenance		_		636		
	DM238 Fourth Avenue (Bua) - Drainage Maintenance		-		1,884		
	DM240 Sixth Avenue (Bua) - Drainage Maintenance		-		11,440		
	DM242 Coote Street (Bua) - Drainage Maintenance		-		2,030		
	DM261 Oatlands Road (Bua) - Drainage Maintenance		-		552		
	DM263 Mitchell Street (Bua) - Drainage Maintenance DM272 Langton Road (Bua) - Drainage Maintenance		_		9,946 3,634		
	DM326 Braidwood Road (Bua) - Drainage Maintenance				789		
	DM327 Mokare Rise (Bua) - Drainage Maintenance		_		234		
	DM328 Mead Street (Bua) - Drainage Maintenance		_		190		
	DM335 Hambley Street (Bua) - Drainage Maintenance		-		3,691		
	FM000 Footpath Maintenance General (Budgeting Only)		38,500		-		38
	FM001 Lowood Road (Bua) - Footpath Maintenance		-		33,917		15
	FM002 Muir Street (Bua) - Footpath Maintenance FM004 Mcdonald Avenue (Bua) - Footpath Maintenance		_		1,489 2,254		
	FM005 Hassell Avenue (Bua) - Footpath Maintenance				3,447		
	FM019 Mount Barker Road (Bua) - Footpath Maintenance		_		4,609		2
	FM022 Short Street (Bua) - Footpath Maintenance		_		264		,
	FM023 Lord Street (Bua) - Footpath Maintenance		-		6,027		2
	FM028 Ormond Road (Bua) - Footpath Maintenance		-		2,803		
	FM029 Montem Street (Bua) - Footpath Maintenance		-		257		5
	FM030 Marmion Street (Bua) - Footpath Maintenance		-		99		
	FM031 Nunarrup Street (Bua) - Footpath Maintenance FM039 Hassell Street (Bua) - Footpath Maintenance		_		1,731 12,963		6,
	FM040 Deane Street (Bua) - Footpath Maintenance		_		3,123		O,
	FM041 Osborne Road (Bua) - Footpath Maintenance		_		5,314		
	FM043 Booth Street (Bua) - Footpath Maintenance		-		1,179		
	FM044 Narpund Road (Bua) - Footpath Maintenance		-		1,787		2
	FM051 Webster Street (Bua) - Footpath Maintenance		-		614		
	FM052 Ingoldby Street (Bua) - Footpath Maintenance.		-		- 000		
	FM068 Mondurup Street (Bua) - Footpath Maintenance FM069 Marion Street (Bua) - Footpath Maintenance		-		368 584		4
	FM070 Eaton Avenue (Bua) - Footpath Maintenance				327		2,
	FM071 Menston Street (Bua) - Footpath Maintenance		_		3,720		2,
	FM087 Parsons Street (Bua) - Footpath Maintenance		_		907		4
	FM089 Pugh Street (Bua) - Footpath Maintenance		-		692		
	FM092 Margaret Street (Bua) - Footpath Maintenance		-		136		2,
	FM093 Austin Street (Bua) - Footpath Maintenance		-		143		
	FM116 Haese Street (Bua) - Footpath Maintenance		-		402		
	FM216 Fellows Street (Bua) - Footpath Maintenance		-		838		2
	FM217 Bonnyup Street (Bua) - Footpath Maintenance FM227 Hannan Way (Bua) - Footpath Maintenance		_		219		2,
	FM241 Seventh Avenue (Bua) - Footpath Maintenance				390		
	FM261 Oatlands Road (Bua) - Footpath Maintenance		_		2,715		
	FM263 Mitchell Street (Bua) - Footpath Maintenance		_		513		
	FM272 Langton Road (Bua) - Footpath Maintenance		-		4,898		11,
	FM317 Memorial Road (Bua) - Footpath Maintenance		-		1,829		
	FM320 Donnelly Peak View (Bua) - Footpath Maintenance	1	1		214		

MAINTENANCE	- STREETS, ROADS, BRIDGES & DEPOTS)22/23 ed Budget		22/23 Actual		23/24 udget
GL# JOB		Revenue	Expenditure	Revenue	Expenditure	Revenue	Expenditure
		\$	\$	\$	\$	\$	\$
	24 Beech Road (Bua) - Footpath Maintenance		-		99		-
	28 Mead Street (Bua) - Footpath Maintenance 00 Road Maintenance General - Built Up Areas (Budgeting Only)		176,000		800		176,000
	01 Lowood Road (Bua) - Road Maintenance		-		21,844		-
RM0	02 Muir Street (Bua) - Road Maintenance		-		329		-
	04 Mcdonald Avenue (Bua) - Road Maintenance		-		7,778		-
	5A Hassell Avenue (Bua Sealed) - Road Maintenance 23 Lord Street (Bua) - Road Maintenance		-		2,318 188		-
	BA Ormond Road (Bua) - Road Maintenance				3,637		_
	29 Montem Street (Bua) - Road Maintenance		_		257		-
RM030	A Marmion Street (Bua) - Road Maintenance		-		1,187		-
	31 Nunarrup Street (Bua) - Road Maintenance		-		3,880		-
	39 Hassell Street (Bua) - Road Maintenance		-		609		-
	40 Deane Street (Bua) - Road Maintenance 41 Osborne Road (Bua) - Road Maintenance				1,307 1,297		-
	42 Gorman Street (Bua) - Road Maintenance		_		110		-
RM0	43 Booth Street (Bua) - Road Maintenance		-		573		-
	14 Narpund Road (Bua) - Road Maintenance		-		469		-
	A Ingoldby Street (Bua) - Road Maintenance		-		1,748		- 0.500
	68 Mondurup Street (Bua) - Road Maintenance 69 Marion Street (Bua) - Road Maintenance		_		725 211		2,500
	71 Menston Street (Bua) - Road Maintenance				953		_
	38 Jackson Street (Bua) - Road Maintenance		-		70		-
	39 Pugh Street (Bua) - Road Maintenance		-		221		-
	90 Bunker Street (Bua) - Road Maintenance		-		369		-
	92 Margaret Street (Bua) - Road Maintenance 93 Austin Street (Bua) - Road Maintenance		-		283 1,290		-
	94 Pennifold Street (Bua) - Road Maintenance				510		_
	5A Martin Street (Bua) - Road Maintenance		_		3,540		_
RM096	SA Warburton Road (Bua) - Road Maintenance		-		203		-
	15 Athelton Street (Bua) - Road Maintenance		-		268		-
	00 Crane Street (Bua) - Road Maintenance		-		488		-
	01 Westfield Street (Bua) - Road Maintenance 2A Arbour Street (Bua) - Road Maintenance				148 1,435		-
	33 Brierley Street (Bua) - Road Maintenance		_		780		_
	IA Bateman Street (Bua) - Road Maintenance		_		1,435		_
RM2	26 Orient Road (Bua) - Road Maintenance		-		247		-
	27 Hannan Way (Bua) - Road Maintenance		-		2,191		-
	28 Williamson Avenue (Bua) - Road Maintenance 30 Ophir Road (Bua) - Road Maintenance		-		86 247		-
	32 Taylor Road (Bua) - Road Maintenance				1,176		_
	33 Sounness Street (Bua) - Road Maintenance		_		177		_
RM23	5A First Avenue (Bua) - Road Maintenance		-		4,415		-
	39 Fifth Avenue (Bua) - Road Maintenance		-		370		-
	A Seventh Avenue (Bua) - Road Maintenance		-		365		-
	12 Coote Street (Bua) - Road Maintenance 13 De Garis Street (Bua) - Road Maintenance				5,964 185		-
	61 Oatlands Road (Bua) - Road Maintenance		_		3,981		_
	63 Mitchell Street (Bua) - Road Maintenance		-		3,344		-
	72 Langton Road (Bua) - Road Maintenance		-		4,520		-
	17 Memorial Road (Bua) - Road Maintenance		-		1,814		-
	22 Mount Magog Gardens (Bua) - Road Maintenance 24 Beech Road (Bua) - Road Maintenance		-		149 189		-
	24 Beech Road (Bua) - Road Maintenance 26 Braidwood Road (Bua) - Road Maintenance				50		
	27 Mokare Rise (Bua) - Road Maintenance		_		811		_
RM3	28 Mead Street (Bua) - Road Maintenance		-		1,295		_
	35 Hambley Street (Bua) - Road Maintenance		-		4,519		-
	A Town Streets - Mount Barker (Sealed)		-		8,015		-
	A Town Streets - Kendenup (Sealed) A Town Streets - Rocky Gully (Sealed)				320 425		_
	01 Lowood Road North Streetscape - Tree Planting, Mulching & Reticulation		11,000		5,351		5,649
	72 Langton Road Streetscape - Tree Planting		61,000		5,992		55,008
2120212	ROADM - Road Maintenance Built Up Area - Gravel - Council Funded	Jobs					
	B Hassell Avenue (Bua Gravel) - Road Maintenance		-		132		-
	DB Marmion Street (Bua Gravel) - Road Maintenance DB Ingoldby Street (Bua Gravel) - Road Maintenance		-		132 688		•
	B Martin Street (Bua Gravel) - Road Maintenance				448		
	2B Arbour Street (Bua Gravel) - Road Maintenance		_		885		_
	B First Avenue (Bua Gravel) - Road Maintenance		-		1,636		-
	36 Second Avenue (Bua Gravel) - Road Maintenance		-		1,269		-
	37 Third Avenue (Bua Gravel) - Road Maintenance		-		1,452		-
	38 Fourth Avenue (Bua Gravel) - Road Maintenance		-		1,452		-
	40 Sixth Avenue (Bua Gravel) - Road Maintenance IB Seventh Avenue (Bua Gravel) - Road Maintenance				10,191 1,499		_
	45 Newman Street (Bua Gravel) - Road Maintenance		_		1,686		
	36 Lloyd Street (Bua Gravel) - Road Maintenance		_		203		-

ΔΙΝΤΕΝ	ANCE STREETS ROADS BRIDGES & DEPOTS		22/23 d Budget		22/23 Actual	2023/24 Budget	
GL#	ANCE - STREETS, ROADS, BRIDGES & DEPOTS JOB #	Revenue	d Budget		Actual		
GL#	JOB #	Revenue \$	Expenditure \$	Revenue \$	Expenditure \$	Revenue \$	Expenditu \$
120214	ROADM - Road Maintenance Outside BUA - Sealed - Council Funded Jobs	•	•	v	•		
	DM003 Woogenellup Road (Obua Sealed) - Drainage Maintenance		-		368		
	DM006 Beverley Road (Obua Sealed) - Drainage Maintenance		-		5,333		
	DM007 Yellanup Road (Obua Sealed) - Drainage Maintenance		-		1,356		
	DM015 Sturdee Road (Obua Sealed) - Drainage Maintenance		-		324		
	DM019 Mount Barker Road (Obua Sealed) - Drainage Maintenance		-		7,203		
	DM032 Carbarup Road (Obua Sealed) - Drainage Maintenance		-		-		
	DM045A Boyup Road (Obua Sealed) - Drainage Maintenance		-		300		
	DM066A The Springs Road (Obua Sealed) - Drainage Maintenance		-		590		
	DM076A Chauvel Road (Obua Sealed) - Drainage Maintenance		-		86		
	DM112A St Werburghs Road (Obua Sealed) - Drainage Maintenance		-		132		
	DM114A O'Neill Road (Obua Sealed) - Drainage Maintenance		-		762		
	DM139A Mitchell Road (Obua Sealed) - Drainage Maintenance		-		4,799		
	DM260 Rocky Gully-Frankland Road (Obua Sealed) - Drainage Maintenance		_		14,790		
	DM262 Porongurup Road (Obua Sealed) - Drainage Maintenance		_		7,219		
	FM006 Beverley Road (Obua Sealed) - Footpath Maintenance		_		927		
	FM262 Porongurup Road (Obua Sealed) - Footpath Maintenance		_		1,772		
	RM000A Road Maintenance General - Sealed Outside Bua (Budgeting Only)		420,200				690
	RM003 Woogenellup Road (Obua Sealed) - Road Maintenance				72,552		
	RM006 Beverley Road (Obua Sealed) - Road Maintenance		_		5,950		
	RM007 Yellanup Road (Obua Sealed) - Road Maintenance		_		10,674		
	RM008 Spencer Road (Obua Sealed) - Road Maintenance				2,214		
	RM009A Nornalup Road (Obua Sealed) - Road Maintenance				919		
	RM010 Pile Road (Obua Sealed) - Road Maintenance				1,419		
	RM011 Perillup Road (Obua Sealed) - Road Maintenance				257		
	RM012A Red Gum Pass Road (Obua Sealed) - Road Maintenance				4,888		
			_				
	RM013 Martagallup Road (Obus Sealed) - Road Maintenance		-		5,360		
	RM014A Mallawillup Road (Obus Sealed) - Road Maintenance		-		7,414		
	RM015 Sturdee Road (Obua Sealed) - Road Maintenance		-		4,468		
	RM016 Chillinup Road (Obua Sealed) - Road Maintenance		-		7,065		
	RM017 Settlement Road (Obua Sealed) - Road Maintenance		-		5,021		
	RM018A Chorkerup Road (Obua Sealed) - Road Maintenance		-		19,663		
	RM019 Mount Barker Road (Obua Sealed) - Road Maintenance		-		8,700		
	RM024A Jackson Road (Obua Sealed) - Road Maintenance		-		374		
	RM025 Bolganup Road (Obua Sealed) - Road Maintenance		-		438		
	RM026 Angwin Park Road (Obua Sealed) - Road Maintenance		-		625		
	RM027A Woodlands Road (Obua Sealed) - Road Maintenance		-		1,862		
	RM032 Carbarup Road (Obua Sealed) - Road Maintenance		-		24,501		
	RM033A Takalarup Road (Obua Sealed) - Road Maintenance		-		8,024		
	RM035A Palmdale Road (Obua Sealed) - Road Maintenance		-		1,966		
	RM045A Boyup Road (Obua Sealed) - Road Maintenance		-		2,649		
	RM047A Lake Matilda Road (Obua Sealed) - Road Maintenance		-		3,123		
	RM061A Eulup-Manurup Road (Obua Sealed) - Road Maintenance		-		2,884		
	RM062A Quangellup Road (Obua Sealed) - Road Maintenance		-		1,818		
	RM063A Wilson Road (Obua Sealed) - Road Maintenance		-		1,584		
	RM066A The Springs Road (Obua Sealed) - Road Maintenance		-		800		
	RM067A Blue Lake Road (Obua Sealed) - Road Maintenance		-		50		
	RM076A Chauvel Road (Obua Sealed) - Road Maintenance		-		2,060		
	RM077A Jutland Road (Obua Sealed) - Road Maintenance		_		447		
	RM102 Bangalup Road (Obua Sealed) - Road Maintenance		_		6,773		
	RM111A Pardelup Road (Obua Sealed) - Road Maintenance		_		654		
	RM112A St Werburghs Road (Obua Sealed) - Road Maintenance		_		3,665		
	RM114A O'Neill Road (Obua Sealed) - Road Maintenance		_		6,449		
	RM120A Surrey Downs Road (Obua Sealed) - Road Maintenance		_		558		
	RM139A Mitchell Road (Obua Sealed) - Road Maintenance				772		
	RM142A Poorarecup Road (Obua Sealed) - Road Maintenance				186		
	RM144A Jones Road (Obua Sealed) - Road Maintenance				9,408		
	RM155 Castle Rock Road (Obua Sealed) - Road Maintenance				214		
	RM180 Moorilup Road (Obua Sealed) - Road Maintenance				2,486		
	RM196 Tower Road (Obua Sealed) - Road Maintenance				2,400 5,875		
	RM260 Rocky Gully-Frankland Road (Obua Sealed) - Road Maintenance				2,652		
	RM262 Porongurup Road (Obua Sealed) - Road Maintenance				23,504		
	RM318 Stoney Creek Road (Obua Sealed) - Road Maintenance		- 1		6,638		
	RM337 Crofts Rise (Obua Sealed) - Road Maintenance		-		737 1,295		

AINTEN	IANCE - STREETS, ROADS, BRIDGES & DEPOTS			22/23 d Budget		22/23 Actual		23/24 udget
GL#	JOB #		Revenue	Expenditure	Revenue	Expenditure	Revenue	Expenditu
OL#	00B#		\$	\$	\$	\$	\$	\$
120215	ROADM - Road Maintenance Outside BUA - Gravel - Council Funded	Jobs						
	DM033B Takalarup Road (Obua Gravel) - Drainage Maintenance			-		828 344		
	DM049 Turpin Road North (Obua Gravel) - Drainage Maintenance DM050 Turpin Road (Obua Gravel) - Drainage Maintenance			_		416		
	DM053 Barrow Road (Obua Gravel) - Drainage Maintenance			_		983		
	DM054 Knight Road (Obua Gravel) - Drainage Maintenance			_		124		
	DM055 Woogenellup Road North (Obua Gravel) - Drainage Maintenance			-		171		
	DM057 Healy Road (Obua Gravel) - Drainage Maintenance			-		719		
	DM060 Harvey Road (Obua Gravel) - Drainage Maintenance DM066B The Springs Road (Obua Gravel) - Drainage Maintenance			-		9,890		
	DM067B Blue Lake Road (Obua Gravel) - Drainage Maintenance					4,751 171		
	DM072 Halsey Road (Obua Gravel) - Drainage Maintenance			_		1,845		
	DM075B Beattie Road (Obua Gravel) - Drainage Maintenance			_		609		
	DM076B Chauvel Road (Obua Gravel) - Drainage Maintenance			-		81		
	DM077B Jutland Road (Obua Gravel) - Drainage Maintenance			-		890		
	DM079 Fisher Road (Obua Gravel) - Drainage Maintenance DM082 Crockerup Road (Obua Gravel) - Drainage Maintenance			-		66 703		
	DM114B O'Neill Road (Obua Gravel) - Drainage Maintenance					1,159		
	DM119B Spring Road (Obua Gravel) - Drainage Maintenance			_		326		
	DM120B Surrey Downs Road (Obua Gravel) - Drainage Maintenance			_		342		
	DM126 Luscombe Road (Obua Gravel) - Drainage Maintenance			-		3,504		
	DM136 Bevan Road (Obua Gravel) - Drainage Maintenance			-		1,677		
	DM138 Brunton Road (Obus Gravel) - Drainage Maintenance			-		43		
	DM139B Mitchell Road (Obua Gravel) - Drainage Maintenance DM140B Pavlovich Road (Obua Gravel) - Drainage Maintenance			_		393 599		
	DM142B Poorarecup Road (Obua Gravel) - Drainage Maintenance			_		902		
	DM148 Narrikup Road (Obua Gravel) - Drainage Maintenance			_		1,018		
	DM159 Armstrong Road (Obua Gravel) - Drainage Maintenance			-		2,982		
	DM160 Rogers Road (Obua Gravel) - Drainage Maintenance			-		3,104		
	DM174 Bunker Road (Obua Gravel) - Drainage Maintenance			-		1,223		
	DM254 Bridges Road (Obua Gravel) - Drainage Maintenance DM299 Pettit Rise (Obua Gravel) - Drainage Maintenance			_		804 1,090		
	DM333 Wallinger Road (Obua Gravel) - Drainage Maintenance			_		2,720		
	RM000B Road Maintenance General - Gravel Outside Bua (Budgeting Only)			1,364,700		-		2,021
	RM009B Normalup Road (Obua Gravel) - Road Maintenance			_		13,067		
	RM012B Red Gum Pass Road (Obua Gravel) - Road Maintenance			-		8,210		
	RM014B Mallawillup Road (Obua Gravel) - Road Maintenance			-		5,142		
	RM018B Chorkerup Road (Obua Gravel) - Road Maintenance RM021 Young Road (Obua Gravel) - Road Maintenance			-		11,772 501		
	RM024B Jackson Road (Obua Gravel) - Road Maintenance			_		6,998		
	RM027B Woodlands Road (Obua Gravel) - Road Maintenance			_		14,118		
	RM033B Takalarup Road (Obua Gravel) - Road Maintenance			_		18,847		
	RM034 Syred Road (Obua Gravel) - Road Maintenance			-		17,208		
	RM035B Palmdale Road (Obua Gravel) - Road Maintenance			-		44,866		
	RM036 Stirling School Road (Obua Gravel) - Road Maintenance			-		11,041		
	RM037 Bloxidge Road (Obua Gravel) - Road Maintenance RM038 Branson Road (Obua Gravel) - Road Maintenance			_		8,931 6,684		
	RM045B Boyup Road (Obua Gravel) - Road Maintenance			_		9,550		
	RM046 Martagallup-Tenterden Road (Obua Gravel) - Road Maintenance			_		11,728		
	RM047B Lake Matilda Road (Obua Gravel) - Road Maintenance			_		15,347		
	RM048 Sidcup Road (Obua Gravel) - Road Maintenance			-		11,080		
	RM049 Turpin Road North (Obua Gravel) - Road Maintenance			-		39,184		
	RM050 Turpin Road (Obua Gravel) - Road Maintenance RM053 Barrow Road (Obua Gravel) - Road Maintenance			_		2,619 2,163		
	RM055 Barrow Road (Obua Gravel) - Road Maintenance RM054 Knight Road (Obua Gravel) - Road Maintenance			_		31,627		
	RM055 Woogenellup Road North (Obua Gravel) - Road Maintenance			_		38,270		
	RM056 Washpool Road (Obua Gravel) - Road Maintenance			-		930		
	RM057 Healy Road (Obua Gravel) - Road Maintenance			-		19,544		
	RM058 Lake Barnes Road (Obua Gravel) - Road Maintenance			-		8,601		
	RM059 Reynolds Road (Obus Gravel) - Road Maintenance			-		1,268		
	RM060 Harvey Road (Obua Gravel) - Road Maintenance RM061B Eulup-Manurup Road (Obua Gravel) - Road Maintenance					13,815 3,120		
	RM062B Quangellup Road (Obua Gravel) - Road Maintenance			_		3,120		
	RM063B Wilson Road (Obua Gravel) - Road Maintenance			-		1,135		
	RM064 Kwornicup Road (Obua Gravel) - Road Maintenance			-		8,440		
	RM065 Perillup South Road (Obua Gravel) - Road Maintenance			-		390		
	RM066B The Springs Road (Obua Gravel) - Road Maintenance			-		33,633		
	RM067B Blue Lake Road (Obua Gravel) - Road Maintenance RM072 Halsey Road (Obua Gravel) - Road Maintenance			_		5,938 13,893		
	RM072 Haisey Road (Obua Gravel) - Road Maintenance RM073 Todd Road (Obua Gravel) - Road Maintenance			_		2,237		
	RM074 Monash Road (Obua Gravel) - Road Maintenance			_		739		
	RM075B Beattie Road (Obua Gravel) - Road Maintenance			_		7,910		
	RM076B Chauvel Road (Obua Gravel) - Road Maintenance			-		4,599		
	RM077B Jutland Road (Obua Gravel) - Road Maintenance			-		10,848		
	RM078 Jellicoe Road (Obua Gravel) - Road Maintenance			-		593		
	RM079 Fisher Road (Obua Gravel) - Road Maintenance			-		2,880		
	RM080 Gough Road (Obua Gravel) - Road Maintenance RM081 Lake Katherine Road (Obua Gravel) - Road Maintenance			-		1,407 1,107		

INTENA	NCE - STREETS, ROADS, BRIDGES & DEPOTS		22/23 d Budget		22/23 Actual		23/24 udget
	JOB #	Revise	Expenditure	Revenue	Expenditure	Revenue	Laget Expenditu
GL#	JOB #	Revenue \$	\$	\$	\$	\$	\$
	RM082 Crockerup Road (Obua Gravel) - Road Maintenance		_	<u> </u>	4.083	•	
	RM083 Sanders Road (Obua Gravel) - Road Maintenance		_		7,906		
	RM084 Costello Road (Obua Gravel) - Road Maintenance		-		4,768		
	RM085 View Range Road (Obua Gravel) - Road Maintenance		_		17,782		
	RM086 Duck Road (Obua Gravel) - Road Maintenance		_		1,158		
	RM091 Trent Road (Obua Gravel) - Road Maintenance		_		93		
F	RM096B Warburton Road (Obua Gravel) - Road Maintenance		_		186		
	RM097 Watermans Road (Obua Gravel) - Road Maintenance		-		8,658		
	RM098 Old Coach Road (Obua Gravel) - Road Maintenance		-		4,480		
F	RM100A Mill Road (Obua Gravel) - Road Maintenance		-		309		
	RM101 Rocky Gully Road (Obua Gravel) - Road Maintenance		-		2,303		
	RM104 Quindabellup North Road (Obua Gravel) - Road Maintenance		-		29,753		
	RM109 Clear Hills Road (Obua Gravel) - Road Maintenance		-		145		
	RM110 Simpson Road (Obua Gravel) - Road Maintenance		-		2,705		
	RM112B St Werburghs Road (Obua Gravel) - Road Maintenance		-		6,061		
	RM113A Hay River Road (Obua Gravel) - Road Maintenance		-		9,338		
F	RM114B O'Neill Road (Obua Gravel) - Road Maintenance		-		8,006		
	RM117 Millinup Road (Obua Gravel) - Road Maintenance		-		16,448		
	RM118 Morande Road (Obua Gravel) - Road Maintenance		-		673		
	RM119A Spring Road (Obua Gravel) - Road Maintenance		-		1,962		
	RM120B Surrey Downs Road (Obua Gravel) - Road Maintenance		-		1,103		
F	RM121A Greenhills Road (Obua Gravel) - Road Maintenance		-		278		
	RM122 Red Hill Road (Obua Gravel) - Road Maintenance		-		921		
	RM125 Sixpenny Road (Obua Gravel) - Road Maintenance		-		2,081		
	RM126 Luscombe Road (Obua Gravel) - Road Maintenance		-		18,337		
	RM127 Shanhun Road (Obua Gravel) - Road Maintenance		-		278		
	RM128 Arnolds Road (Obua Gravel) - Road Maintenance		-		12,629		
	RM129 Coopers Road (Obua Gravel) - Road Maintenance		-		1,628		
	RM131 Burnside Road (Obua Gravel) - Road Maintenance		-		1,225		
	RM136 Bevan Road (Obua Gravel) - Road Maintenance		-		1,550		
F	RM137A Tingelup Road (Obua Gravel) - Road Maintenance		-		257		
	RM138 Brunton Road (Obua Gravel) - Road Maintenance		-		1,004		
	RM139B Mitchell Road (Obua Gravel) - Road Maintenance		-		1,157		
F	RM140A Pavlovich Road (Obua Gravel) - Road Maintenance		-		8,900		
	RM141 Whitworth Road (Obua Gravel) - Road Maintenance		-		3,298		
	RM142B Poorarecup Road (Obua Gravel) - Road Maintenance		-		2,710		
	RM144B Jones Road (Obua Gravel) - Road Maintenance		-		2,347		
F	RM146A Wragg Road (Obua Gravel) - Road Maintenance		-		3,269		
	RM148 Narrikup Road (Obua Gravel) - Road Maintenance		-		13,992		
	RM150A Kidman Road (Obua Gravel) - Road Maintenance		-		1,179		
	RM151A Stothard Road (Obua Gravel) - Road Maintenance		-		831		
ŀ	RM153A Mills Road (Obua Gravel) - Road Maintenance		-		1,555		
	RM159 Armstrong Road (Obua Gravel) - Road Maintenance		-		684		
	RM160 Rogers Road (Obua Gravel) - Road Maintenance		-		2,227		
	RM170 Randell Road (Obua Gravel) - Road Maintenance		-		4,072		
	RM174 Bunker Road (Obua Gravel) - Road Maintenance		-		10,845		
	RM176 Hobbs Road (Obua Gravel) - Road Maintenance		-		2,192		
	RM177 Ward Road (Obua Gravel) - Road Maintenance		-		2,463		
ŀ	RM178A Craddock Road (Obua Gravel) - Road Maintenance		-		1,934		
	RM179 Riches Road (Obua Gravel) - Road Maintenance		-		1,771		
	RM184 Stirlings Road (Obua Gravel) - Road Maintenance		-		2,871		
	RM185 Harwood Road (Obua Gravel) - Road Maintenance		-		1,497		
	RM190 Ball Road (Obua Gravel) - Road Maintenance		-		100		
	RM194 Holmes Road (Obua Gravel) - Road Maintenance		-		1,207		
	RM197 Teddington Road (Obua Gravel) - Road Maintenance		-		228		
_	RM198 Seymour Road (Obua Gravel) - Road Maintenance		-		6,914		
	RM204B Bateman Street (Obua Gravel) - Road Maintenance		-		86		
H	RM218B Mills Street (Obua Gravel) - Road Maintenance		-		695		
	RM219 Pearce Road (Obua Gravel) - Road Maintenance		-		200		
	RM220 Amarillup Road (Obua Gravel) - Road Maintenance		-		3,363		
	RM225 Cooper Road (Obua Gravel) - Road Maintenance		-		1,095		
_	RM229 Williams Road (Obua Gravel) - Road Maintenance		-		1,315		
F	RM231A Mccook Road (Obua Gravel) - Road Maintenance		-		629		
	RM234 Kirkwood Road (Obua Gravel) - Road Maintenance		-		2,709		
	RM246 Wandoo Road (Obua Gravel) - Road Maintenance		-		973		
	RM250 Smuts Road (Obua Gravel) - Road Maintenance		-		1,452		
	RM252 Harding Road (Obua Gravel) - Road Maintenance		-		394		
	RM253 Hughes Road (Obua Gravel) - Road Maintenance		-		451		
	RM259 Nindiup Road (Obua Gravel) - Road Maintenance		-		738		
	RM265 Rawlinson Road (Obua Gravel) - Road Maintenance		-		1,156		
	RM268 The Pass Road (Obua Gravel) - Road Maintenance		-		2,878		
	RM276 Hudson Road (Obua Gravel) - Road Maintenance		-		371		
	RM277 Wansbrough Walk (Obua Gravel) - Road Maintenance		-		535		
	RM278 Mira Flores Avenue (Obua Gravel) - Road Maintenance		-		814		
	RM282 Yerriminup Road (Obua Gravel) - Road Maintenance		-		464		
	RM297 Ferry Road (Obua Gravel) - Road Maintenance		-		1,374 231		
	RM298 Bannister Hill Road (Obua Gravel) - Road Maintenance						

IAINTEN	ANCE -	STREETS, ROADS, BRIDGES & DEPOTS		2/23 d Budget		22/23 Actual		23/24 idget
GL#	JOB#		Revenue	Expenditure	Revenue	Expenditure	Revenue	Expenditu
	RM300	Scott Road (Obua Gravel) - Road Maintenance	\$	\$	\$	\$ 388	\$	\$
		Settlement Road East (Obua Gravel) - Road Maintenance		-		3,963		
		Millinup Pass Road (Obua Gravel) - Road Maintenance		-		2,167		
		Yallambe Road (Obua Gravel) - Road Maintenance		-		772		
		Hope Valley View (Obua Gravel) - Road Maintenance		-		399		
		Crystal Brook Road (Obua Gravel) - Road Maintenance Wyuna Heights (Obua Gravel) - Road Maintenance		-		408 336		
		Duggan Road (Obua Gravel) - Road Maintenance		_		1,549		
		West Beattie Road (Obua Gravel) - Road Maintenance		_		539		
		Siding Road (Obua Gravel) - Road Maintenance		_		93		
		Wallinger Road (Obua Gravel) - Road Maintenance		_		1,891		
	RM347	Pickles Road (Obua Gravel) - Road Maintenance		-		1,013		
	RM349	Wilcox Road (Obua Gravel) - Road Maintenance		-		79		
2120216	D144000	ROADM - Road Maintenance Outside BUA - Formed - Council Funded Jobs				4.007		
		Mill Road (Obua Formed) - Drainage Maintenance		-		1,387		
		Pearce Road (Obua Formed) - Drainage Maintenance Mitchell Road (Obua Formed) - Drainage Maintenance		_		2,134 284		
		Omrah Road (Obua Formed) - Drainage Maintenance		_		66		
		Duthie Road (Obua Formed) - Drainage Maintenance		_		765		
		Mcmahon Road (Obua Formed) - Drainage Maintenance		_		6,710		
		Marks Road (Obua Formed) - Drainage Maintenance		-		2,301		
	DM247	Collins Road (Obua Formed) - Drainage Maintenance		-		982		
		Mildura Road (Obua Formed) - Drainage Maintenance		-		6,371		
		Higgins Street (Obua Formed) - Drainage Maintenance		-		89		
		Newman Road (Obua Formed) - Drainage Maintenance		-		405		
		Road Maintenance General - Formed Outside Bua (Budgeting Only)		127,600		- 2700		127
		Mill Road (Obua Formed) - Road Maintenance Quindabellup South Road (Obua Formed) - Road Maintenance		-		3,799		
		Pardelup Road (Obua Formed) - Road Maintenance		-		152 1,032		
		Hay River Road (Obua Formed) - Road Maintenance		_		775		
		O'Neill Road (Obua Formed) - Road Maintenance		_		821		
		Bails Road (Obua Formed) - Road Maintenance		_		410		
		Pugh Road (Obua Formed) - Road Maintenance		_		1,982		
	RM132	Pearce Road (Obua Formed) - Road Maintenance		-		155		
	RM134	St Jack Road (Obua Formed) - Road Maintenance		-		1,556		
		Steicke Road (Obua Formed) - Road Maintenance		-		383		
		Mitchell Road (Obua Formed) - Road Maintenance		-		125		
		Pavlovich Road (Obua Formed) - Road Maintenance		-		1,757		
		Belfield Road (Obus Formed) - Road Maintenance		-		1,171		
		Jones Road (Obua Formed) - Road Maintenance Omrah Road (Obua Formed) - Road Maintenance		_		332 366		
		Magpie Hill Road (Obua Formed) - Road Maintenance		_		371		
		Ford Road (Obua Formed) - Road Maintenance		_		132		
		Kalgan Plains Road (Obua Formed) - Road Maintenance		_		1,203		
	RM161	Lionetti Road (Obua Formed) - Road Maintenance		-		186		
	RM162	Townshend Road (Obua Formed) - Road Maintenance		-		1,340		
		Duthie Road (Obua Formed) - Road Maintenance		-		3,891		
		Mcmahon Road (Obua Formed) - Road Maintenance		-		5,057		
		Mcwilliams Road (Obua Formed) - Road Maintenance		-		86		
		Caldwell Road (Obua Formed) - Road Maintenance		-		129 2,075		
		Marks Road (Obua Formed) - Road Maintenance Gills Road (Obua Formed) - Road Maintenance		_		2,073		
		Wamballup Road (Obua Formed) - Road Maintenance		_		385		
		Gorton Road (Obua Formed) - Road Maintenance		_		195		
		Happy Valley Road (Obua Formed) - Road Maintenance		-		2,568		
	RM178B	Craddock Road (Obua Formed) - Road Maintenance		_		486		
	RM181	Skinner Road (Obua Formed) - Road Maintenance		-		464		
		Hawker Road (Obua Formed) - Road Maintenance		-		791		
		Elliott Road (Obua Formed) - Road Maintenance		-		464		
		Goundrey Road (Obua Formed) - Road Maintenance		-		830		
		Woodville Road (Obua Formed) - Road Maintenance		-		9,817		
		Greeuw Road (Obua Formed) - Road Maintenance Webb Road (Obua Formed) - Road Maintenance		-		1,527 286		
		Mccook Road (Obua Formed) - Road Maintenance				188		
		Collins Road (Obua Formed) - Road Maintenance		_		1,653		
		Ross Road (Obua Formed) - Road Maintenance		_		1,427		
		Renmark Road (Obua Formed) - Road Maintenance		_		1,083		
		Mildura Road (Obua Formed) - Road Maintenance		_		412		
	RM264	Higgins Street (Obua Formed) - Road Maintenance		-		148		
		Carr Road (Obua Formed) - Road Maintenance		-		371		
		Newman Road (Obua Formed) - Road Maintenance		-		2,065		
		Williss Road (Obua Formed) - Road Maintenance		-		889		
		Newdegate Road (Obua Formed) - Road Maintenance		-		889		
		Creek Road (Obua Formed) - Road Maintenance		-		1,353		
		Morpeth Street (Obus Formed) - Road Maintenance		-		279		
		James Road (Obua Formed) - Road Maintenance Dunn Road (Obua Formed) - Road Maintenance		-		186 278		
		Halden Road (Obua Formed) - Road Maintenance				278		

		ı		2/23		22/23		23/24
MAINTEN	IANCE - STREETS, ROADS, BRIDGES & DEPOTS		Revised	l Budget	YTD	Actual	Βι	dget
GL#	JOB#		Revenue	Expenditure	Revenue	Expenditure	Revenue	Expenditur
	RM323 Hackett Swamp Road (Obua Formed) - Road Maintenance		\$	\$	\$	\$ 1,426	\$	\$
	RM345 Horne Road (Obua Formed) - Road Maintenance			_		702		
	RM358 Scott North Road (Obua Formed) - Road Maintenance			_		259		
2120209	ROADM - Bridge Maintenance - Built Up Areas	Jobs				200		
2120200	ROADM - Bridge Maintenance - Outside BUA	Jobs						
2120210	MB061 Bridge Maintenance - Eulup-Manurup Road	0003		1,000		1,720		2,00
2120217	ROADM - Ancillary Maintenance - Built Up Areas			1,000		1,720		2,00
2120217	ROADM - Ancillary Maintenance - Outside BUA			_		_		_
2120219	ROADM - Road Maintenance Built Up Area - Sealed - Flood Damage	Jobs						
2120222	ROADM - Road Maintenance Outside BUA - Sealed - Flood Damage	Jobs						
	RMF000A Road Flood Maintenance General - Sealed Roads (Budgeting And Contractor (0003		93,646		_		37,50
	RMF007 Yellanup Road (Obua Sealed) - Unapproved Flood Damage Maintenance			30,040		4,912		37,00
	RMF017 Settlement Road (Obua Sealed) - Flood Damage Maintenance					291		
	RMF102 Bangalup Road (Obua Sealed) - Flood Damage Maintenance			-		258		-
				-				-
	RMF114A O'Neill Road (Obua Sealed) - Flood Damage Maintenance	laha.		-		150		-
2120223	ROADM - Road Maintenance Outside BUA - Gravel - Flood Damage	Jobs		1,000,005		50,000		740.5
	RMF000 Road Flood Maintenance General - Gravel Roads (Budgeting And Contractor (1,666,925		56,360		712,5
	RMF117 Millinup Road (Obua Gravel) - Unapproved Flood Damage Maintenance			-		3,328		-
2120224	ROADM - Road Maintenance Outside BUA - Formed - Flood Damage	Jobs						
	RMF157 Kalgan Plains Road (Obua Formed) - Flood Damage Maintenance			-		141		-
2120220	ROADM - Road Maintenance Built Up Area - Gravel - Flood Damage	Jobs						
2120231	ROADM - Street Sweeping/Cleaning			15,000		17,640		15,0
2120232	ROADM - Crossover Council Contribution			3,000		170		3,0
2120233	ROADM - Rural Road Numbering Program			1,000		-		1,0
2120234	ROADM - Street Lighting			70,000		69,299		70,0
2120235	ROADM - Traffic Signs/Equipment (Safety)			15,000		3,087		10,0
2120252	ROADM - Consultants			5,000		12,220		50,0
2120265	ROADM - Maintenance/Operations	Jobs		.,		, .		, .
	W700 Shire Depot			15,000		123,704		115,8
2120285	ROADM - Legal Expenses			30,000		12,961		15,00
2120286	ROADM - Workshop/Depot Expensed Equipment			20,000		8,531		20,00
2120287	ROADM - Workshop beport Expensed Equipment			10,000		2,402		5,0
2120287	ROADM - Other Expenses ROADM - Depot Building Operations	Jobs		10,000		2,402		5,0
2120200	BO700 Shire Depot Buildings - Building Operations	3003		15,000		16,024		15,0
2120289	ROADM - Depot Building Maintenance	Jobs		15,000		10,024		10,0
1120203		3005		E 000		4 255		2 5
0400004	BM700 Shire Depot Buildings - Building Maintenance			5,000		4,255		2,5
2120291	ROADM - Loss on Disposal of Assets			- 4 400 700		4 405 000		4 000 0
2120292	ROADM - Depreciation			4,433,733		4,405,303		4,660,8
2120299	ROADM - Administration Allocated			204,648		225,457		259,1
PERATIN 3120200	G REVENUE ROADM - Street Lighting Subsidy		_		_		_	
3120200	ROADM - Street Lighting Subsidy ROADM - Road Contribution Income		1,643,179		33,069		525,000	
3120202	ROADM - Road Contribution medite ROADM - Commissions		1,040,173		55,005		525,000	
3120202	ROADM - Commissions ROADM - Direct Road Grant (MRWA)		235,000		254,900		266,207	
3120210	, ,				254,900			
	ROADM - Sale of Minor Equipment and Scrap		5,000				1,000	
3120235 3120290	ROADM - Other Income		-		7,603		-	
3120290	ROADM - Profit on Sale of Assets		-		-		-	
JB-TOTA	L		1,883,179	8,839,252	295,799	6,506,064	792,207	9,208,1
APITAL E	<u>XPENDITURE</u>							
APITAL R	EVENUE							
UB-TOTA	L		-	-	•	-	•	
	AINTENANCE - STREETS, ROADS, BRIDGES & DEPOTS ANCE		1,883,179	8,839,252	295,799	6,506,064	792,207	9,208,

		202	2/23	202	2/23	202	3/24
ROAD PLANT			Budget	YTD A	Actual	Budget	
GL# JOI	B#	Revenue \$	Expenditure \$	Revenue \$	Expenditure \$	Revenue \$	Expenditure \$
OPERATING EX	PENDITURE	*	*	· · ·	,	,	<u> </u>
2120391	PLANT - Loss on Disposal of Assets		22,489		-		-
2120399	PLANT - Administration Allocated		1,888		2,081		2,48
OPERATING RE	<u>VENUE</u>						
3120390	PLANT - Profit on Disposal of Assets	20,870		15,835		19,603	
SUB-TOTAL		20,870	24,377	15,835	2,081	19,603	2,48
CAPITAL EXPE	NDITURE						
4120330	PLANT - Plant & Equipment (Capital)		823,130		575,087		145,00
4120381	PLANT - Transfers to Reserve		550,000		550,000		-
CAPITAL REVE	<u>NUE</u>						
5120350	PLANT - Proceeds on Disposal of Assets	187,000		136,364		60,000	
5120351	PLANT - Realisation on Disposal of Assets	(187,000)		(136,364)		(60,000)	
5120381	PLANT - Transfers from Reserve	831,515		733,261		188,796	
SUB-TOTAL		831,515	1,373,130	733,261	1,125,087	188,796	145,00
TOTAL - POAD	PLANT PURCHASES	852,385	1,397,507	749,096	1,127,167	208,399	147,48

		202	2/23	202	2/23	202	3/24
TRAFFIC C	ONTROL (VEHICLE LICENSING)	Revised	l Budget	YTD A	Actual	Bud	lget
GL# JO	B#	Revenue \$	Expenditure \$	Revenue \$	Expenditure \$	Revenue \$	Expenditure \$
OPERATING I	EXPENDITURE						
2120500	LICENSING - Employee Costs		77,661		79,196		81,286
2120504	LICENSING - Training & Development		2,000		2,951		2,000
2120508	LICENSING - Other Employee Expenses		2,270		1,072		2,367
2120509	LICENSING - Travel & Accommodation		2,000		1,213		2,000
2120599	LICENSING - Administration Allocated		135,774		149,578		158,055
OPERATING I	REVENUE						
3120501	LICENSING - Reimbursements	-		1,748		2,000	
3120502	LICENSING - Transport Licensing Commission	103,000		97,242		100,000	
3120535	LICENSING - Other Income	1,000		854		1,000	
SUB-TOTAL		104,000	219,705	99,844	234,009	103,000	245,708
CAPITAL EXP	<u>PENDITURE</u>						
CAPITAL REV	<u>/ENUE</u>						
SUB-TOTAL		-	-	-	-	-	
TOTAL TOAL	FFIC CONTROL (VEHICLE LICENSING)	104,000	219,705	99,844	234,009	103,000	245,708

		202	2/23	202	2/23	202	23/24
RURAL SEF	RVICES	Revised	Budget	YTD /	Actual	Bu	dget
GL# JO)B#	Revenue	Expenditure	Revenue	Expenditure	Revenue	Expenditure
		\$	\$	\$	\$	\$	\$
OPERATING E	<u>EXPENDITURE</u>						
2130104	RURAL - Training & Development		-		55		-
2130111	RURAL - Noxious Weed Control		31,000		-		31,000
2130112	RURAL - Feral Pig Control		70,000		84,639		70,000
2130199	RURAL - Administration Allocated		8,292		9,134		10,799
OPERATING I	REVENUE						
3130136	RURAL - Feral Pig Group Income	70,000		90,420		70,000	
SUB-TOTAL		70,000	109,292	90,420	93,828	70,000	111,799
CAPITAL EXP	PENDITURE						
CAPITAL REV	/ENUE						
SUB-TOTAL		-	-	-	-		-
TOTAL - RUR	AL SERVICES	70,000	109,292	90,420	93,828	70,000	111,799

	r		2/23	2022	2/23	202	23/24
TOURISM A	AND AREA PROMOTION	Revised	l Budget	YTD A	Actual	Bu	dget
GL#	JOB#	Revenue \$	Expenditure \$	Revenue \$	Expenditure \$	Revenue \$	Expenditur \$
OPERATING	EXPENDITURE	· · ·	· ·	V	T	.	_
2130211	TOUR - Visitor Centre Contribution		28,840		26,935		32,00
2130240	TOUR - Public Relations & Area Promotion		14,340		12,840		47,6
2130241	TOUR - Subscriptions & Memberships		59,500		36,495		20,0
2130242	TOUR - Festivals & Events Jobs		,		,		
	GETOU01 Gsdc Wine Industry Support / Mountains & Murals - Grant Exper	nditure	2.000		7.000		_
	TOU000 Fesitivals & Events - In-Kind Contributions		1,000		1,877		2,0
2130246	TOUR - Projects, Programs & Activities		,,,,,,		,,		_,-
	OP640A Albany Hwy - Tree Planting (Lrcip)		_		4,206		_
	GETOU04 Road, Directional And Interpretive Signage - Mt Barker Hill (Lrcip	13)	_		1,200		_
2130252	TOUR - Consultants	,0)	_		_		50,0
2130265	TOUR - Maintenance/Operations				_		7,0
2130287	TOUR - Other Expenses		_				7,0
2130287	TOUR - Building Operations Jobs		-		- 1		_
2130200	BO800 Mount Barker Railway Station - Tourist Bureau - Building Operat	iono	E 000		3,322		E 0
0420000		IONS	5,000		3,322		5,0
2130289	TOUR - Building Maintenance Jobs		F 000		40.050		- 0
0400000	BM800 Mount Barker Railway Station - Tourist Bureau - Building Maintel	nance	5,000		10,353		5,0
2130292	TOUR - Depreciation		30,457		22,952		23,9
2130299	TOUR - Administration Allocated		18,728		20,633		23,9
OPERATING	REVENUE						
3130200	TOUR - Contributions & Donations	-		7,000		-	
3130210	TOUR - Grants Jobs						
	GI640A Capital Grant - Lrcip1 - Albany Highway Tree Planting/Fencing	_		7,302		_	
	GI640B Capital Grant - Lrcip1 - Albany Highway Mural Wall	_		1,505		_	
	GI640C Capital Grant - Lrcip1 - Albany Highway Visitor Carpark	_		8,934		_	
	GI640E Albany Hwy Inf - Fencing (Lrcip) - Grant Income	_		2,932		_	
(GIOFTOU03 Lighting Of Public Open Spaces & Buildings - Grant Income (Lrc	55.000		25.000		30.000	
	GITOU04 Grant Income - Signage - Mt Barker Hill (Lrcip3)	-		-		-	
3130220	TOUR - Fees & Charges	1.000		_		_	
3130221	TOUR - Caravan Park Fees	1,000					
3130221	TOUR - Other Income			_			
0100200	room - Other moonie	_		_		-	
SUB-TOTAL		56,000	164,865	52,672	146,613	30,000	216,5
CAPITAL EXI	PENDITURE						
4130214	TOUR - Buildings Non Specialised (Capital) Jobs						
4130290	TOUR - Infrastructure Other (Capital) Jobs						
+100230	OC640C Albany Hwy Inf - Visitor Carpark (Lrcip)				_		
	OC640E Albany Hwy Inf - Fencing (Lrcip)						
	OC640G Albany Hwy Infrastructure - Train Mural Wall (To Be Confirmed)						50.0
	OFTOU03 Lighting Of Public Open Spaces & Buildings (Incl Christmas Tree	e Etc) (Lrcip3)	55,000		54,474		
CAPITAL RE	VENUE						
SUB-TOTAL			55,000		54,474		50,0
COD-IOIAL	L.	-	33,000	-	77,77		30,0

BUILDING CONTROL GL # JOB #							23/24
GL# JOB#		Revised	l Budget	YTD /	Actual	Bu	dget
		Revenue	Expenditure	Revenue	Expenditure	Revenue	Expenditure
		\$	\$	\$	\$	\$	\$
OPERATING EXPENDITURE							
2130300 BUILD - Employee Costs			72,125		38,228		37,653
2130304 BUILD - Training & Development			2,000		-		2,000
2130305 BUILD - Recruitment			-		968		-
2130308 BUILD - Other Employee Expenses			2,344		720		1,224
2130309 BUILD - Travel & Accommodation			1,000		-		1,000
2130320 BUILD - Communication Expenses			500		862		750
2130350 BUILD - Contract Services			5,000		46,032		90,000
2130351 BUILD - Pool Inspections			-		-		-
2130365 BUILD - Maintenance/Operations	Jobs						
W801 Marmion Street - Building / Cleaners	Store		500		1,953		1,500
2130386 BUILD - Expensed Minor Asset Purc	hases		-		390		1,000
2130387 BUILD - Other Expenses			1,000		67		1,000
2130388 BUILD - Building Operations	Jobs						
BO801 Marmion Street - Building / Cleaners	Store - Building Operations		4,000		4,267		4,000
2130389 BUILD - Building Maintenance	Jobs						
BM801 Marmion Street - Building / Cleaners	Store - Building Maintenance		1,000		70		1,000
2130392 BUILD - Depreciation	-		-		-		-
2130399 BUILD - Administration Allocated			81,317		89,584		93,584
OPERATING REVENUE							
3130302 BUILD - Commissions - BSL & CTF		1,000		547		1,000	
3130320 BUILD - Fees & Charges (Licences)		35,000		35,019		35,000	
3130321 BUILD - Private Swimming Pool Insp	ection Fees	-		106		-	
SUB-TOTAL		36,000	170,786	35,672	183,141	36,000	234,710
CAPITAL EXPENDITURE							
4130314 BUILD - Buildings Non Specialised (0	Capital) Jobs						
4130390 BUILD - Infrastructure Other (Capital							
CAPITAL REVENUE							
SUB-TOTAL		-	-		-		-
TOTAL - BUILDING CONTROL	ſ	36,000	170,786	35,672	183,141	36,000	234,710

		202	2/23	202	2/23	2023	3/24
SALEYARI	DS AND MARKETS	Revised	l Budget	YTD /	Actual	Bud	lget
GL# J(OB#	Revenue \$	Expenditure \$	Revenue \$	Expenditure \$	Revenue \$	Expenditure \$
OPERATING	EXPENDITURE		·				
2130400	SALEYARDS - Employee Costs		340,550		326,417		339,50
2130404	SALEYARDS - Training & Development		5,000		-		5,00
2130405	SALEYARDS - Recruitment		-		135		-
2130407	SALEYARDS - Protective Clothing		2,000		-		2,00
2130408	SALEYARDS - Other Employee Expenses		9,000		5,284		5,54
2130409	SALEYARDS - Travel & Accommodation		1,500		2,642		3,00
2130410	SALEYARDS - Motor Vehicle Expenses		8,000		10,748		10,00
2130415	SALEYARDS - Printing and Stationery		2,500		1,414		2,00
2130420	SALEYARDS - Communication Expenses		7,000		6,867		7,00
2130421	SALEYARDS - Information Systems		10,000		698		5,00
2130430	SALEYARDS - Insurance Expenses (Other than Building		38,500		41,507		43,84
2130440	SALEYARDS - Advertising & Promotion		14,000		12,375		14,0
2130441	SALEYARDS - Subscriptions & Memberships		3,000		3,099		3,50
2130452	SALEYARDS - Consultants		20,000		8,311		10,00
2130465	SALEYARDS - Maintenance/Operations Jobs		.,		.,.		-,-
,	W802 Mount Barker Regional Saleyards Facility Maintenance/Operations		115.000		121,170		120.00
2130470	SALEYARDS - Loan 95 Interest Repayments		2.745		3.175		3,00
2130486	SALEYARDS - Expensed Minor Asset Purchases		30,000				8,50
2130487	SALEYARDS - Other Expenses		10,000		16.751		15,00
2130488	SALEYARDS - Building Operations Jobs		.0,000				
2130489	SALEYARDS - Building Maintenance Jobs						
	M802 Mount Barker Regional Saleyards Buildings - Building Maintenance	1	5.000		3,039		5,50
2130492	SALEYARDS - Depreciation		201,281		185,588		187,4
2130499	SALEYARDS - Administration Allocated		98,632		108,661		88,1
OPERATING	REVENUE						
3130400	SALEYARDS - Contributions & Donations	72,000		65,085		68,448	
3130420	SALEYARDS - Fees & Charges	717,100		618,231		681,600	
3130435	SALEYARDS - Other Income	12,000		8,263		12,000	
3130490	SALEYARDS - Profit on Disposal of Assets	-		-		191	
SUB-TOTAL	_	801,100	923,708	691,579	857,882	762,239	878,0

		202	2/23	202	2/23	2023	/24
SALEY	ARDS AND MARKETS	Revised	Budget	YTD /	Actual	Bud	get
GL#	JOB#	Revenue	Expenditure \$	Revenue	Expenditure	Revenue	Expenditure
CAPITAL	EXPENDITURE	Ψ	Ψ	Ψ	•	•	Ψ
4130414							
	BC802 Mount Barker Regional Saleyards Buildings - Building (Capital)		162,378		157,030		5,34
4130430			11.700		-		65,00
4130481	• •		78,673		22,096		71,67
4130482	SALEYARDS - Loan 95 Principal Repayments		25.949		25.949		26.65
4130490			.,		.,		.,
	OC802A Saleyards - Outloading Ramp Bugle Modification		18.865		18.161		_
	OC802B Saleyards - Bitumen Repairs		5,000		_		15,00
	OC802C Saleyards - Waste Water Treatment System Modifications		50,000		_		
	OC802F Saleyards - Replace Aleis Panel Scanners		18,918		_		_
	OC802H Saleyards - Three Pens Adjacent To Ramp 7		30,000		21,400		_
	OC802J Saleyards - Soft Floor Mats		36,500		35,827		_
	OC802K Saleyards - Cover For Sea Container		-		-		6,50
	OC802L Saleyards - Renew 10 Metre Light Pole At Receivals		-		-		16,10
CAPITAL	REVENUE						
5130450		-		_		12,500	
5130451	•	-		_		(12,500)	
5130481	·	359,310		258,367		99,503	
SUB-TO	TAL	359,310	437,983	258,367	280,463	99,503	206,2
TOTAL -	SALEYARDS AND MARKETS	1,160,410	1,361,691	949,946	1,138,344	861,742	1,084,2

		202	2/23	202	2/23	20	23/24
ECONOMIC I	DEVELOPMENT	Revised	l Budget	YTD /	Actual	Вι	ıdget
GL# JO	DB#	Revenue	Expenditure	Revenue	Expenditure	Revenue	Expenditure
OPERATING EX	(PENDITURE	\$	\$	\$	\$	\$	\$
2130600	ECON DEV - Employee Costs		121,039		24,357		129,37
2130604	ECON DEV - Training & Development		1,000		0		1,00
2130608	ECON DEV - Other Employee Expenses		3,509		45		3,73
2130641	ECON DEV - Subscriptions & Memberships		4,000		0		4,000
2130646	ECON DEV - Projects, Programs & Activities		20,000		3,967		10,000
2130652	ECON DEV - Consultants		40,000		0		105,000
2130699	ECON DEV - Administration Allocated		41,298		45,497		42,07
OPERATING RE	<u>EVENUE</u>						
SUB-TOTAL		0	230,847	0	73,867	0	295,18
CAPITAL EXPE	NDITURE						
CAPITAL REVE	NUE						
SUB-TOTAL		0	0	0	0	0	
		0	230,847	0	73,867	0	295,18

		202	2/23	202	2/23	20	23/24
OTHER E	CONOMIC SERVICES	Revised	l Budget	YTD A	ctual	Βι	ıdget
GL#	JOB#	Revenue	Expenditure	Revenue	Expenditure	Revenue	Expenditure
		\$	\$	\$	\$	\$	\$
OPERATIN	<u>G EXPENDITURE</u>						
2130865	OTH ECON - Standpipe Maintenance/Operations Jobs						
	W803 Kendenup Standpipe		30,000		22,241		25,00
	W804 Mitchell Street Standpipe		10,000		9,987		10,00
	W805 Marmion Street Standpipe		45,000		59,554		60,00
	W806 Narrikup Standpipe		5,000		4,221		5,00
	W807 Porongurup Standpipe		500		0		50
	W808 Other Water Hydrants Maintenance / Operations		1,000		3,177		1,00
2130866	OTH ECON - Communication Tower Maintenance/Opera Jobs		,,,,,		-,		, , ,
	W900 Mount Barker Hill Communications Tower		5,000		823		5,00
	W901 Mount Barrow Communications Tower		2.000		5.969		5.00
2130887	OTH ECON - Other Expenses		1,000		0,000		1,00
2130888	OTH ECON - Building Operations Jobs		1,000		· ·		1,00
2100000	BO900 Mount Barker Hill - Communications Tower Radio Room - Building	n Operations	1,000		615		1,00
2130889	OTH ECON - Building Maintenance Jobs	g Operations	1,000		010		1,00
2130003	BM900 Mount Barker Hill - Communications Tower Radio Room - Building	g Maintenance	1,000		0		1,00
2130892	OTH ECON - Depreciation	y wantenance	13,597		13,520		13,52
2130899	OTH ECON - Depreciation OTH ECON - Administration Allocated		27,722		30,540		13,52
2130033	OTTI ECON - Autilitistration Allocated		21,122		30,340		13,01
OPERATIN	<u>G REVENUE</u>						
3130821	OTH ECON - Standpipe Income	90,000		85,006		105,000	
3130834	OTH ECON - Other Fees & Charges	-		887		0	
SUB-TOTA	L	90,000	142,819	85,893	150,648	105,000	141,63
CADITAL F	XPENDITURE						
4130814	OTH ECON - Buildings Non Specialised (Capital) Jobs						
4130830	OTH ECON - Buildings Non Specialised (Capital) OTH ECON - Plant & Equipment (Capital)		6.000		0		
	OTH ECON - Plant & Equipment (Capital) OTH ECON - Transfers to Reserve		.,		10 000		10.00
4130881			10,000		10,000		10,00
4130890	OTH ECON - Infrastructure Other (Capital) Jobs						
CAPITAL R	<u>EVENUE</u>						
SUB-TOTA	L	-	16,000	0	10,000	0	10,0
TOTAL - 01	THER ECONOMIC SERVICES	90.000	158,819	85.893	160.648	105.000	151,63
IOIAL-U	I FIER ECONOMIC SERVICES	90,000	130,619	00,093	100,048	100,000	101,03

		202	2/23	2	022/23	20	23/24
PRIVATE WORKS		Revised Budget		YTD Actual		Budget	
GL# JOB#		Revenue \$	Expenditure \$	Revenue \$	Expenditure \$	Revenue \$	Expenditure \$
OPERATING EXPENDITURE		•	<u> </u>	•	· ·	•	
2140187 PRIVATE - Other Expenses	Jobs						
PW000 Private Works General (Budgeting Only)			5,000		_		5,000
PW001 Private Works - Valmec			-		93		-
2140199 PRIVATE - Administration Allocated			746		823		879
OPERATING REVENUE							
3140120 PRIVATE - Private Works Income		5,500		91		5,500	
SUB-TOTAL		5,500	5,746	91	916	5,500	5,87
CAPITAL EXPENDITURE							
CAPITAL REVENUE							
SUB-TOTAL		-	-	-	-	-	-
TOTAL - PRIVATE WORKS		5,500	5,746	91	916	5,500	5,87

SHIRE OF PLANTAGENET

SCHEDULE 14 - OTHER PROPERTY & SERVICES Budget for Period Ended 30 June 2024

GENERAL ADMINISTRATION OVERHEADS			2/23	2022/23 YTD Actual		2023/24 Dudget		
				d Budget			Budget	
GL#	JOB#		Revenue \$	Expenditure \$	Revenue \$	Expenditure \$	Revenue \$	Expenditure \$
OPERATIN	IG EXPENDITURE		Ψ	•	Ψ	•	•	•
2140200	ADMIN - Employee Costs			1,811,271		1,962,475		1,890,739
2140203	ADMIN - Uniforms			, · , ,		265		-
2140204	ADMIN - Training & Development			25,000		29,561		25,000
2140205	ADMIN - Recruitment			10,000		6,148		10,000
2140206	ADMIN - Fringe Benefits Tax (FBT)			30,000		47,558		47,500
2140208	ADMIN - Other Employee Expenses			51,252		35,195		36,163
2140209	ADMIN - Travel & Accommodation			10,000		4,205		10,000
2140210	ADMIN - Motor Vehicle Expenses			50.000		45,687		50,000
2140215	ADMIN - Printing and Stationery			50,000		38,849		50,000
2140216	ADMIN - Postage and Freight			15,000		12,217		15,000
2140220	ADMIN - Communication Expenses			50.000		50,177		50,000
2140221	ADMIN - Information Technology			250,000		286,605		320,000
2140221	ADMIN - Information recliniciogy ADMIN - Security			2,000		425		2,000
2140222	ADMIN - Gecunty ADMIN - Office Equipment Maintenance			2,000		391		2,00
2140227	ADMIN - Conce Equipment Maintenance ADMIN - Records Management			2,000		30		2,000
2140227	ADMIN - Records Management ADMIN - Title Searches			500		84		500
2140226				62,000		64.340		64,000
2140230	ADMIN - Insurance Expenses (Other than Bldg and W/Comp) ADMIN - Advertising & Promotion			10,000		17,441		20,000
	5			, ,		, ,		12,00
2140241	ADMIN - Subscriptions & Memberships			12,000		3,358		295,00
2140252	ADMIN - Consultants	Jobs		160,000		142,407		293,000
2140265	ADMIN - Maintenance/Operations	Jobs		02.000		20.404		26,810
0440075	W100 Shire Administration Office			23,000		39,484		20,610
2140275	ADMIN - Lease Interest Repayments			206		15		250
2140282	ADMIN - Bad Debts Expense			250		-		45,00
2140284	ADMIN - Audit Fees			45,000		41,661		,
2140285	ADMIN - Legal Expenses			10,000		6,794		10,00
2140286	ADMIN - Expensed Minor Asset Purchases			7,000		6,565		7,00
2140287	ADMIN - Other Expenses			15,000		23,711		23,00
2140288	ADMIN - Building Operations	Jobs						40.00
	BO100 Shire Administration Office - Building Operations			50,000		35,886		40,000
2140289	ADMIN - Building Maintenance	Jobs						00.00
	BM100 Shire Administration Office - Building Maintenance			30,000		16,340		30,000
2140291	ADMIN - Loss on Disposal of Assets			-		41,000		-
2140292	ADMIN - Depreciation			145,555		132,427		135,92
2140298	ADMIN - Admin Staff Housing Costs Allocated			35,000		18,217		20,00
2140299	ADMIN - Administration Overheads Recovered			(2,659,919)		(2,930,372)		(3,152,089
OPERATIN	IG REVENUE							
3140201	ADMIN - Reimbursements		30,000		8,126		20,000	
3140203	ADMIN - Long Service Leave Recoup				23,052		-	
3140210	ADMIN - Grants		23,000		11,500		11,500	
3140220	ADMIN - Fees & Charges		10,000		1,027		5,000	
3140235	ADMIN - Other Income		2,500		200		2,500	
3140290	ADMIN - Profit on Disposal of Assets		240,000		227,000		-	
OUD TOTA				000.447		470.445	00.000	00.00
SUB-TOTA	NL		305,500	302,115	270,906	179,147	39,000	86,000

SHIRE OF PLANTAGENET

SCHEDULE 14 - OTHER PROPERTY & SERVICES Budget for Period Ended 30 June 2024

		202	2/23	202	22/23	202	23/24
GENERA	L ADMINISTRATION OVERHEADS	Revised	l Budget	YTD Actual		Budget	
GL#	JOB#	Revenue	Expenditure	Revenue	Expenditure	Revenue	Expenditure
		\$	\$	\$	\$	\$	\$
CAPITAL E	XPENDITURE						
4140212	ADMIN - Buildings Specialised (Capital) Jobs						
	BC100D Administration Building (Replace Vinyl In Committee Room & Kithcen)		11,000		_		11,00
4140214	ADMIN - Buildings Non Specialised (Capital) Jobs		-		-		· -
	BC700A Replacement Building Store (Shire Depot)		35,000		_		90,00
	BC700B Shire Depot - Carpenter'S Workshop - Replace Roof		· -		_		5,0
4140220	ADMIN - Furniture & Equipment (Capital)		58,000		58,178		7,50
4140281	ADMIN - Transfers to Reserve		430,000		622,020		527,4
4140285	ADMIN - Lease Principal Repayments		´-		1,600		´-
4140290	ADMIN - Infrastructure Other (Capital) Jobs						
CAPITAL R	REVENUE						
5140250	ADMIN - Proceeds on Disposal of Assets	480,000		330,000		17,000	
5140251	ADMIN - Realisation on Disposal of Assets	(480,000)		(330,000)		(17,000)	
5140281	ADMIN - Transfers from Reserve	28,000		-		-	
SUB-TOTA	ıL	28,000	534,000	-	681,798	-	640,9
TOTAL - GEI	NERAL ADMINISTRATION OVERHEADS	333,500	836,115	270,906	860,944	39,000	726,9

		2022/23 2022/23			2023/24		
PUBLIC WO	RKS OVERHEADS	Revise	d Budget	YTD	Actual	В	udget
GL# JO	B#	Revenue	Expenditure	Revenue	Expenditure	Revenue	Expenditure
		\$	\$	\$	\$	\$	\$
OPERATING E							
2140300	PWO - Employee Costs		1,087,929		1,076,935		1,106,551
2140303	PWO - Uniforms		20,000		16,370		20,000
2140304	PWO - Training & Development		35,000		31,923		35,000
2140305	PWO - Recruitment		3,500		5,304		5,000
2140307	PWO - Protective Clothing		2,012		6,306		6,621
2140308	PWO - Other Employee Expenses		24,620		20,640		21,207
2140309	PWO - Travel & Accommodation		7,000		1,736		5,000
2140310	PWO - Motor Vehicle Expenses		20,000		14,025		15,000
2140315	PWO - Printing and Stationery		2,000		3,779		5,000
2140316	PWO - Postage and Freight		10,000		12,876		10,000
2140320	PWO - Communication Expenses		8,000		6,570		8,000
2140321	PWO - Information Technology		5,000		2,466		5,000
2140328	PWO - Supervision		1,000		-		1,000
2140329	PWO - Office Admin, Toolbox Meetings & OSH		15,000		54,747		55,000
2140330	PWO - Insurance Expenses (Except Workers Comp)		-		-		-
2140340	PWO - Advertising & Promotion		-		1,828		-
2140341	PWO - Subscriptions & Memberships		2,000		-		2,000
2140361	PWO - Engineering & Technical Support		-		1,028		· <u>-</u>
2140362	PWO - Asset Management		2,000		5,007		5,000
2140365	PWO - Maintenance/Operations		5,000		527		5,000
2140380	PWO Bldg Mtce - Expendable Tools		500		-		500
2140385	PWO - Legal Expenses		-		-		-
2140386	PWO - Expensed Minor Asset Purchases		5,000		7,856		5,000
2140387	PWO - Other Expenses		10,000		3,188		10,000
2140391	PWO - Loss on Disposal of Assets		6,380		-		
2140392	PWO - Depreciation		77,108		68,820		68,820
2140393	PWO - LESS Allocated to Works (PWO's)		(1,334,342)		(1,512,958)		(1,564,162)
2140398	PWO - Staff Housing Costs Allocated		-		-		-
2140399	PWO - Administration Allocated		160,574		176,901		177,163
OPERATING R	REVENUE						
3140301	PWO - Reimbursements	-		5,382		-	
3140390	PWO - Profit on Disposal of Assets	5,816		-		7,701	
	Jobs	-		-		.,,,,,	
SUB-TOTAL		5,816	175,281	5,382	5,873	7.701	7,701

SHIRE OF PLANTAGENET

SCHEDULE 14 - OTHER PROPERTY & SERVICES

Budget for Period Ended 30 June 2024

		202	2/23	202	22/23	20	23/24
PUBLIC WORK	PUBLIC WORKS OVERHEADS		Revised Budget		Actual	Budget	
GL# JOB;	#	Revenue \$	Expenditure \$	Revenue \$	Expenditure \$	Revenue \$	Expenditure \$
CAPITAL EXPEN	DITURE						
4140330	PWO - Plant & Equipment (Capital)		222,330		163,580		-
CAPITAL REVEN	UE						
5140350	PWO - Proceeds on Disposal of Assets	37,000		-		23,000	
5140351	PWO - Realisation on Disposal of Assets	(37,000)		-		(23,000)	
SUB-TOTAL		-	222,330	•	163,580	-	
TOTAL - PUBLIC	WORKS OVERHEADS	5,816	397,611	5,382	169,453	7,701	7,70

SHIRE OF PLANTAGENET SCHEDULE 14 - OTHER PROPERTY & SERVICES


Budget for Period Ended 30 June 2024

		202	2/23	20:	22/23	20	23/24
PLANT OPE	RATING COSTS	Revise	l Budget	YTD Actual		В	udget
GL# JO	B#	Revenue \$	Expenditure \$	Revenue \$	Expenditure \$	Revenue \$	Expenditure \$
OPERATING E	EXPENDITURE	,			,	•	•
2140400 2140411 2140412 2140413 2140416 2140418 2140419 2140430	POC - Internal Plant Repairs - Wages & O/Head POC - External Parts & Repairs POC - Fuels and Oils POC - Tyres and Tubes POC - Licences/Registrations POC - Expendable Tools / Consumables POC - Cutting Edges POC - Insurance Expenses		192,000 227,290 273,225 30,000 15,000 25,000 20,000 30,000		145,320 152,535 339,514 20,256 14,680 29,752 - 29,387		152,58/ 160,16/ 356,49/ 21,26/ 15,41/ 31,23/ 20,00/ 30,00/
2140492 2140494 2140499	POC - Depreciation POC - LESS Plant Operation Costs Allocated to Wo POC - Administration Allocated		337,183 (1,151,235) 72,135		303,196 (1,069,500) 79,468		303,19 (1,139,87 89,51
OPERATING F	REVENUE						
3140401	POC - Reimbursements	-		265		-	
3140410	POC - Fuel Tax Credits Grant Scheme	50,000		42,941		40,000	
SUB-TOTAL		50,000	70,598	43,206	44,608	40,000	40,00
CAPITAL EXP	ENDITURE						
CAPITAL REV	<u>ENUE</u>						
SUB-TOTAL		-	-	•	-	•	
TOTAL - PLAN	NT OPERATING COSTS	50,000	70,598	43,206	44.608	40.000	40.0

		202	2/23	202	22/23	20	23/24
SALARIES A	SALARIES AND WAGES		d Budget	YTD Actual		Budget	
GL# JOI	B#	Revenue \$	Expenditure \$	Revenue \$	Expenditure \$	Revenue \$	Expenditure \$
OPERATING E	EXPENDITURE			-			
2140500	SAL - Gross Salaries and Wages		5,488,256		5,635,219		5,846,540
2140501	SAL - LESS Salaries and Wages Allocated		(5,488,256)		(5,635,219)		(5,846,540)
2140503	SAL - Workers Compensation Expense		40,000		84,967		80,000
OPERATING F	REVENUE						
3140501	SAL - Reimbursement - Workers Compensation	40,000		92,930		80,000	
SUB-TOTAL		40,000	40,000	92,930	84,967	80,000	80,000
CAPITAL EXP	<u>ENDITURE</u>						
CAPITAL REV	<u>ENUE</u>						
SUB-TOTAL		-	-	-	-	-	-
TOTAL - SALAR	RIES AND WAGES	40,000	40,000	92,930	84,967	80,000	80,000

	202	22/23	202	2/23	202	23/24
UNCLASSIFIED	Revised Budget		YTD Actual		Budget	
GL# JOB#	Revenue	Expenditure	Revenue	Expenditure	Revenue	Expenditure
	\$	\$	\$	\$	\$	\$
OPERATING EXPENDITURE		4 000				4 000
2140760 UNCLASS - Unclassified Expenditure		1,000		0		1,000
OPERATING REVENUE						
3140735 UNCLASS - Unclassified Income	1,000		945		1,000	
3140733 GNOLAGO - Officiassified income	1,000		343		1,000	
SUB-TOTAL	1,000	1,000	945	0	1,000	1,000
CAPITAL EXPENDITURE						
CAPITAL REVENUE						
SUB-TOTAL	0	0	0	0	0	0
TOTAL - UNCLASSIFIED	1,000	1,000		0	1,000	1,000

	202	22/23	2022/23		20	23/24
STOCK	Revise	d Budget	YTD .	Actual	Budget	
GL# JOB#	Revenue	Expenditure	Revenue	Expenditure	Revenue	Expenditure
	\$	\$	\$	\$	\$	\$
OPERATING EXPENDITURE						
OPERATING REVENUE						
SUB-TOTAL	0	0	0	0	0	0
CAPITAL EXPENDITURE						
CAPITAL REVENUE						
SUB-TOTAL	0	0	0	0	0	0
TOTAL - STOCK	0	0	0	0	0	0



NOTES TO AND FORMING PART OF THE BUDGET FOR THE YEAR ENDED 30TH JUNE 2024

SCHEDULE OF FEES AND CHARGES

- Colour Photocopy - A3

New fees effective from 1 July 2023. Modified fees effective from 1 August 2023

** All prices shown are inclusive of the Goods & Services Tax (where applicable) **

** The value of statutory fees are shown at the time of budget adoption, but may be subject to change during the year **

The Council's policy on Concessional Fees is that eligibility will include people

who have a Pensioner Concession Card or any Health Care Card.

	2023/24 Budget	2022/23 Budget
PROGRAM 4 - Governance		
Publications		
'Rich and Beautiful' Book	\$36.00	\$34.00
'Mountain Country ' Book (Retailers - Pack of six books)	\$103.00	\$97.00
'Mountain Country ' Book	\$17.00	\$16.00
Rate Book Enquiry		
Written Rate Searches	\$36.00	\$34.00
Names & Address Enquiries to Ten - \$2.00 Thereafter for Each Enquiry	\$46.00	\$43.00
Rate - Other		
Special Payment Arrangement Administration Fee (Excluding pensioners)	\$28.00	\$27.00
Copy Of Rates Notice - Current Year - Per Notice (Hard copy or Email)	\$7.00	\$7.00
Copy Of Rates Notice - Previous Year - Per Notice (Hard copy or Email)	\$15.00	\$14.00
Freedom of Information		
Freedom of Information Charges as Set under the FOI Act Regulations:		
- Application Fee	\$30.00	\$30.00
- Charge for Time Dealing with the Application - Per Hour - Pro Rata	\$30.00	\$30.00
- Access Time Supervised by Staff - Per Hour - Pro Rata	\$30.00	\$30.00
- Photocopying Staff Time - Per Hour - Pro Rata	\$30.00	\$30.00
- Black & White Photocopy - A4	\$0.20	\$0.20
- Black & White Photocopy - A3	\$0.20	\$0.20
- Colour Photocopy - A4	\$0.20	\$0.20

\$0.20

\$0.20

NOTES TO AND FORMING PART OF THE BUDGET FOR THE YEAR ENDED 30TH JUNE 2024

SCHEDULE OF FEES AND CHARGES

New fees effective from 1 July 2023. Modified fees effective from 1 August 2023

** All prices shown are inclusive of the Goods & Services Tax (where applicable) **

** The value of statutory fees are shown at the time of budget adoption, but may be subject to change during the year **

The Council's policy on Concessional Fees is that eligibility will include people

who have a Pensioner Concession Card or any Health Care Card.

	Budget	Budget
Other		
Provision of Rural Street Number - New	\$34.00	\$32.00
Provision of Rural Street Number - Number Changed	\$0.00	\$0.00
Hire of Projector / screen - Per Day	\$80.00	\$75.00
Hire of Projector / screen - Bond	\$160.00	\$150.00
Hire of Electronic Equipment- Per Day	\$39.00	\$37.00
Hire of Electronic Equipment - Bond	\$160.00	\$150.00
Shire Maps	\$34.00	\$32.00
Sale of GIS Images (A4)	\$14.00	\$14.00
Sale of GIS Images (A3)	\$42.00	\$40.00
Sale of A1 Printout	\$5.00	\$5.00
Staff Charge-out Fee - Per Hour - Pro Rata (eg: chair setup, bin delivery, signage, clean-up, cleaning, re-inspection, research requests, call outs etc)	\$72.00	\$68.00
Facility Cleaning Charge-Out Fee - Per Hour (Includes re-inspection)	N/A	N/A

2022/23

2023/24

SCHEDULE OF FEES AND CHARGES

New fees effective from 1 July 2023. Modified fees effective from 1 August 2023

** All prices shown are inclusive of the Goods & Services Tax (where applicable) **

** The value of statutory fees are shown at the time of budget adoption, but may be subject to change during the year **

The Council's policy on Concessional Fees is that eligibility will include people

who have a Pensioner Concession Card or any Health Care Card.

PROGRAM 5 -	<u>Law, Order</u>	<u> & Public</u>	Safety

Companion Animal Licences

Dog Registrations as Set under the Dog Regulations 2013:

- Unsterilised One Year
- Unsterilised Three Years
- Unsterilised Lifetime
- Sterilised One Year
- Sterilised Three Years
- Sterilised Lifetime
- Dangerous Dog (sterilised or non-sterilised) One year
- Guide Dogs
- Search and rescue dogs in the ownership of a police officer (Statutory declaration required)
- Dogs Used for Droving or Tending Stock
- Dogs Owned by Pensioners
- Registration After 31 May (Current Year Only)

Dogs kept in an approved kennel establishment licensed under Section 27 of the Dog Act where not otherwise registered - per establishment

Cat Registrations

- New or Renewed One Year
- New or Renewed One Year (If application made after 31 May until next 31 October)
- New or renewed registration for three years
- Registration for Life
- Approved Breeding Cats (Per breeding cat male or female)
- Pensioner Fee

IMPOUNDING FEES - DOGS

- First Offence for owner
- Second Offence for owner
- Third Offence & Thereafter for owner

Daily Care

Daily Care - weekends & public holidays

2023/24 Budget	2022/23 Budget
\$50.00 \$120.00 \$250.00 \$20.00 \$42.50 \$100.00 \$50.00 Free Free 25% of fee 50% of fee 50% of fee	\$50.00 \$120.00 \$250.00 \$20.00 \$42.50 \$100.00 \$50.00 Free Free 25% of fee 50% of fee 50% of fee
\$20.00 \$10.00 \$42.50 \$100.00 \$100.00 50% of fee	\$20.00 \$10.00 \$42.50 \$100.00 \$100.00 50% of fee
\$101.00 \$119.00 \$165.00 \$32.00 \$69.00	\$95.00 \$112.00 \$155.00 \$30.00 \$65.00

2222121

SCHEDULE OF FEES AND CHARGES

New fees effective from 1 July 2023. Modified fees effective from 1 August 2023

** All prices shown are inclusive of the Goods & Services Tax (where applicable) **

** The value of statutory fees are shown at the time of budget adoption, but may be subject to change during the year **

The Council's policy on Concessional Fees is that eliqibility will include people

who have a Pensioner Concession Card or any Health Care Card.

IMPOUNDING FEES - CATS

- First Offence for owner
- Second Offence for owner
- Third Offence & Thereafter for owner

Daily Care

Daily Care - weekends & public holidays

IMPOUNDING FEES - VEHICLES

Cost of Removal - at Cost Plus Staff Time Impounding Fee Daily while in Pound

IMPOUNDING FEES - STOCK

All Stock Impounded Between 6.00am & 6.00pm:

- First Offence
- Second Offence
- Third Offence & Thereafter

All Stock Impounded Between 6.00pm & 6.00am:

- First Offence
- Second Offence
- Third Offence & Thereafter

Sustenance Charges - Per Head/Per Day - Horses & Cattle

Sustenance Charges - Per Head/Per Day - Sheep & Goats

Transport of Stock (Return wandering stock) - at Cost Plus Staff Time (pro rata hourly staff chargeout fee)

MISCELLANEOUS

Bond - Animal Trap

Bond - Anti Barking Dog Collar

Destruction of animals at owner's Request (To be done by veterinarian)

Final demand: (Bush Fire, Dog, Litter, Parking)

Enforcement certificate

Registering an infringement notice with FER

NOTE: Charges made under the Fines, Penalties and Infringement Notices Enforcement Regulations 1994

2023/24 Budget	2022/23 Budget
\$101.00	\$95.00
\$119.00	\$112.00
\$165.00	\$155.00
\$32.00	\$30.00
\$69.00	\$65.00
At Cost Plus Staff Time	At Cost Plus Staff Time
\$18.00	\$17.00
\$126.00 \$155.00 \$188.00	\$118.00 \$145.00 \$176.00
\$160.00	\$150.00
\$197.00	\$185.00
\$228.00	\$214.00
\$36.00	\$34.00
\$35.00	\$16.00
At Cost Plus Staff Time	At Cost Plus Staff Time
(pro rata hourly rate)	(pro rata hourly rate)
\$69.00	\$65.00
\$69.00	\$65.00
Actual Vet Costs	Actual Vet Costs
\$25.30	\$25.30
\$21.50	\$21.50
\$81.00	\$81.00

SCHEDULE OF FEES AND CHARGES

New fees effective from 1 July 2023. Modified fees effective from 1 August 2023

** All prices shown are inclusive of the Goods & Services Tax (where applicable) **

** The value of statutory fees are shown at the time of budget adoption, but may be subject to change during the year **

The Council's policy on Concessional Fees is that eligibility will include people

who have a Pensioner Concession Card or any Health Care Card.

PROGRAM 7 - Health

Health Administration & Inspection

Itinerant Vendor's Licence - All foods/Per Annum

Hawker's Licence - Non Food/Per Annum

Annual Registration of Lodging House

License & Renewal of Morgue

Health Assessment Fee

Liquor Licensing Act 1988 - Certificate Charge - Section 39 (inc GST)

Additional Inspection Fee

Food premises - Annual Registration (Inspection) Fee

- Supermarket
- Medium / High Risk
- Low risk

The following fees and charges are prescribed under various regulations made under the Health Act 1911 and the Food Act 2008 and do not require endorsement by the Council:

- Food Regulations 2009
- Health (Food Standards) (Administration) Regulations 1986
- Health (Pet Meat) Regulations 1990
- Health (Offensive Trades Fees) Regulations 1976
- Health (Public Buildings) Regulations 1992
- Health (Food Hygiene) Regulations 1993
- Health (Treatment of Sewage & Disposal of Effluent & Liquid Waste) Regulations 1974

Caravan Parks & Camping Grounds - Annual Registration Application/Renewal/Late Renewal Penalty/Temporary Licence/Licence Transfer

- All in Accordance with the Caravan Parks & Camping Grounds Regulations 1997
- Applications for Caravan Rigid Annexes & Park Homes etc, Assessment of Application For:
- Rigid Annex/Shed/Other Structures
- Park Home
- Temporary Accommodation

(Includes processing application, sighting of all relevant certificates for compliance and general compliance with relevant requirements of regulations)

Government Dam Water Charge - Per Kilolitre

Budget	2022/23 Budget
\$179.00 \$31.00 \$314.00 \$154.00 \$149.00 \$128.00 Per Staff Charge-out Fee (Page 96)	\$168.00 \$29.00 \$294.00 \$144.00 \$140.00 \$67.00 Per Staff Charge-out Fee
\$457.00 \$228.00 \$114.00	\$428.00 \$214.00 \$107.00
\$71.00 \$148.00 \$148.00	\$67.00 \$139.00 \$139.00
\$1.00	99

2022/23

SCHEDULE OF FEES AND CHARGES

New fees effective from 1 July 2023. Modified fees effective from 1 August 2023

** All prices shown are inclusive of the Goods & Services Tax (where applicable) **

** The value of statutory fees are shown at the time of budget adoption, but may be subject to change during the year **

The Council's policy on Concessional Fees is that eligibility will include people

who have a Pensioner Concession Card or any Health Care Card.

	Budget	Budget
PROGRAM 10 - Community Amenities		
<u>Waste Rate</u> Waste rate for contribution towards provision of waste disposal services. Minimum payment applicable to all rateable properties.	\$64.00	\$60.00
waste rate for contribution towards provision of waste disposal services. William payment applicable to all rateable properties.	ψ04.00	ψ00.00
Refuse Collection Services (Receptacle Charge)		
Weekly Service - Residential - All residential properties on the rubbish collection route are chargeable. This charge permits one 120 litre (or	\$385.00	\$360.00
otherwise approved) rubbish bin pickup per week and one 240 litre recycling bin per fortnight, per annum (Same charge applies for any additional services)		
additional services)		
Weekly Service - Non-domestic - This charge permits one approved 240 litre bin pickup, per annum	\$518.00	\$485.00
	, , , , , ,	,
- Non domestic properties at which owners reside on site may claim one service at the residential collection rate.		
Additional Recycling Bin Service	\$126.00	\$118.00
Replacement 120 Litre Blue Bin	\$85.00	\$80.00
Replacement 240 Litre Green Bin (Yellow Lid)	\$155.00	\$145.00
Waste Disposal at Landfill Sites & Transfer Stations		
Mount Barker Waste Disposal Site and Kendenup Transfer Station		
The following fees & charges are adopted for the disposal of waste at the Council's various landfill and transfer station sites for the 2023/2024 financial year. Prepaid		
Refuse Disposal Voucher must be purchased at the prices indicated, which are based on the following token values:		
One 26 token voucher will be issued to rateable, rural properties with a domestic residence that do not receive a Council provided kerbside pickup service.		
Additional residences with occupants will be entitled to a tip pass upon proof of occupancy being provided.		
Additional vouchers can be purchased for the following:	#04.00	#00.00
4 token Voucher 10 token Voucher	\$34.00 \$85.00	\$32.00 \$80.00
20 token Voucher	\$85.00 \$170.00	\$80.00 \$160.00
20 token voucher	\$170.00	φ100.00

2022/23

SCHEDULE OF FEES AND CHARGES

New fees effective from 1 July 2023. Modified fees effective from 1 August 2023

** All prices shown are inclusive of the Goods & Services Tax (where applicable) **

** The value of statutory fees are shown at the time of budget adoption, but may be subject to change during the year **

The Council's policy on Concessional Fees is that eligibility will include people

who have a Pensioner Concession Card or any Health Care Card.

		2023/24 Budget	2022/23 Budget
aste Disposal at Landfill Sites & Transfer Stations		Duuget	Duuget
Mount Barker Waste Disposal Site and Kendenup Transfer Station			
Item	Tokens Required	Equivalent Cash	Equivalent Cash
1 x 240L Mobile Garbage Bin or part thereof - Units of 240L Thereafter	1	\$8.50	\$8.00
Car Boot Load	1	\$8.50	\$8.00
Station Wagon Boot Load	1	\$8.50	\$8.00
Mattress - Any size	5	\$42.50	\$40.00
Van - Utility – Trailer - not Exceeding 1.8m x 1.2m	1	\$8.50	\$8.00
All other vehicles - per m³ or part thereof	4	\$34.00	\$32.00
Car Body (If placed in Recyclable Area)	10	\$85.00	\$80.00
Truck Body/Large Equipment (If Recyclable)	14	\$119.00	\$112.00
White Goods - per m³ or part thereof	4	\$34.00	\$32.00
e-waste - per m³ or part thereof	4	\$34.00	\$32.00
Asbestos - per m³ or part thereof - Accepted at O'Neill Road site only	24	\$204.00	\$192.00
Asbestos bags	1	\$8.50	
Batteries (Car, Truck etc)	Free	Free	Free
Uncontaminated, Sorted Scrap Metal - per m³ or part thereof	4	\$34.00	\$32.00
Uncontaminated Timber	Free	Free	Free
Uncontaminated Green Waste	Free	Free	Free
Clean Fill	Free	Free	Free
Septage (\$/kl)	8	\$68.00	\$64.00
After Hours Septage Disposal call Out Fee	30	\$255.00	\$240.00
10L Waste Oil - Deposited in the oil recycling facility - Units of 10L thereafter	1	\$8.50	\$8.00
Carcasses (Small Animal ie: cat, dog, pig, goat, sheep)	1	\$8.50	\$8.00
Carcasses (Large Animal ie: cow, horse)	4	\$34.00	\$32.00
After Hours Carcass Disposal call Out Fee	30	\$255.00	\$240.00
Recyclables (If placed in provided bin or nominated area)	Free	Free	Free
Loose cardboard From Commercial Operators (m³)	Free	Free	Free
Tyres (Based On Costs as Charged to the Council)	Tokens Required		
- small (motorbike, car, forklift)	1	\$8.50	\$8.00
- medium (truck, small tractor)	4	\$34.00	\$32.00
- large (earthmoving equipment)	20	\$170.00	\$160.00

SCHEDULE OF FEES AND CHARGES

New fees effective from 1 July 2023. Modified fees effective from 1 August 2023

** All prices shown are inclusive of the Goods & Services Tax (where applicable) **

** The value of statutory fees are shown at the time of budget adoption, but may be subject to change during the year **

The Council's policy on Concessional Fees is that eligibility will include people

who have a Pensioner Concession Card or any Health Care Card.

Rocky Gully and Kamballup Transfer Stations

Putrescible Waste

Recyclables

Clean Fill - Accepted at O'Neill Road site only Uncontaminated & Sorted Scrap Metal (per m³) - Accepted at Rocky Gully, not Kamballup Uncontaminated Green Waste - Free at Rocky Gully, not Kamballup All other waste

Porongurup Transfer Station

Putrescible Waste

Recyclables
Batteries (Car, Truck etc)
Clean Fill - Accepted at O'Neill Road site only
Uncontaminated & Sorted Scrap Metal (per m³)
Uncontaminated Green Waste
All other waste

2022/23	2023/24
Budget	Budget
As per token fees for Mount Barker Waste Disposal Site Free Not accepted \$32.00 Free	As per token fees for Mount Barker Waste Disposal Site Free Not accepted \$34.00 Free Not accepted
As per token fees for	As per token fees for
Mount Barker Waste	Mount Barker Waste
Disposal Site	Disposal Site
Free Free Not accepted Not accepted Not accepted	Free Free Not accepted Not accepted Not accepted Not accepted

4

Free

Free

Free

SCHEDULE OF FEES AND CHARGES

New fees effective from 1 July 2023. Modified fees effective from 1 August 2023

** All prices shown are inclusive of the Goods & Services Tax (where applicable) **

** The value of statutory fees are shown at the time of budget adoption, but may be subject to change during the year **

The Council's policy on Concessional Fees is that eligibility will include people

who have a Pensioner Concession Card or any Health Care Card.

Town Planning

- 1 Determination of Applications for Developments where the Estimated Cost of the Development is:
 - (a) not more than \$50,000
 - (b) more than \$50,000 but not more than \$500,000
 - (c) more than \$500,000 but not more than \$2.5 million
 - (d) more than \$2.5 million but not more than \$5 million
 - (e) more than \$5 million but not more than \$21.5 million
 - (f) more than \$21.5 million

Determination of Retrospective Applications where a development has commenced or been carried out:

- 2 Provision of a subdivision clearance:
 - (a) not more than five lots
 - (b) more than five lots but not more than 195 lots
 - (c) more than 195 lots

If WAPC conditions require the Council to clear condition(s) where expertise is required from an external consultancy, then those costs will be charged to the subdivider.

2023/24 Budget	2022/23 Budget
Dauget	Daaget
\$147.00	\$147.00
0.32% of estimated cost of development	0.32% of estimated cost of development
\$1,700 + 0.257% for every \$1 over \$300k	\$1,700 + 0.257% for every \$1 over \$300k
\$7,161 + 0.206% for every \$1 over \$2.5m	\$7,161 + 0.206% for every \$1 over \$2.5m
\$12,633 + 0.123% for every \$1 over \$5m	\$12,633 + 0.123% for every \$1 over \$5m
\$34,196.00	\$34,196.00
3x the applicable application fee	3x the applicable application fee
\$73 per lot \$73 per lot for first 5 \$7,393.00	\$73 per lot \$73 per lot for first 5 \$7,393.00

SCHEDULE OF FEES AND CHARGES

New fees effective from 1 July 2023. Modified fees effective from 1 August 2023

** All prices shown are inclusive of the Goods & Services Tax (where applicable) **

** The value of statutory fees are shown at the time of budget adoption, but may be subject to change during the year **

The Council's policy on Concessional Fees is that eligibility will include people

who have a Pensioner Concession Card or any Health Care Card.

- 3 Application for approval of Home Business and Rural Homes Business
 - (a) Initial Fee
 - (b) Renewal Fee
- 4 Variations to a Building Envelope, change of use or for alteration or extension of a non-conforming use (with no 'works')
- 5 Reply to a Property Settlement Questionnaire (Orders and Requisitions);
 - Providing a Zoning Certificate;
 - Providing Written Planning Advice (eg: Advice of Local Government Development Approval Exemptions for Single Houses)
- 6 Determination of Application for Advertising Signage
- 7 Liquor Licensing Certificate Charge Section 40
- 8 Provision of a Motor Vehicle Repairers Act Planning Certificate (No GST)
- 9 SCHEME AMENDMENTS AND STRUCTURE PLANS

The fees, charges and costs associated with processing and considering Amendments and Structure Plans are determined using the prescribed hourly rates, guidelines and relevant Forms set out in the Planning and Development Regulations 2009. The fees will be determined after making allowance for officer's time, direct costs involved and a percentage allowance to recover operating overhead costs. GST will be charged where applicable. Alternatively, proponents may opt to accept the following fees:

- Fee for a Basic Amendment
- Fee for a Standard Amendment
- Fee for a Complex Amendment
- Fee for a Structure Plan

2023/24	2022/23
Budget	Budget
\$222.00	\$222.00
\$73.00	\$73.00
\$295.00	295.00
\$50.00	\$50.00
\$80.00	\$80.00
\$195.00	\$195.00
\$315.00	\$295.00
\$128.00	\$120.00
\$90.00	\$85.00
\$3,745.00	\$3,500.00
\$7,062.00	\$6,600.00
\$10,593.00	\$9,900.00
\$7,062.00	\$6,600.00

SCHEDULE OF FEES AND CHARGES

New fees effective from 1 July 2023. Modified fees effective from 1 August 2023

** All prices shown are inclusive of the Goods & Services Tax (where applicable) **

** The value of statutory fees are shown at the time of budget adoption, but may be subject to change during the year **

The Council's policy on Concessional Fees is that eligibility will include people

who have a Pensioner Concession Card or any Health Care Card.

10 SCHEME AMENDMENT REQUESTS

This procedure for lodgement of Scheme Amendment Request enables preliminary consideration to be given to an amendment proposal prior to the preparation of formal & detailed documentation. The fee for such a request is payable prior to the request being assessed.

11 EXTRACTIVE INDUSTRIES

Licence Application

Annual Licence Fee under Local Law

Transfer of Licence Fee under Local Law

Licence Renewal Fee under Local Law

Performance Guarantee (Per Hectare or Part Thereof) under Local Law

12 ACTIVITIES IN THOROUGHFARES & PUBLIC PLACES & TRADING LOCAL LAW & DOGS LOCAL LAW

Application for Permit Fee Permit Renewal/Transfer Fee

Trading in Public Places Policy Fees

 Stallholder and Itinerant
 Annual

 Trader – fixed location
 Daily

 Trader – fixed location
 3 months

 Trader – fixed location
 6 months

 Trader – fixed location
 12 months

13 CASH IN LIEU OF CAR PARKING

Payment Per Car Bay

2023/24 Budget	2022/23 Budget
\$1,016.00	\$950.00
\$950.00	\$950.00
\$481.00	\$450.00
\$267.00	\$250.00
\$267.00 \$267.00	\$250.00
·	· ·
\$4,815.00	\$4,500.00
\$155.00	\$145.00
\$74.00	\$70.00
\$167.00	\$157.00
\$10.50	\$10.00
\$385.00	\$360.00
\$770.00 \$1,540.00	\$720.00 \$1,440.00
ψ1,010.00	Ψ1,110.00
5 , ,	
Payment per bay of \$4,725.00 for	Payment per bay of \$4,500.00 for
construction and a	construction and a
current valuation for the	current valuation for the
land content at 25m² per	land content at 25m²
bay	per bay

SCHEDULE OF FEES AND CHARGES

New fees effective from 1 July 2023. Modified fees effective from 1 August 2023

** All prices shown are inclusive of the Goods & Services Tax (where applicable) **

** The value of statutory fees are shown at the time of budget adoption, but may be subject to change during the year **

The Council's policy on Concessional Fees is that eligibility will include people

who have a Pensioner Concession Card or any Health Care Card.

14 STRATA TITLES

Processing of applications and issuing of Local Government Authority Certificates

15 RELOCATED DWELLINGS

Bond for Relocated Dwelling (Refunded on satisfactory completion of dwelling) - Cash or Bank Guarantee

16 ROAD IMPROVEMENT CONTRIBUTION

Road improvement contribution per tourist accommodation unit eg: chalet & other tourist related uses depending upon scale etc when such developments are not located with direct access to a bitumen sealed road.

17 ADVERTISING COSTS

Charge for proposals requiring advertising such as 'SA' developments, structure plans, scheme amendment requests. \$500 bond required.

Unspent money will be refunded.

Onsite advertising of Development Applications

Buildings

Swimming Pool Inspection Fees - Four Yearly

Swimming Pool Re-Inspection Fee

Issue of a Building Permit for Classes 1 & 10 Buildings - Building Regulations

Associated BCITF Levy - for Buildings Value Over \$20,000.00

Associated Building Service Levy

Issue of a Building Permit for All Other Classes - Building Regulations

Note: building licence fees - estimated costs used for determining building permit fees will be based upon the Cordell's publication for

building construction

Refundable Infrastructure Bond - Building work valued at \$20,000.00 or greater

Refundable Infrastructure Bond - Building work valued at \$250,000.00 or greater

Building approval certificate for unauthorised building work - Building Regulations

Demolition Licence/per storey

Inspection of relocated dwellings upon completion for bond refund

Building Permit Archive Search

Building Permit Renewal once expired

Budget	Budget
As per Strata Titles General Regulations - Schedule 1	As per Strata Titles General Regulations - Schedule 1
\$15,000.00	\$15,000.00
\$4,012.00	\$3,750.00
Actual Costs	Actual Costs
\$72.00	\$68.00
\$58.45	\$58.45
\$58.45	\$58.45
As Per Building Regulations 0.2%	As Per Building Regulations 0.2%
As Per Building Regulations	As Per Building Regulations
As Per Building Regulations	As Per Building Regulations
\$1,000.00	\$1,000.00
\$1,500.00 As Per Building Regulations	\$1,500.00
As Per Building Regulations As Per Building Regulations	As Per Building Regulations
\$141.00	As Per Building Regulations \$132.00
\$73.00	\$69.00
As Per Building Regulations	As Per Building Regulations

2022/23

SCHEDULE OF FEES AND CHARGES

New fees effective from 1 July 2023. Modified fees effective from 1 August 2023

** All prices shown are inclusive of the Goods & Services Tax (where applicable) **

** The value of statutory fees are shown at the time of budget adoption, but may be subject to change during the year **

The Council's policy on Concessional Fees is that eligibility will include people

who have a Pensioner Concession Card or any Health Care Card.

	Budget	Budget
Cemeteries	J	J
Funeral Director's Licence Fee - Annual Funeral Director's Licence Fee - Single Interment Monumental Mason's Licence Fee - Annual	\$539.00 \$200.00 \$89.00	\$504.00 \$187.00 \$84.00
Single Funeral Permit (Not Funeral Directors)	\$535.00	\$500.00
Additional preparation and / or for mechanical hoist	Actual Costs to be	Actual Costs to be
Permit to erect a headstone and/or monument/kerbing	Charged \$71.00	Charged \$67.00
(a) Application (or renewal) for a Grant of Right of Burial - 25 Years - Includes Natural Earth Burials		
- Land 2.44m x 1.2m (per plot) GST exempt	\$1,155.00	\$1,080.00
- Grant of Memorial for Ashes (Niche Wall or Garden Niche) GST exempt	\$326.00	\$305.00
- Grant of Memorial for Ashes (One plaque under a Memorial Tree) GST exempt	\$385.00	\$360.00
- Reservation Fee for Grant of Right of Burial (Additional to Grant of Right of Burial - if pre-dig required: ie Section E, Mount Barker West) GST exempt	\$363.00	\$340.00
- Memorial Tree (Right to use an existing tree as a family plot for ashes / or plaques) GST exempt	\$1,819.00	\$1,700.00
(b) Application for a Burial for:		
- standard grave	\$1,590.00	\$1,486.00
- a grave where a hand dig is required	Price on application	
- a grave for any child under seven	\$691.00	\$646.00
- a grave for a child < 1 year old	Free	Free
- extra charge for each interment starting after 3.00pm or a Saturday, Sunday or Public Holiday	Price on application	\$1,297.00
Note - Standard grave depth is 2.1m.		
- Double internments at the same time incur single internment charges		
(c) Application for Transfer of Right of Burial or Right of Memorial (Niche)	\$71.00	\$67.00

2022/23

SCHEDULE OF FEES AND CHARGES

New fees effective from 1 July 2023. Modified fees effective from 1 August 2023

** All prices shown are inclusive of the Goods & Services Tax (where applicable) **

** The value of statutory fees are shown at the time of budget adoption, but may be subject to change during the year **

The Council's policy on Concessional Fees is that eligibility will include people

who have a Pensioner Concession Card or any Health Care Card.

- (d) Reopening Graves
- Reopening for 2nd Internment
- Exhumation
- (e) Reburial After Exhumation
- (f) Interment of Ashes in a Grave or Niche (Includes plaque installation; plus actual costs for bronze plaque)
- Monday to Friday
- Saturday, Sunday & Public Holidays
- Vases for niche wall

Purchase of garden 'Bedrock' (for ashes) - excludes grant of right of memorial, internment of ashes and actual costs for bronze plaque Purchase of small plastic ashes box Decanting of ashes into small ashes box

(g) Miscellaneous Charges - Mount Barker (West) Cemetery (No ashes internment)
Installation of Kerb Plaque - Garden of Remembrance (plus cost of plaque + \$50 admin charge)
Installation of Additional Plaques - Memorial Seats (plus cost of plaque + \$50 admin charge)
Memorial Rock - Standard - Up to 700mm High

Memorial Seat

2022/23 Budget	2023/24 Budget
\$1,486.00 Actual Costs to be Charged	\$1,590.00 Actual Costs to be Charged
\$1,486.00	\$1,590.00
\$536.00 \$1,071.00 Actual costs to be charged	\$573.00 \$1,145.00 Actual Costs to be Charged \$330.00 \$10.00
\$215.00 \$215.00 Price on application (Actual costs) Price on application (Actual costs)	\$230.00 \$230.00 Price on application (Actual costs) Price on application (Actual costs)

SCHEDULE OF FEES AND CHARGES

New fees effective from 1 July 2023. Modified fees effective from 1 August 2023

** All prices shown are inclusive of the Goods & Services Tax (where applicable) **

** The value of statutory fees are shown at the time of budget adoption, but may be subject to change during the year **

The Council's policy on Concessional Fees is that eligibility will include people

who have a Pensioner Concession Card or any Health Care Card.

PROGRAM 11 - Recreation & Culture

All facilities

Bond for Chairs, Trestles & Tables Lost Keys / Swipe Cards

Provision of additional bins for events (for five bins or part thereof)
Schools & P & C Associations - Each Group Is Entitled to Receive Four Free (Donated) Hires of a Hall Per Annum

Other Halls

Kendenup and Narrikup Halls Bond - Functions Without Alcohol Bond - Functions with Alcohol Half Day - less than Four Hours Full Day - More than Four Hours Any booking

Frost Pavilion

Bond - Functions Without Alcohol Bond - Functions with Alcohol Half Day - less than Four Hours Full Day - More than Four Hours

Taylor-Dennis Pavilion

Bond - Functions Without Alcohol Bond - Functions with Alcohol Half Day - less than Four Hours Full Day - More than Four Hours Chair Set Up Fee

2022/23	2023/24
Budget	Budget
\$100.00	\$100.00
Actual costs to be	Actual costs to be
charged	charged
\$59.00	\$63.00
\$200.00	\$200.00
\$400.00	\$400.00
\$17.00	\$18.00
\$32.00	\$34.00
\$17.00	\$18.00
\$300.00	\$300.00
\$500.00	\$500.00
\$120.00	\$128.00
\$200.00	\$214.00
N/A	N/A
N/A	N/A
\$0.00	\$0.00
\$0.00	\$0.00
Per Staff Charge-ou	Per Staff Charge-out
Fee	Fee

Water Charge (Frost Park dam or Lot 81 dam) - Per Kilolitre

SCHEDULE OF FEES AND CHARGES

New fees effective from 1 July 2023. Modified fees effective from 1 August 2023

** All prices shown are inclusive of the Goods & Services Tax (where applicable) **

** The value of statutory fees are shown at the time of budget adoption, but may be subject to change during the year **

The Council's policy on Concessional Fees is that eligibility will include people

who have a Pensioner Concession Card or any Health Care Card.

	2023/24 Budget	2022/23 Budget
Skinner Pavilion	buaget	buugei
Half Day - less than Four Hours	\$34.00	\$32.00
Full Day - More than Four Hours	\$71.00	\$67.00
Tall Bay Mole than Feat Heale	Ψ71.00	φ01.00
Frost Park Sheep Pavilion		
Bond - Functions Without Alcohol	N/A	N/A
Bond - Functions with Alcohol	N/A	N/A
Usage	Free	Free
Bond On Sheep Pens	\$300.00	\$300.00
Livestock sales - Sheep Pavilion (eg: cattle, sheep or goats) - (Includes 10% Agricultural Society Pen Hire)	\$389.00	\$364.00
Pen Hire for Livestock Sales above - \$ 38.9 inc GST income to be paid to Agricultural Society		
Private Sales Cleaning Fee - If required	Actual costs to be	Actual costs to be
	charged	charged
Showers & Toilets Only	\$50.00	\$47.00
Frost Park		
Bond for Hire of Oval and/or Shared Equine Facility	\$400.00	\$400.00
Agricultural Field Days (Commercial) - per day	\$715.00	\$669.00
Shared Equine Facility (Oval Only) - Per Day (Excluding Frost Park User Group members)	\$0.00	\$0.00
Shared Equine Facility - Per Annum - HorsePower Plantagenet, Stock Horse Society and Mt Barker Campdraft - Each)	\$0.00	\$0.00
Note: Campdraft Arena may only be hired with express approval of Stock Horse Society and Mt Barker Campdraft Club, who own the		
infrastructure		
Mount Barker Turf Club - Per Meeting (Frost Park Facility as well as nearby archery ground for parking) Bond for Frost Pavilion required.	\$642.00	\$600.00
Note: Per meeting hire for Turf Club includes day before and day after race day; Grapes & Gallops includes two days before and two days		
after		
Hire of Oval	\$0.00	\$0.00
Training (With Lights) - Per Hour	\$19.00	\$18.00
Bond per person capped at \$1,000.00 for multiple simultaneous hires		******
Circus - Fee	\$663.00	\$620.00
Circus - Bond	\$1,500.00	\$1,500.00
	, , , , , , , , , , , , , , , , , , , ,	, , , , , , , , , , , , , , , , , , , ,

\$0.69

\$1.00

SCHEDULE OF FEES AND CHARGES

New fees effective from 1 July 2023. Modified fees effective from 1 August 2023

** All prices shown are inclusive of the Goods & Services Tax (where applicable) **

** The value of statutory fees are shown at the time of budget adoption, but may be subject to change during the year **

The Council's policy on Concessional Fees is that eligibility will include people

who have a Pensioner Concession Card or any Health Care Card.

	2023/24 Budget	2022/23 Budget
Sounness Park	Duaget	Dauget
Grounds		
Bond - Ovals or Grounds - Functions Without Alcohol (Non-Foundation Clubs)	\$400.00	\$400.00
Bond - Ovals or Grounds - Functions With Alcohol (Non-Foundation Clubs)	\$800.00	\$800.00
Bond - Hockey Ground - With or without alcohol (Non-Foundation Clubs)	\$1,000.00	\$1,000.00
Bond per user group or person capped at \$1,000.00 for multiple simultaneous hires		
Lights - Competition (Per Hour)	\$24.00	\$23.00
Lights - Training (Per Hour)	\$18.00	\$17.00
Lights Key Charge (Per Disc)	\$57.00	\$54.00
Circus - Fee (Not permitted)	N/A	N/A
Circus - Bond (N/A)	N/A	N/A
Note - There is no charge for training, competition or events on any oval or the hockey ground.		
Change Rooms		
Bond	\$1,000.00	\$1,000.00
Note: For Foundation Club usage, the total bond is required, payable by any club or combination of clubs. Bond per team capped at		
\$1,000.00 for multiple facilities/events		
Key Charge (Per Key)	Actual Costs	Actual Costs
Electronic Fob Charge (Per Fob)	\$30.00	\$30.00
Hire of changeroom 1 (includes strapping room 1)	\$30.00	\$30.00
Hire of changeroom 2 (includes strapping room 2)	\$30.00	\$30.00
Hire of changeroom 3	\$30.00	\$30.00
Hire of changeroom 4	\$30.00	\$30.00
(The charge for hire of Changerooms and Umpire Rooms is \$ per day or part thereof. Applies to training, competition and events)		
(The Umpire Rooms and Timekeeper's Box are free with any hire of changerooms - Maximum one Umpire Room per booking)	·	
(Changerooms need to be booked in advance and 50% of the fee above will be payable unless bookings are cancelled more than 48 hours in advance, due to inpect	ion regime prior to useage	
Narrikup Oval		
Bond - Functions Without Alcohol	\$400.00	\$400.00
Bond - Functions With Alcohol	\$800.00	\$800.00
Cricket Association - Per Season - Per Oval (Oval Only)	N/A	Ψ000.00 N/A
Hire of Oval	N/A	N/A
· ···· - · · · · · · · · · · · · · · ·		147.1

SCHEDULE OF FEES AND CHARGES

New fees effective from 1 July 2023. Modified fees effective from 1 August 2023

** All prices shown are inclusive of the Goods & Services Tax (where applicable) **

** The value of statutory fees are shown at the time of budget adoption, but may be subject to change during the year **

The Council's policy on Concessional Fees is that eligibility will include people

who have a Pensioner Concession Card or any Health Care Card.

Mount Barker Swimming Pool

Where items are stated as being "Free" this only applies to recreational use. Organised sport and events attract normal fees.

ie. Swimming lessons, swim club, carnivals attract entry fees payment.

Facility Bond - Functions Without Alcohol

Functions with Alcohol not permitted in pool area

Pool Function Room (Functions with alcohol not permitted)

- Bond Swimming Club (Seasonal)
- Bond Other events / users
- Seasonal priority use Swimming Club only (Annual fee as agreed in a Licence)
- Hourly rate
- Function rate (>3 hours)
- Day rate

Normal Entry

Under Five Years (Must be accompanied by a swimming, paying, responsible guardian over the age of 18 years)

Five - 16 Years - Leisure swim

All Adults

Spectators (Day or Part)

Concession

Season Tickets

Under Five Years (Must be accompanied by a swimming, paying Adult)

Five - 16 Years

Adult Season Tickets

Adult Season Tickets - Concession

Family Season Tickets - Two Adults & Two Children

- Additional family members

Swimming Classes

School Swimming Classes - Other than Holders of Season Tickets Vacation Swimming Classes - Other than Holders of Season Tickets

Vacation Owinining Olasses - Other triain Holders of Oce

After Hours Group Bookings - Per Hour

Swimming Carnival Set Up Fee - Per Event

Aquatic Programs - at Cost Plus Staff Time

2023/24	2022/23
Budget	Budget
N/A	N/A
\$500.00 \$200.00 \$480.00 \$25.00 \$75.00 \$150.00	\$500.00 \$500.00 \$25.00
Free	Free
\$4.00	Free
\$6.00	\$5.50
Free	Free
\$4.00	\$3.50
Free	Free
\$53.00	\$50.00
\$150.00	\$140.00
\$100.00	\$90.00
\$320.00	\$320.00
\$35.00	\$35.00
\$3.00	\$2.50
\$3.00	\$2.50
\$100.00	\$94.00
At cost	At cost
At cost	At cost

Personal Training - Group sessions (max 15 pax) per hour

SCHEDULE OF FEES AND CHARGES

New fees effective from 1 July 2023. Modified fees effective from 1 August 2023

** All prices shown are inclusive of the Goods & Services Tax (where applicable) **

** The value of statutory fees are shown at the time of budget adoption, but may be subject to change during the year **

The Council's policy on Concessional Fees is that eligibility will include people

who have a Pensioner Concession Card or any Health Care Card.

	2023/24 Budget	2022/23 Budget
Mount Barker Rec.Centre	_	_
Bond - Functions Without Alcohol	\$300.00	\$300.00
Bond - Functions with Alcohol	\$500.00	\$500.00
Entry to the Recreation Centre Hall		
Under 5 Years	Free	Free
Students under 16 or full time student with a student card	\$4.80	\$4.50
Adults	\$7.50	\$7.00
Concession	\$4.80	\$4.50
Spectator (Non-Function)	Free	Free
Adults - 10 Pass Card	\$64.00	\$60.00
Concession - 10 Pass Card	\$42.00	\$40.00
Carers of special needs participants (subject to looking after the participant at all times)	Free	Free
Entry to the Gymnasium and Group Fitness Classes		
Adults	\$13.00	\$12.00
Students under 16 or full time student with a student card, noting children under 16 years should not be using gym without external professional supervision	\$6.50	\$6.00
Concession	\$6.50	\$6.00
Adults - 10 Pass Card	\$115.00	\$108.00
Concession - 10 Pass Card	\$58.00	\$55.00
Gym and Group Fitness Supporting Activities		
Gym Appraisal - Includes entry (not applicable for 12 month memberships)	\$42.00	\$40.00
Personal Training - Member - 1st session (1 hour) - Includes entry	\$53.00	\$50.00
Personal Training - Member - Other sessions (30 minutes)	\$37.00	\$35.00
Personal Training - Non Member - 1st session (1 hour)	\$74.00	\$70.00
Personal Training - Non Member - Other sessions (30 minutes)	\$53.00	\$50.00
Personal Training - Member - One Hour 5 Pack	\$247.00	New
Personal Training - Member - Half Hour 5 Pack	\$175.00	New
Personal Training - Member - One Hour 10 Pack	\$468.00	New
Personal Training - Non Member - One Hour 10 Pack (includes entry)	\$657.00	New
Personal Training - Member - Half Hour 10 Pack	\$333.00	New
Personal Training - Non Member - Half Hour 10 Pack (includes entry)	\$468.00	New

\$90.00

SCHEDULE OF FEES AND CHARGES

New fees effective from 1 July 2023. Modified fees effective from 1 August 2023

** All prices shown are inclusive of the Goods & Services Tax (where applicable) **

** The value of statutory fees are shown at the time of budget adoption, but may be subject to change during the year **

The Council's policy on Concessional Fees is that eligibility will include people

who have a Pensioner Concession Card or any Health Care Card.

	2023/24	2022/23
	Budget	Budget
Specialised Recreation Programs (on Courts) - per entry	\$7.50	POA
Specialised Recreation Programs (on Courts) - per term	\$60.00	
Specialised Recreation Programs (in Gymnasium or Group Fitness Room) - per entry	\$12.50	
Specialised Recreation Programs (in Gymnasium or Group Fitness Room) - per term	\$120.00	
Creche - Up to one hour - Per child	\$4.85	\$4.50
Creche - One hour to two hours - per child	\$7.50	\$7.00
Creche - Late child pickup fee - per half hour	\$10.75	\$10.00
Disposable Towels	At Cost	At Cost
·		
Squash 2		
Squash Court Hire - Per Hour (Includes entry fee)	\$13.00	\$12.00
All Racket Hire - Free with Membership	\$4.25	\$4.00
Full Centre Memberships *		
SINGLE ADULT		
- Twelve Months	\$567.00	\$530.00
TWO ADULTS IN ONE HOUSEHOLD (Old family membership)	ψ307.00	Ψ330.00
- Twelve Months	\$1,070.00	\$1,000.00
- Extra adult or child under 16 will be charged at concession rate	\$1,070.00	\$1,000.00
CONCESSION		
- Twelve Months	\$406.00	\$380.00
Gym Swipe Card (New)	Ψ+00.00 Free	Free
Gym Swipe Card (Replacement)	\$27.50	\$20.00
REHABILITATION (Medical professionals/workers' compensation etc)	\$27.50	\$20.00
	#240.00	#200.00
- Three months	\$310.00 \$27.50	\$290.00
- Gym Swipe Card (New)		
- Gym Swipe Card (Replacement)	\$27.50	
Full Centre Memberships - Paid by Direct Debit *		
SINGLE ADULT		
- Twelve Months - (Fee payable per fortnightly - 26 payments)	\$24.00	\$22.50
CONCESSION	φ24.00	φ22.50
- Twelve Months - (Fee payable per fortnightly - 26 payments)	\$16.00	\$15.00
Gym Swipe Card (New)	Free	Free
Gym Swipe Card (Replacement)	\$27.50	\$20.00
Fee for Early Exit from Direct Debit Contract	2 fortnights payable	2 fortnights payable
i ee ioi Lany Lak nom bileet besit contract	2 lortingrits payable	2 Tortingrits payable

^{* -} Full Centre membership includes access to: gymnasium, courts (and activities), group fitness classes and squash courts. Excludes creche services.

2022/23

SCHEDULE OF FEES AND CHARGES

New fees effective from 1 July 2023. Modified fees effective from 1 August 2023

** All prices shown are inclusive of the Goods & Services Tax (where applicable) **

** The value of statutory fees are shown at the time of budget adoption, but may be subject to change during the year **

The Council's policy on Concessional Fees is that eligibility will include people

who have a Pensioner Concession Card or any Health Care Card.

Gym Memberships

SINGLE ADULT

- Three Months Standard
- Three Months Concession
- One Month Standard
- Gym swipe card (new)
- Gym swipe card (replacement)

Facility Hire Fees - During Advertised Opening Hours

Creche Room Hire - Per Hour (No fee for community sporting club meetings held during business hours)

Group Fit Room hire per hour (Entry fee included)

Hire of One Multi-Sport Court - Per Hour (includes entry)

Hire of Half Multi-Sport Court - Per Hour (includes entry)

Two Courts - Per Hour (includes entry)

Fee Cap

Facility Hire Fees - Outside Advertised Opening Hours (Commercial)

Access After Hours (If Required)

Supervision Fee Per Hour (If Required)

- All other normal court hire fees apply

Facility Hire Fees - Outside Advertised Opening Hours (Sporting Clubs and Not-for-profit community organisations)

Access After Hours (If Required)

Supervision Fee Per Hour (If Required)

Hire of Multi-Sport Court - Per Hour (includes entry) - per court

Fee Cap

Centre Advertising Signage

Display of Sign - Per Sign - Per Annum (Advertiser is responsible for sign and installation cost)

2023/24 Budget	2022/23 Budget
\$242.00 \$182.00 \$142.50 \$27.50	\$226.50 \$170.50
\$19.00 \$19.00 \$37.00 \$21.00 \$72.00 \$700.00	\$18.00 \$35.00 \$20.00
Actual costs charged \$65.00	\$61.00 \$61.00
Actual costs charged \$40.00 \$15.00 \$	\$61.00 \$61.00 \$35.00
\$107.00	\$100.00

SCHEDULE OF FEES AND CHARGES

New fees effective from 1 July 2023. Modified fees effective from 1 August 2023

** All prices shown are inclusive of the Goods & Services Tax (where applicable) ** ** The value of statutory fees are shown at the time of budget adoption, but may be subject to change during the year ** The Council's policy on Concessional Fees is that eligibility will include people who have a Pensioner Concession Card or any Health Care Card.

Mount Barker Public Library

Temporary Membership - Bond - Non Residents

Replacement of Lost Cards

Fines Other - Per Item per week

Items Lost and / or Damaged by Reader (Considered lost if 8 weeks overdue) (Added to cost of lost item when billed)

Account Fee

Photocopying A4 B&W - Per Copy

Photocopying A4 Colour - Per Copy

Photocopying A3 B&W - Per Copy

Photocopying A3 Colour - Per Copy

Laminating A4 - Per Sheet

Shire Computer Usage - Per Hour

Shire Computer Usage - 15 to 30 minutes

Shire Computer Usage - Up to 15 minutes

Frequent user - 5 sessions between 5 - 60 mins. Full fee to be pre-paid (Concession Card Holders only)

Scanning - Up to 10 pages (Per scan recipient)

Specialist Workshops / Programs

Sale of locally produced book

2023/24 Budget	2022/23 Budget
\$53.00 \$3.00 N/A	\$50.00 \$3.00 N/A
As indicated on stock	As indicated on stock item
\$12.00	\$12.00
\$0.20	\$0.20
\$0.40	\$0.40
\$0.30	\$0.30
\$0.60	\$0.60
\$2.30	\$2.30
\$5.00	\$5.00
\$3.00	\$3.00
\$2.00	\$2.00
\$5.20	\$5.20
\$1.00	\$1.00
At Cost	At Cost
At Cost	

SCHEDULE OF FEES AND CHARGES

New fees effective from 1 July 2023. Modified fees effective from 1 August 2023

** All prices shown are inclusive of the Goods & Services Tax (where applicable) **

** The value of statutory fees are shown at the time of budget adoption, but may be subject to change during the year **

The Council's policy on Concessional Fees is that eligibility will include people

who have a Pensioner Concession Card or any Health Care Card.

PROGRAM 13 - Economic Services

Rural Services

Waybill Books Standpipe Cards

Standpipe Water - Per Kilolitre

Non Potable Water Charge - Per Kilolitre

Mount Barker Regional Saleyards

Cattle Weighing & Penning - Per Head

Cattle Penning Only - Per Head

Cattle Weighing Only - Per Head

Private Weighs - Per Head

Shipping Weighs - Per Head

Private/Shipping/Weighing only (per head – under 20 Cattle)

Stud Bull Sale - Per Head

Feed - Per Bale (Small)

Feed - Per Bale (Large)

Removal - Per Head - minimum charge (plus excess costs above minimum and disposal fee

Agents Levy - Per Head

Wash Down Fee - Per Minute - Minimum Charge \$5.50

Manure Sales - Per Bobcat Bucket

Bulk Manure Sales - Per Bobcat Bucket

NLIS tagging services (per head / without permit – no evidence of previous tag)

NLIS tagging services (per head / without permit - evidence of previous tag)

NLIS tagging services (per head / non-readable tag)

NLIS tagging services (per head / with permit)

NLIS tagging services - Bulls (per head)

Transit Cattle - Per Head - Per Day (>2 animals)

Transit Cattle - Per Head - Per Day (<=2 animals)

Crush Fee - Per Head

Agistment Fee (per head/per week)

Avdata Key / shower key

After hours feeding, watering cattle or other services / call outs

Work undertakne on behalf of agents

2023/24 Budget	2022/23 Budget
g	
\$22.00	\$21.00
\$22.00	\$21.00
\$11.00	\$10.25
\$4.50	\$4.25
\$12.10	\$11.44
\$12.10	\$11.44
\$5.17	\$4.95
\$5.17	\$4.95
\$5.17	\$4.95
\$7.15 \$15.73	\$6.82 \$14.96
At Cost Plus \$5.50	At Cost Plus \$5.50
At Cost Plus \$20.00	At Cost Plus \$20.00
\$200.64	\$191.07
\$1.10	\$1.10
\$0.78	\$0.70
\$19.00	\$18.00
\$14.70	\$14.00
\$47.19	\$44.88
\$23.65	\$22.48
\$23.65	\$22.48
\$23.65	\$22.48
\$69.19 \$5.17	\$65.89
\$6.93	\$4.95 \$6.60
\$3.30	\$3.19
\$0.50	\$0.47
\$30.00	\$30.00
Per Staff Charge-out	Per Staff Charge-out
Fee (Page 96)	Fee
\$40.00	N/A

SCHEDULE OF FEES AND CHARGES

New fees effective from 1 July 2023. Modified fees effective from 1 August 2023

** All prices shown are inclusive of the Goods & Services Tax (where applicable) **

** The value of statutory fees are shown at the time of budget adoption, but may be subject to change during the year **

The Council's policy on Concessional Fees is that eligibility will include people

who have a Pensioner Concession Card or any Health Care Card.

Transport Licensing

Special Series Local Authority Number Plates (eg: 10 PL)

PROGRAM 14 - Other Property & Services

Works and Services

Permanent Road Closure Application Temporary Road Closure Application

Road Renaming Application

Service & Tourism Directional Signs:

- Application Fee & Sign
- Replacement of old, damaged or stolen sign

Erection of Lowood Road Banners

Tourist Board Advertising Signs (Production and Insertion on Board)

Driveway entrances (Crossovers)

Shire of Plantagenet Contribution (The Shire does not install driveway crossovers, but will provide a contribution to the landowner for the first crossover to a property, once a driveway crossover has been constructed to Council standards. Contribution values are based on a 50% share of the minimum standard, per Local Government [Uniform Local Provisions] Regulations 1996 Regulation 15[1]).

- Constructed without stormwater pipes (typically a 6.25m verge width)
- Constructed with stormwater pipes (typically a 6.25m verge with a 375mm diameter pipe, sealed)
- Constructed with stormwater pipes (typically a 6.25m verge with a 375mm diameter pipe, Unsealed)

2022/23	2023/24
Budget	Budget
\$41.00	\$43.00
\$693.00 Actual CostsTo Be Charged \$300.00 Plus Actual Costs Charged by Geographic Names Committee \$420.00 \$168.00 Actual CostsTo Be Charged	\$741.00 Actual CostsTo Be Charged \$300.00 Plus Actual Costs Charged by Geographic Names \$449.00 \$179.00 Actual CostsTo Be Charged \$80.00
\$260.00	\$278.00
\$750.00	\$802.00
\$365.00	\$390.00

SCHEDULE OF FEES AND CHARGES

New fees effective from 1 July 2023. Modified fees effective from 1 August 2023

** All prices shown are inclusive of the Goods & Services Tax (where applicable) **

** The value of statutory fees are shown at the time of budget adoption, but may be subject to change during the year **

The Council's policy on Concessional Fees is that eligibility will include people

who have a Pensioner Concession Card or any Health Care Card.

Plant Hire - Hourly Rate Inclusive of Operator - Wet Hire (Subject to provisions of Private Works Policy)

Excavator

Grader

Loader

Backhoe

Skid-steer Loader

Low Loader

8 Tonne Truck

Tandem Truck

Tandem Truck & Pig Trailer

Tractor & Broom/Slasher/Cutter

4 Tonne Truck

Vibrating Roller

Multi Wheel Roller

Semi Trailer

Kanga Mini Skid-Steer Loader

Additional Labour Hours - Standard (As per staff charge-out fee)

The above charges will be modified in accordance with adjustments for applicable penalty labour rates (ie: weekend work)

NOTE: Plant Availability Is Subject to the Council's Road Program

2023/24	2022/23
Budget	Budget
\$211.00	\$198.00
\$211.00	\$198.00
\$177.00	\$166.00
\$124.00	\$116.00
\$105.00	\$99.00
\$172.00	\$161.00
\$116.00	\$109.00
\$146.00	\$137.00
\$175.00	\$206.00
\$134.00	\$126.00
\$98.00	\$92.00
\$164.00	\$154.00
\$164.00	\$154.00
\$177.00	\$166.00
\$82.00	\$77.00
\$85.00	\$68.00